Understanding Why Root Economic Entity Cannot be Detected

Ву

Charles Hoffman, CPA (charleshoffman@olywa.net)

March 15, 2014

This document is a collection of information about why the root economic entity or "entity of focus" or "default legal entity" was not discoverable within SEC XBRL financial flings.

* * *

More importantly, this document summarizes a thought process for understanding the dynamics of what makes SEC XBRL financial filings usable by automated processes and what makes them unusable.

The goal is system equilibrium, for the system to be in balance. There are three things which impact the system:

- 1. The SEC XBRL financial filing.
- 2. The business rules.
- 3. The software algorithm which reads the SEC XBRL financial filing.

There is some process and there is some set of process rules which work together as a system to offer automated reuse of financial information reported by SEC XBRL financial filings. Adjusting the rules of this process, adjusting SEC XBRL financial filings, or by adjusting software algorithms would yield 100.0% passing scores for each processing step category and arguably a system which provides safe, reliable, predictable, automated reuse of reported financial information.

* * *

Financial reports provide information related to an economic entity or accounting entity. Additional financial information may be provided, but the economic entity or accounting entity which is reporting the information should be identifiable.

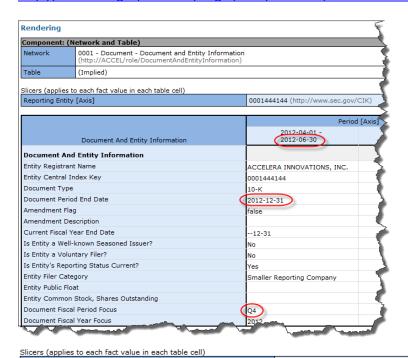
The following is a summary of reasons why the root economic entity or entity of focus or default legal entity could not be unambiguously identified:

#	Reason	Count	Correction
1	Successor member not root member (dimension-default); used Scenario [Axis]	#7, #8, #9, #11, #20, #25, #30, #35, #40, #41, #43, #48, #51, #52 (total 14)	Unknown
2	Successor member not root member (dimension-default); used Legal Entity [Axis]	#37 (total 1)	Scenario [Axis] should likely be used to be consistent with others.
3	Error relates to current balance sheet date not being discovered rather than root entity (date inconsistency)	#1, #6, #12, #14, #16, #19, #27, #28, #34, #36, #44, #46, #47, #49 (total 14)	Software algorithm should be corrected to identify this inconsistency; Filer needs to correct inconsistency in submission.
4	Not really an error, zeros reported for all balance sheet fundamental accounting concepts or missing line items	#2, #3, #5, #10, #13, #15, #21, #24, #26, #29, #39 (total 11)	Software algorithm should be corrected
5	Inappropriate extension concepts	#4 (total 1)	Filer should use proper US GAAP XBRL Taxonomy concepts.
6	Parent holding company	#17, #18, #22, #23 (total 4)	Unknown
7	Inappropriate concept, Statement of Net Assets	#31, #32, #33 (total 3)	Filer should use appropriate concept
8	Used "Audited member" on Scenario Axis	#38 (total 1)	Unknown
9	Use of "Restatement Adjustment [Member]" on Scenario Axis	#42 (total 1)	Unknown
10	Created Member of Legal Entity [Axis] to express entity, did not use dei:EntityDomain	#45, #50 (total 2)	Filer likely should have used dei:EntityDomain to articulate economic entity

The details are provided below:

#1: ACCELERA INNOVATIONS, INC.

http://www.sec.gov/Archives/edgar/data/1444144/000107997413000184/accel-20121231.xml



Reporting Entity [Axis]	C	0001444144 (http:	//www.sec.gov/C	IK)
	Period [Axis]			
Statement of Financial Position [Abstract]	2012-12-31	2011-12-31	2010-12-31	2009
Statement of Financial Position [Abstract]				
ASSETS				
Cash	xsi:nil	5,874	xsi:nil	
Total Current Assets	0	5,874		
TOTAL ASSETS	0	5,874		
LIABILITIES AND STOCKHOLDER'S DEFICIT				
Current Liabilities				
Accounts payable	xsi:nil	xsi:nil		
Total Current Liabilities	xsi:nil	xsi:nil		
TOTAL LIABILITIES	xsi:nil	xsi:nil		
STOCKHOLDER'S DEFICIT:				
Preferred stock; \$0.0001 par value; 10,000,000 shares authorized; 0 shares issued and outstanding	xsi:nil	xsi:nil		
Common stock: \$0.0001 par value; 100,000,000 authorized. 21,311,812 and 20,539,975 shares issued and outstanding	2,131	2,054		
Additional paid-in capital	5,287,534	179,901		
Accumulated deficit during the development stage	(5,289,665)	(176,081)		
Total Stockholders' Equity	0	5,874	(13,639)	
TOTAL LIABILITIES AND STOCKHOLDERS' EQUITY	0	5,874		

Inability to discover root entity is really inability to discover current balance sheet date unambiguously. Also contributing to false error is zero balances for all key balance sheet items.

In addition, the filer used Q4 rather than FY for the Document Fiscal Period Focus. (Has nothing to do with discovering root entity; but this is incorrect.)

#2: Accelerated Acquisition XVII, Inc.

http://www.sec.gov/Archives/edgar/data/1534629/000107997413000817/aaxvii-20130930.xml

Component: (Network and Table)	
Network	00000002 - Statement - Balance Sheets (http://aaxvii/role/BalanceSheets)
Table	(Implied)

Slicers (applies to each fact value in each table cell)

Reporting Entity [Axis]	0001534629 (http://www.sec.gov/CIK)
-------------------------	-------------------------------------

	Period	[Axis]
Statement of Financial Position [Abstract]	2013-09-30	2012-09-30
Statement of Financial Position [Abstract]		
ASSETS		
CURRENT ASSETS:		
Cash	xsi:nil	56
TOTAL ASSETS	0	56
LIABILITIES AND STOCKHOLDER'S EQUITY		
STOCKHOLDER'S EQUITY:		
Preferred stock, \$0.0001 par value; 10,000,000 shares authorized; none issued or outstanding	xsi:nil	xsi:nil
Common stock, \$0.0001 par value; 100,000,000 shares authorized; 5,000,000 shares issued and outstanding at September 30, 2013 and September 30, 2012	500	500
Additional paid-in capital	8,865	2,325
Accumulated Deficit	(9,365)	(2,769)
TOTAL SHAREHOLDERS' EQUITY	0	56

Not an error. Caused by current assets not being reported, total assets of zero, total equity of zero, and liabilities and equity not being reported. It just appears that no balance sheet information was detected.

#3: AERVISION HOLDINGS, INC.

http://www.sec.gov/Archives/edgar/data/1542625/000107997413000361/aaxxii-20130331.xml

Component: (N	Component: (Network and Table)		
Network	0002 - Statement - Balance Sheet (http://aaxxii/role/BalanceSheet)		
Table	(Implied)		

Slicers (applies to each fact value in each table cell)

Reporting Entity [Axis]	0001542625 (http://www.sec.gov/CIK)
-------------------------	-------------------------------------

xsi:nil	200 200	2012-02-05
xsi:nil	200	2012-02-05
xsi:nil	200	
500	500	2,000
5,100	1,500	
(5,600)	(1,800)	
xsi:nil	200	
xsi:nil	200	
	5,100 (5,600) xsi:nil	5,100 1,500 (5,600) (1,800) xsi:nil 200

Not an error, all fundamental accounting concepts on balance sheet are zero.

NOTE that the line item "Total assets" is the concept "us-gaap:AssetsCurrent" rather than "us-gaap:Assets".

#4: ALLIED DEFENSE GROUP INC

http://www.sec.gov/Archives/edgar/data/3952/000119312513133946/adgi-20121231.xml

Component: (Network and Table)	
	0110 - Statement - Consolidated Statements of Net Assets (Liquidation Basis) (http://allieddefensegroup.com/role/BalanceSheets)
Table	(Implied)

Slicers (applies to each fact value in each table cell)

	Period [Axis]	
Consolidated Statements of Net Assets (Liquidation Basis) [Abstract]	2012-12-31	2011-12-31
Consolidated Statements of Net Assets (Liquidation Basis) [Abstract]		
ASSETS		
Cash and cash equivalents	1,079,000	3,617,000
Short-term investments adgi:AssetsOnLiquidationBasis	28,604,000	27,895,000
Prepaid expenses		219,000
Accrued interest receivable	330,000	428,000
Funds held in escrow	15,013,000	15,010,000
TOTAL ASSETS	45,026,000	47,169,000
LIABILITIES		
Estimated net costs to be incurred during liquidation	1,577,000	2,688,000
Accounts payable	95,000	57,000
Other liabilities	98,000	91,000
TOTAL LIABILITIES	1,770,000	2,836,000
adgi:NetAssetsInLiquidation NET ASSETS IN LIQUIDATION	43,256,000	44,333,000
NUMBER OF SHARES OUTSTANDING	8,235,195	8,235,195
NET ASSETS IN LIQUIDATION PER SHARE	5.25	5.38

#5: APEX 7, Inc.

http://www.sec.gov/Archives/edgar/data/1566039/000126246313000118/apex-20121231.xml

Component: (Network and Table)	
Network	0002 - Statement - Balance Sheets (http://apex7.com/role/BalanceSheets)
Table	(Implied)

Slicers (applies to each fact value in each table cell)

Reporting Entity [Axis]	0001566039 (http://www.sec.gov/CIK)
-------------------------	-------------------------------------

	Period [Axis]
Statement of Financial Position [Abstract]	2012-12-31
	2012 12 01
Statement of Financial Position [Abstract]	
ASSETS	
Current Assets	
Cash	xsi:nil
Total Assets	xsi:nil
LIABILITIES & STOCKHOLDERS' EQUITY (DEFICIT)	
Current Liabilities	
Due to related party	xsi:nil
Total Current Liabilities	xsi:nil
TOTAL LIABILITIES	xsi:nil
Shareholders' Equity	
Preferred stock, (\$.0001 par value, 5,000,000 shares authorized; none issued and outstanding.)	xsi:nil
Common stock (\$.0001 par value, 100,000,000 shares authorized; 10,000,000 shares issued and outstanding as of December 31, 2012)	1,000
Deficit during Development Stage	(1,000)
Total Stockholders' Equity (Deficit)	
TOTAL LIABILITIES & STOCKHOLDERS' EQUITY (DEFICIT)	xsi:nil

Not an error, all fundamental accounting concepts on balance sheet are zero.

#6: AZZURRA HOLDING CORP

 $\underline{\text{http://www.sec.gov/Archives/edgar/data/935493/000141588913000512/azzurra-20121231.xml}}$

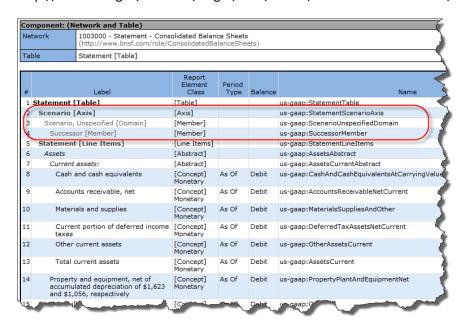
	Period
Document And Entity Information	2012-01-01 - 2012-12-31
Document And Entity Information	
Entity Registrant Name	Azzurra Holding Corp
Entity Central Index Key	0000935493
Document Type	10-K
Document Period End Date	2013-12-31
Amendment Flag	false
Current Fiscal Year End Date	12-31
Is Entity a Well-known Seasoned Issuer?	No
Is Entity a Voluntary Filer?	No
Is Entity's Reporting Status Current?	Yes
Entity Filer Category	Smaller Reporting Company
Entity Public Float	The state of the s
Entity Common Stock, Shares Outstanding	
Document Fiscal Period Focus	FY
Document Fiscal Year Focus	2012

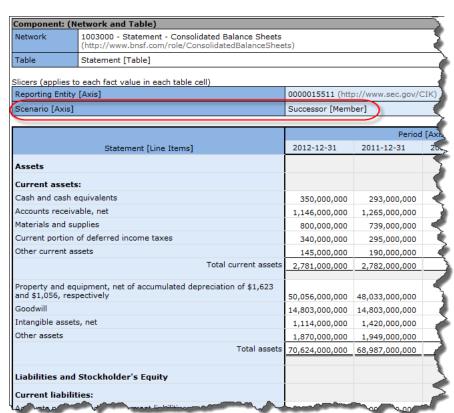
		Period [Axis]
Statement of Financial Position [Abstract]	2012-12-31	2011-12-31
Statement of Financial Position [Abstract]		
ASSETS		
Current assets:		
Cash	2,000	1,000
Total current assets and total assets	2,000	1,000
LIABILITIES AND STOCKHOLDERS' EQUITY (DEFICIT)		
Current liabilities:		
Notes payable	48,000	28,000
Accounts payable and accrued liabilities	8,000	5,000
Total current liabilities and total liabilities	56,000	33,000
Stockholders' equity (deficit):		
Common stock, par value \$0.01 per share, 250,000 shares authorized, 187,000 issued and outstanding	1,000	1,000
Additional paid-in capital	554,000	554,000
Statement of Financial Position [Abstract] 2012-12-31 2011-12-31	(587,000)	
Total stockholders' equity (deficit)	(54,000)	(32,000)
Total liabilities and stockholders' equity (deficit)	2,000	1,000

Note totals for "Total current assets and total assets" and "Total current liabilities and total liabilities".

#7: BNSF RAILWAY CO

http://www.sec.gov/Archives/edgar/data/15511/000001551113000005/bni-20121231.xml

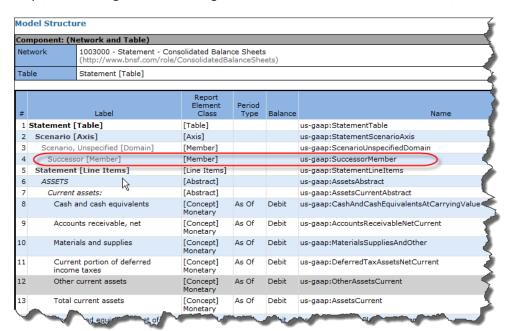


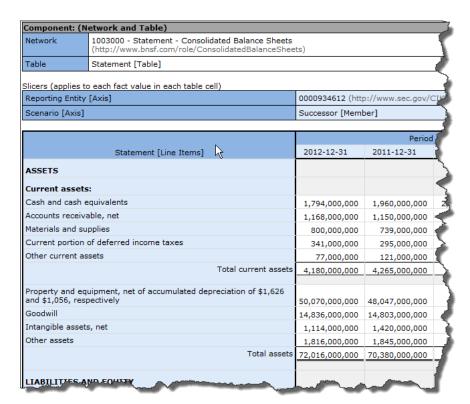


Successor member used but not as root member, used on Scenario [Axis] as compared to Legal Entity [Axis].

#8: BURLINGTON NORTHERN SANTA FE, LLC

http://www.sec.gov/Archives/edgar/data/934612/000093461213000003/bni-20121231.xml





Successor member used but not as root member, used on Scenario [Axis] as compared to Legal Entity [Axis].

#9: Centaur Guernsey L.P. Inc.

http://www.sec.gov/Archives/edgar/data/1557939/000155793913000004/kci-20121231.xml

Network 1001000 - Statement - Consolidated (http://www.kci1.com/role/Consolid						
Tab	le	Statement [Table]				
#		Label	Report Element Class	Period Type	Balance	Name
1	Statement [Table]	[Table]			us-gaap:StatementTable
2	Statement	, Scenario [Axis]	[Axis]			us-gaap:StatementScenarioAxis
3	Scenario,	Unspecified [Domain]	[Member]			us-gaap:ScenarioUnspecifiedDomain
4	Success	or [Member]	[Member]			us-gaap:SuccessorMember
5	Predece	ssor [Member]	[Member]			us-gaap:PredecessorMember
6	Statement	[Line Items]	[Line Items]			us-gaap:StatementLineItems
7	Assets:		[Abstract]			us-gaap:AssetsAbstract
8	Current	assets:	[Abstract]			us-gaap:AssetsCurrentAbstract
9	Cash a	and cash equivalents	[Concept] Monetary	As Of	Debit	us-gaap:CashAndCashEquivalentsAtCarryingValue
10	Accou	nts receivable, net	[Concept] Monetary	As Of	Debit	us-gaap:ReceivablesNetCurrent
1	Invent	cories, net	[Concept] Monetary	As Of	Debit	us-gaap:InventoryNet

Component: (Network and Table)								
Network	1001000 - Statement - Consolida (http://www.kci1.com/role/Conso		s)						
Table	Statement [Table]	Statement [Table]							
	to each fact value in each table cell		-						
Reporting Entit	y [Axis]		0001557939 (http:	://www.sec.gov/C	CIK)				
				Period	[Axis]				
		2012-12-31	2011-12-31	2011-1		2010-12-31	2009-12-31		
		Statement, Scenario [Axis]	Statement, Scenario [Axis]	Statement, So		Statement, Scenario [Axis]	Statement, Scenario [Axis]		
	Statement [Line Items]	Successor [Member]	Successor [Member]	Successor [Member]	Predecessor [Member]	Predecessor [Member]	Predecessor [Member]		
Assets:									
Current asse	ts:								
Cash and cash	equivalents	383,150,000	215,426,000	711,885,000	711,885,000	316,603,000	263,157,000		
Accounts recei	vable, net	355,718,000	401,958,000						
Inventories, ne	et	139,850,000	178,243,000						
Deferred incon	ne taxes	0	23,270,000						
Prepaid expens	ses and other	39,511,000	46,022,000						
Total current a	ssets	918,229,000	864,919,000						
Net property, p	plant and equipment	388,482,000	545,347,000						
Debt issuance	costs, net	96,476,000	111,397,000						
Deferred incon	ne taxes	20,003,000	18,322,000						
Goodwill		3,479,775,000	3,497,532,000						
Identifiable into	angible assets, net	2,666,201,000	2,875,736,000						
Other non-curr	rent assets	5,598,000	8,126,000						
Total assets		7,574,764,000	7,921,379,000			3,075,999,000			

Note that the member "Scenario, Unspecified [Domain]" is in the model representation but not used in the actual balance sheet.

#10: China Herb Group Holdings Corp

http://www.sec.gov/Archives/edgar/data/1499785/000154972713000073/chgh-20121231.xml

Component: (N	etwork and Table)
	000020 - Statement - Balance Sheets (http://None/20121231/role/idr_BalanceSheets)
Table	(Implied)

Slicers (applies to each fact value in each table cell)

	Period	[Axis]
Assets:	2012-12-31	2011-12-31
Assets:		
Total Assets:	0	0
Current Liabilities:		
Accounts payable		13,317
Notes payable to sole officer		12,145
Total Liabilities		25,462
Commitments and contingencies		0
Stockholders' (deficit):		
Preferred stock		0
Common Stock, Value, Issued	4,300	4,300
Additional Paid in Capital	98,619	38,987
(Deficit) accumulated during the development stage	(102,919)	68,749
Total stockholders' (deficit)		(25,462)
Total liabilities and stockholders' (deficit)		0

Fundamental accounting concepts not reported or reported as zero.

#11: Crescent Financial Bancshares, Inc.

http://www.sec.gov/Archives/edgar/data/1143921/000114392113000013/crfn-20121231.xml

Network		1001000 - Statement - CONSOLIDA (http://www.crescentstatebank.com			ets)	
al	ble	Statement [Table]				
#		Label	Report Element Class	Period Type	Balance	Name
1	Statement [[Table]	[Table]			us-gaap:StatementTable
7	Legal Enti	ty [Axis]	[Axis]			dei:LegalEntityAxis
3	Entity [Do	omain]	[Member]			dei:EntityDomain
4	Crescen	nt Financial Bancshares [Member]	[Member]			crfn:CrescentFinancialBancsharesMember
Ł	Legacy '	VantageSouth [Member]	[Member]			crfn:LegacyVantagesouthMember
6	Scenario [[Axis]	[Axis]			us-gaap:StatementScenarioAxis
7	Scenario,	Unspecified [Domain]	[Member]			us-gaap:ScenarioUnspecifiedDomain
8	Success	or [Member]	[Member]			us-gaap:SuccessorMember
٨	Predece	ssor [Member]	[Member]			us-gaap:PredecessorMember
0	Statement	t [Line Items]	[Line Items]			us-gaap:StatementLineItems
1	Assets	nd 'rom' 'rs	[Abstract]	₹ Of	ebit	us-gaap:AssetsAbstract <-ga `ash `ueF `ank

etwork and 1	Table)					
Statement [T	able]					
each fact val	ue in each table	cell)				
[Axis]	ac iii cacii tabic	COM	000	01143921 (http://	/www.sec.gov/	CIK)
					Period [Axis]	
		2012-12-31				
	L	egal Entity [Axis]		Legal Entity [Axis]	
Crescent Financial Bancshares [Member]	Legacy VantageSouth [Member]	E	ntity [Domai	n]	Entity [Domain]	Cres Finar Bancs [Men
Scenario [Axis]	Scenario [Axis]	S	cenario [Axi	is]	Scenario [Axis]	Scer [A:
Successor [Member]	Successor [Member]	Successor [Member]			Predecessor [Member]	Predeo
						i
		15,735,000				
		7,978,000				
		26,750,000				
		136,311,000				
	1001000 - St (http://www. Statement [T each fact val [Axis] Crescent Financial Bancshares [Member] Scenario [Axis]	(http://www.crescentstatebar Statement [Table] each fact value in each table [Axis] Legacy Crescent Financial Bancshares [Member] Scenario [Axis] Successor Successor	1001000 - Statement - CONSOLIDATED BALA (http://www.crescentstatebank.com/role/Cor Statement [Table] each fact value in each table cell) [Axis] 2012-12-31 Legal Entity [Axis Crescent Financial Bancshares [Member]	1001000 - Statement - CONSOLIDATED BALANCE SHEET (http://www.crescentstatebank.com/role/ConsolidatedBalatement [Table] each fact value in each table cell) [Axis] 2012-12-31 Legal Entity [Axis] Crescent Financial Bancshares VantageSouth [Member] Scenario [Axis] Successor [Member] Successor [Member] Successor [Member] Successor [Member] 15,735,000 7,978,000 26,750,000	1001000 - Statement - CONSOLIDATED BALANCE SHEETS (http://www.crescentstatebank.com/role/ConsolidatedBalanceSheets) Statement [Table] each fact value in each table cell) [Axis] 0001143921 (http://www.crescentstatebank.com/role/ConsolidatedBalanceSheets) Statement [Table] each fact value in each table cell) [Axis] 10010143921 (http://www.crescentscantscantscantscantscantscantscantsca	1001000 - Statement - CONSOLIDATED BALANCE SHEETS (http://www.crescentstatebank.com/role/ConsolidatedBalanceSheets) Statement [Table] each fact value in each table cell) [Axis] O001143921 (http://www.sec.gov/value) Period [Axis] 2012-12-31 Legal Entity [Axis] Crescent Financial Bancshares VantageSouth [Member] Scenario [Axis] Successor [Member] Successor [Member] Successor [Member] Successor [Member] Successor [Member] Successor [Member] 15,735,000 26,750,000

Appears to be using members to express the successor/predecessor information twice, once with legal entity axis, and again with scenario axis.

#12: Fona, Inc.

http://www.sec.gov/Archives/edgar/data/884363/000155335013000061/fnam-20121231.xml

Component: (Network and Table)			
Network 0001 - Document - Doc (http://fona.com/role/D			
Table (Implied)			
Slicers (applies to each fact value in each	table cell)		
Reporting Entity [Axis]		0000884363 (http://www.sec.go	ov/(
		2012-01-01 -	riod
Document And Entity I	nformation	2012-12-31	
Document And Entity Information			
Entity Registrant Name		Fona, Inc.	
Entity Central Index Key		0000884363	
Document Type		10-K	
Document Period End Date		2012-09-30	
Amendment Flag		false	
Current Fiscal Year End Date		12-31	
Is Entity a Well-known Seasoned Issuer?		No	
Is Entity a Voluntary Filer?		No	
Is Entity's Reporting Status Current?		Yes	
Entity Filer Category		Smaller Reporting Company	
Entity Public Float			0
Entity Common Stock, Shares Outstandin	ng		
Document Fiscal Period Focus		FY	

		4
Statement of Financial Position [Abstract]	2012-12-31	2011-12-31
Statement of Financial Position [Abstract]		
ASSETS		4
Cash	114	14
Prepaid Expenses	537	350
Total Current Assets	651	364
TOTAL ASSETS	651	364
LIABILITIES AND STOCKHOLDERS' (DEFICIT)		
Accounts payable	450	450 i
Accounts payable, related parties	62,817	48,412,
Accrued expenses	xsi:nil	xsi:nil
Total Current Liabilities	63,267	48,862
TOTAL LIABILITIES	63,267	48,862
Commitments and contingencies (Notes 1,3 and 4)		

Note that line items where provided for BOTH current assets and total assets; current liabilities and total liabilities; even though the values were the same. Contrast that to #6.

#13: Health in Harmony, Inc.

http://www.sec.gov/Archives/edgar/data/1508363/000114420413015010/hthh-20121031.xml

Reporting Entity [Axis]		0001508363 (http:	//www
			4
Statement [Line Items]	2012-10-31	2011-10-31	2010
ASSETS			4
Current assets			1
Cash	0	66,984	3
Total current assets	0	66,984	
Total assets	0	66,984	_
LIABILITIES			- 1
Current liabilities			:
Accounts payable	0	20,000	1
Advance - related party	0	10,000	
Total current liabilities	0	30,000	- 4
COMMITTMENTS	xsi:nil	xsi:nil	
STOCKHOLDERS' EQUITY			:
Common stock Authorized: 75,000,000 common shares with a par value of \$0.001 Issued and outstanding: 6,900,000 common shares as of October 31, 2012 and 2011	6,900	6,900	
Additional paid in capital	81,100		1
Deficit accumulated during the development stage	(88,000	(39,016)	
Total stockholders' equity	0	36,984	
otal liabilitismand stockholders' equity	0	66,984	

Not an error, fundamental accounting concepts are zero.

Note total current assets and total assets are all reported even though values are zero. Same with current liabilities.

#14: Home Treasure Finders, Inc.

http://www.sec.gov/Archives/edgar/data/1527102/000107997413000157/hmtf-20121231.xml

Component	t: (Network and Table)					
Network	0001 - Document - Document and Entity Information (http://hmtf/role/DocumentAndEntityInformation)					
Table	(Implied)					
Slicers (appl	ies to each fact value in each table cell)					
Reporting E	•	0001527102 (http://www.sec.ga				
		Per				
	Decision And Estitut Information	2012-01-01 - 2012-12-31				
	Document And Entity Information	2012-12-31				
Document	And Entity Information					
Entity Regis	trant Name	Home Treasure Finders, Inc.				
Entity Centr	al Index Key	0001527102				
Document T	уре	10-K				
Document F	Period End Date	2012-09-30				
Amendment	t Flag	false				
Current Fisc	cal Year End Date	12-31				
Is Entity a V	Vell-known Seasoned Issuer?	No				
Is Entity a \	oluntary Filer?	No				
Is Entity's R	eporting Status Current?	Yes				
Entity Filer	Category	Smaller Reporting Company				
Entity Public	Float					
Entity Comr	non Stock, Shares Outstanding					
Document F	iscal Period Focus	04)				
Do Contraction	500 Soci	200				

Reporting Entity [Axis]	0	001527102 (http:	//www.sec.gov/C	CIK)
		Period	[Axis	
Statement of Financial Position [Abstract]	2012-12-31	2011-12-31	2010-12-31	2009
Statement of Financial Position [Abstract]				
Assets				
Current Assets:				
Cash	9,408	106	7,982	
Prepaid expenses	280	xsi:nil		
Total current assets	9,688	106		
Liabilities and Shareholders' Equity (Deficit)				
Liabilities:				
Accounts payable	15,959	9,115		
Accrued wages	22,500	xsi:nil		
Accrued liabilities	1,686	xsi:nil		
Accrued interest	937	xsi:nil		
Related party note payable	4,943	11,518		
Total current liabilities	46,025	20,633		
Shareholders' equity (deficit):				
Common stock, no par value; 100,000,000 shares authorized, 11,725,800 and 11,425,000 shares issued and outstanding, respectively	57,302	27,302		
Additional paid in capital	96,476	96,476		
Accumulated deficit	(190,115)	(144,305)		
Total shareholder's equity (deficit)	(36,337)	(20,527)	11,942	
Total liabilities and shareholders' equity (deficit)	9,688	106		

#15: INFINITY REAL ESTATE HOLDINGS Corp

http://www.sec.gov/Archives/edgar/data/1534628/000107997413000816/aaxvi-20130930.xml

Component: (N	Component: (Network and Table)				
Network	00000002 - Statement - Balance Sheets (http://aaxvi/role/BalanceSheets)				
Table	(Implied)				

Slicers (applies to each fact value in each table cell)

Reporting Entity [Axis]	0001534628 (http://www.sec.gov/CIK)
-------------------------	-------------------------------------

	Period	[Axis]
Statement of Financial Position [Abstract]	2013-09-30	2012-09-30
Statement of Financial Position [Abstract]		
ASSETS		
CURRENT ASSETS:		
Cash	0	56
TOTAL ASSETS	0	56
STOCKHOLDER'S EQUITY		
STOCKHOLDER'S EQUITY:		
Preferred stock, \$0.0001 par value; 10,000,000 shares authorized; none issued or outstanding	xsi:nil	xsi:nil
Common stock, \$0.0001 par value; 100200,000,000 shares authorized; 26,350,000 shares issued and outstanding as of September 30, 2013 and 2012	2,635	2,635
Additional paid-in capital	9,113	2,525
Deficit accumulated during the development stage	(11,748)	(5,104)
TOTAL LIABILITIES AND STOCKHOLDER'S EQUITY	0	56

Not really an error, fundamental accounting concepts for balance sheet are zero.

#16: INTERNATIONAL GAME TECHNOLOGY

http://www.sec.gov/Archives/edgar/data/353944/000114036113044231/igt-20130928.xml

Component	: (Network and Table)			
Network	000100 - Document - Document and Ent (http://igt.com/role/DocumentAndEntity			
Table	(Implied)			
Slicere (appli	es to each fact value in each table cell)	1		
Reporting E	•	0000353944 (http://wv		
	, (,)	(
Doc	cument and Entity Information [Abstract]	2012-10-01 - 2013-09-30		
Document	and Entity Information [Abstract]	,		
Entity Regis	trant Name	International Game Technology		
Entity Central Index Key		0000353944		
Current Fisc	al Year End Date	09-28		
Entity Well-	known Seasoned Issuer	Yes		
Entity Volun	tary Filers	No		
Entity Curre	nt Reporting Status	Yes		
Entity Filer (Category	Large Accelerated Filer		
Entity Public	Float			
Entity Comm	non Stock, Shares Outstanding			
Document F	iscal Year Focus	2013		
Document F	iscal Period Focus	FY		
Document T	уре	10-K		
Amendment	: Flag	false		
Document P	eriod End Date	2013-09-28		

#17: iPayment, Inc.

http://www.sec.gov/Archives/edgar/data/1140184/000136465213000008/ipmt-20121231.xml

Net	rk 1001000 - Statement - Consolidated Balance Sheets (http://www.ipaymentinc.com/role/ConsolidatedBalanceSheets)						
Tab							
#	Label	Report Element Class	Period Type	Balance	Name		
1	Statement [Table]	[Table]			us-gaap:StatementTable		
2	Legal Entity [Axis]	[Axis]			dei:LegalEntityAxis		
3(Entity [Domain]	[Member]			dei:EntityDomain		
4	Parent Company [Member]	[Member]			us-gaap:ParentCompanyMember		
5	Scenario [Axis]	[Axis]			us-gaap:StatementScenarioAxis		
6	Scenario, Unspecified [Domain]	[Member]			us-gaap:ScenarioUnspecifiedDomain		
7	Successor [Member]	[Member]			us-gaap:SuccessorMember		
8	Statement [Line Items]	[Line Items]			us-gaap:StatementLineItems		
9	ASSETS	[Abstract]			us-gaap:AssetsAbstract		
10	Current assets:	[Abstract]			us-gaap:AssetsCurrentAbstract		
11	Cash and cash equivalents	[Concept] Monstary	As Of	Debit	us-gaap:CashAndCashEquivalentsAtCarryingValue		

	1001000 - State	ment - Conso						Ų		
		http://www.ipaymentinc.com/role/ConsolidatedBalanceSheets)								
Table	Statement [Tab	atement [Table]								
Slicers (applies to	each fact value	in each table	cell)					``		
Reporting Entity (Axis]			000	01140184 (http:/	/www.sec.gov	/CIK)			
					5 11					
		2012-1	2-31		Period (AXIS] 2011-12	2-31			
			ity [Axis]			Legal Entir				
	Parent C [Men	company nber]	Entity [0	Domain]	Parent Compa	ny [Member]] Entity [Domain			
		•	, .							
	Scenari	o [Axis]	Scenario [Axis]		Scenario [Axis]		Scenario [Axis] ,			
Statement [Line Items]	Successor [Member]	Scenario, Unspecified [Domain]	Successor [Member]	Scenario, Unspecified [Domain]	Successor [Member]	Scenario, Unspecified [Domain]	Successor [Member]	Scenario Unspecifie [Domain		
ASSETS								•		
Current assets:								1		
Cash and cash equivalents	6,572,000		6,572,000		1,000		1,000	d		
Accounts receivable, net of allowance for doubtful accounts of \$883 and \$1,580 at December 31, 2012 and 2011, respectively			33,024,000		33,765,000		33,765,000	4		
Prepaid expenses and other current assets			2,823,000		2,104,000		2,104,000	_ (

Seems like neither the "Entity [Domain]" IS NECESSARY to differentiate the parent holding company and the INC. However, the "Scenario, Unspecified [Domain]" seems necessary and if the filer just used "Parent Company [Member]" and "Successor [Member]" then (a) the root entity would have been discovered, (b) the rendering would be vastly easier to understand (c) the intersections with deferred taxes, PPE, and stockholders equity world work correctly.

$\frac{\text{http://www.sec.gov/Archives/edgar/data/1140184/000136465213000008/0001364652-13-000008-index.htm}{\text{http://www.sec.gov/Archives/edgar/data/1140184/000136465213000008/0001364652-13-000008-index.htm}$

iPAYMENT HOLDINGS, INC. CONSOLIDATED BALANCE SHEETS

		iPAYMENT H	OLDI	NGS, INC.
		December 31, 2012		December 31, 2011
(Dollars in thousands, except share data)		Successor		Successor
ASSETS				
Current assets:				
Cash and cash equivalents	\$	6,572	\$	1
Accounts receivable, net of allowance for doubtful accounts of \$883 and \$1,580 at December 31, 2012 and 2011, respectively		33,024		33,765
Prepaid expenses and other current assets		2,366		2,104
Deferred tax assets		2,411		2,988
Total current assets		44,373		38,858
Restricted cash		828		542
Property and equipment, net		7,419		5,530
Merchant portfolios and other intangible assets, net of accumulated amortization of \$98,969 and \$41,725 at December 31 2012 and 2011, respectively		221,488		259,957
Goodwill		679,504		670,362
Other assets, net		24,287		27,051
Total assets	S	977,899	\$	1,002,300
LIABILITIES and STOCKHOLDER'S EQUITY				
Current liabilities:				
Accounts payable	\$	6,838	\$	5,773
Income taxes payable		702		3,820
Accrued interest		8,785		9,186
Accrued liabilities and other		25,434		21,935
Total current liabilities		41,759		40,714
Deferred tax liabilities		19,383		27,059
Long-term debt		900,560		903,141
Other liabilities		2,222		1,339
Total liabilities		963,924		972,253
Commitments and contingencies (Note 7)				
Equity				
Common stock of iPayment Holdings, Inc., \$0.01 par value; 8,000,000 shares authorized, 4,875,000 shares issued at outstanding at December 31, 2012 and 2011	ıd	45,268		45,268
Additional paid-in capital		1,920		_
Accumulated deficit		(33,213)		(15,221
Total stockholder's equity		13,975		30,047

iPAYMENT, INC. CONSOLIDATED BALANCE SHEETS

		iPAYMI	ENT, I	NC.
		December 31, 2012		December 31, 2011
(Dollars in thousands, except share data)		Successor		Successor
ASSETS				
Current assets:				
Cash and cash equivalents	\$	6,572	\$	1
Accounts receivable, net of allowance for doubtful accounts of \$883 and \$1,580 at December 31, 2012 and 2011, respectively		33,024		33,765
Prepaid expenses and other current assets		2,823		2,104
Deferred tax assets		2,346		2,988
Total current assets		44,765		38,858
Restricted cash		828		542
Property and equipment, net		7,419		5,530
Merchant portfolios and other intangible assets, net of accumulated amortization of \$98,969 and \$41,725 at December 31,				
2012 and 2011, respectively		221,488		259,957
Goodwill		678,704		669,562
Investment in 15.00%/15.00% Notes		21,234		_
Other assets, net	_	21,931	_	23,862
Total assets	\$	996,369	\$	998,311
LIABILITIES and STOCKHOLDER'S EQUITY				
Current liabilities:				
Accounts payable	\$	6,838	\$	5,773
Income taxes payable		6,804		6,650
Accrued interest		6,754		6,750
Accrued liabilities and other		25,434	_	21,899
Total current liabilities		45,830		41,072
Deferred tax liabilities		19,888		27,267
Long-term debt		786,061		774,284
Other liabilities		2,222		1,339
Total liabilities		854,001	_	843,962
Commitments and contingencies (Note 7)		_		_
Equity				
Common stock of iPayment, Inc., \$0.01 par value; 1,000 shares authorized, 100 shares issued and outstanding at December 31, 2012 and 2011		165,764		165,764
Additional paid-in capital	\$	1,920		_
Accumulated deficit		(25,316)		(11,415)
Total stockholder's equity		142,368		154,349
Total liabilities and stockholder's equity	\$	996,369	\$	998,311



Component: (Ne	Component: (Network and Table)			
Network	1001000 - Statement - Consolidated Balance Sheets (http://www.ipaymentinc.com/role/ConsolidatedBalanceSheets)			
Table	Statement [Table]			
Slicers (applies to	Silicers (applies to each fact value in each table cell)			
Reporting Entity	eporting Entity [Axis] 0001140184 (http://www.sec.gov/CIK)			

					Period	[Axis]				
		2012-1	2-31			2011-12	!-31		2011-0	15-23
		Legal Ent	ity [Axis]			Legal Enti	ty [Axis]		Legal Entity [Axis]	
	Parent Compa	iny [Member]	Entity [D	omain]	Parent Compa	ny [Member]	Entity [[Domain]	Parent Company [Member]	Entity [Domain]
	Scenario	[Axis]	Scenario	[Axis]	Scenario	[Axis]	Scenari	o [Axis]	Scenario [Axis]	Scenario [Axis]
Statement [Line Items]	Successor [Member]	Scenario, Unspecified [Domain]	Successor [Member]	Scenario, Unspecified [Domain]	Successor [Member]	Scenario, Unspecified [Domain]	Successor [Member]	Scenario, Unspecified [Domain]	Successor [Member]	Successor [Member]
ASSETS										
Current assets:										
Cash and cash equivalents	6,572,000		6,572,000		1,000		1,000		16,983,000	16,983,000
Accounts receivable, net of allowance for doubtful accounts of \$883 and \$1,580 at December 31, 2012 and 2011, respectively	33,024,000		33,024,000		33,765,000		33,765,000			
Prepaid expenses and other current assets	2,366,000		2,823,000		2,104,000		2,104,000			
Deferred tax assets	2,411,000	2,638,000	2,346,000	2,573,000	2,988,000	2,973,000	2,988,000	2,973,000	b	
Total current assets	44,373,000		44,765,000		38,858,000		38,858,000			
Restricted cash	828,000		828,000		542,000		542,000			
Property and equipment, net	7,419,000		7,419,000	7,419,000	5,530,000		5,530,000	5,530,000		
Merchant portfolios and other intangible assets, net of accumulated amortization of \$98,969 and \$41,725 at December 31, 2012 and 2011, respectively	221,488,000		221,488,000		259,957,000		259,957,000			
Goodwill	679,504,000		678,704,000		670,362,000		669,562,000			
Investment in 15.00%/15.00% Notes			21,234,000				0			
Other assets, net	24,287,000		21,931,000		27,051,000		23,862,000			
Total assets	977,899,000		996,369,000		1,002,300,000		998,311,000			
LIABILITIES and STOCKHOLDER'S EQUITY										
Current liabilities:										
Accounts payable	6,838,000		6,838,000		5,773,000		5,773,000			
Income taxes payable	702,000		6,804,000		3,820,000		6,650,000			
Accrued interest	8,785,000		6,754,000		9,186,000		6,750,000			
Accrued liabilities and other	25,434,000		25,434,000		21,935,000		21,899,000			
Total current liabilities	41,759,000		45,830,000		40,714,000		41,072,000			
Commitments and contingencies (Note 7)	xsi:nil		xsi:nil		xsi:nil		xsi:nil			
Equity										
Common stock	45,268,000		165,764,000		45,268,000		165,764,000			
Additional paid-in capital	1,920,000		1,920,000				,			1
Accumulated deficit	(33,213,000)		(25,316,000)		(15,221,000)	i	(11,415,000)			İ
Total stockholder's equity	13,975,000		142,368,000		30,047,000		154,349,000		45,268,000	165,764,000
Total liabilities and stockholder's equity	977,899,000		996,369,000		1,002,300,000		998,311,000			

Note the empty columns which relate to a Member represented as part of an [Axis] but not used to report information. Some stray values are added by the rendering engine but come from other areas of the financial report.

#18: LEGG MASON, INC.

http://www.sec.gov/Archives/edgar/data/704051/000070405113000094/Im-20130331.xml

Con	nponent: (Ne	etwork and Table)							
Net		1001000 - Statement - Consolidated Balance Sheets (http://www.leggmason.com/role/ConsolidatedBalanceSheets)							
Tab	ole	Statement [Table]							
#		Label	Report Element Class	Period Type	Balance		Name		
1 5	Statement [1	Table]	[Table]			us-gaap:StatementTable			
2	Legal Entit	y [Axis]	[Axis]			dei:LegalEntityAxis			
3	Entity [Dor	main]	[Member]			dei:EntityDomain			
4	Consolida [Domain	ated Legg Mason]	[Member]			lm:ConsolidatedLeggMasonDomain			
5/	Scenario [/	Axis]	[Axis]			us-gaap:StatementScenarioAxis			
6	Scenario, I	Unspecified [Domain]	[Member]			us-gaap:ScenarioUnspecifiedDomain			
7	Statement	[Line Items]	[Line Items]			us-gaap:StatementLineItems			
8	ASSETS		[Abstract]			us-gaap:AssetsAbstract			
9	Current A	Assets	[Abstract]			us-gaap:AssetsCurrentAbstract			
P	٩a	n h en lentr	[Co 1	¥.	- 1	aapy 'And 'Equi ntsA	rving 'e		

Rendering				1		
Component:	(Network and Table)			4		
Network	1001000 - Statement - Consolidated Balance Sheets (http://www.leggmason.com/role/ConsolidatedBalance	ceSheets)				
Table	Statement [Table]					
Slicers (applie	es to each fact value in each table cell)			- 5		
Reporting En		0000704051 (http	p://www.sec.gov/0	CIK)		
Legal Entity [[Axis]	Consolidated Leg	g Mason [Domain]	1/		
Scenario [Ax	is]	Scenario, Unspec	cified [Domain]			
				4		
			Period	[Ax		
	Statement [Line Items]	2013-03-31	2012-03-31	20		
ASSETS						
Current Ass	sets			1		
Cash and cas	sh equivalents	933,036,000	1,382,263,000	1,		
Cash and cas	sh equivalents of consolidated investment vehicles	46,541,000	26,139,000	4		
Restricted ca	sh	8,812,000	2,167,000			
Receivables	5:			5		
Investment a	advisory and related fees	350,726,000	333,777,000			
Other		72,392,000	100,060,000	-		
Investment s	ecurities	371,080,000	412,119,000	_		
Investment s	securities of consolidated investment vehicles	24,792,000	31,575,000	7		
Deferred inco	ome taxes	85,257,000	117,391,000	1		
Other		48,239,000	51,977,000	1		
Other assets	of consolidated investment vehicles	1,987,000	326,000	4		
	Total current assets	1,942,862,000	2,457,794,000			
Fixed assets,	net	201,819,000	239,411,000			
Intangible as	sets, p	3,127,562,000	3,856,866,0			

It seems like these financials are for the parent holding company.

#19: LIBERTY ENERGY CORP.

http://www.sec.gov/Archives/edgar/data/1372336/000146970913000674/lbye-20130731.xml

Component	t: (Network and Table)	
Network	00000001 - Document - Document an (http://energy-liberty.com/role/Document	
Table	(Implied)	
Slicers (appli	ies to each fact value in each table cell)	
Reporting E	·	0001372336 (http://www
	Document And Entity Information	2012-08-01 - 2013-07-31
Document	And Entity Information	
Entity Regist	trant Name	LIBERTY ENERGY CORP.
Entity Centr	al Index Key	0001372336
Document T	уре	10-K
Document P	Period End Date	2013-07-30
Amendment	: Flag	false
Current Fisc	al Year End Date	07-31
Is Entity a V	Vell-known Seasoned Issuer?	No
Is Entity a V	oluntary Filer?	No
Is Entity's R	eporting Status Current?	Yes
Entity Filer (Category	Smaller Reporting Company
Entity Public	Float	
Entity Comm	non Stock, Shares Outstanding	
Document F	iscal Period Focus	FY
Document F	iscal Year Focus	2013

Component:	(Network and Table)						
Network	00000002 - Statement - Balance Sheet (http://energy-liberty.com/role/BalanceSheet)						
Table	(Implied)	(Implied)					
Slicers (applie	es to each fact value in each table cell)						
Reporting En	tity [Axis]	0001372336 (http	://www.sec.gov/C				
	Statement of Financial Position [Abstract]	2013-07-31	2012-07-31				
Statement of	of Financial Position [Abstract]						
ASSETS							
Current Ass	eets						
Cash		1,894	38,880				
Total Current	Assets	1,894	38,880				
Oil and Gas P	Properties, full cost method	363,939	363,939				
	Total Assets	365,833	402,819				
Current Lial	bilities						
Accounts Pay	rable	87,928	52,070				
Loan Payable		32,500	75,778				
Loan Payable	e - Related Parties	25,564	0				
Payroll Liabili	ities	114,300	7,000				
	Total Current Liabilities	260,292	134,848				
Stockholder	rs' Equity						
98,243,130 a	ck, \$0.001 par value, 150,000,000 shares authorized; and 88,527,270 shares issued and outstanding as of July 31, y 31, 2012, respectively	00.242	00 507				
Additional pa		98,243 1,926,015	1 509 661				
	nulated during exploration stage	(1,918,717)	1,598,661				
Denoit decum	Total Stockholders' Equity	105,541	267,971				
	Total Stockholders Equity	105,541	267,971				
Total Liabilitie	es & Stockholders' Equity	365,833	402,819				

#20: LRI HOLDINGS, INC.

http://www.sec.gov/Archives/edgar/data/1383875/000138387513000023/lgns-20130728.xml

Network	k 1001000 - Statement - Consolidated Balance Sheets (http://www.logansroadhouse.com/role/ConsolidatedBalanceSheets)						
Table	Statement [Table]						
#	Label	Report Element Class	Period Type	Balance	Name		
1 Statem	ent [Table]	[Table]			us-gaap:StatementTable		
2 Scena	rio [Axis]	[Axis]			us-gaap:StatementScenarioAxis		
3 Scen	ario, Unspecified [Domain]	[Member]			us-gaap:ScenarioUnspecifiedDomain		
4 Su	ccessor [Member]	[Member]			us-gaap:SuccessorMember		
5 State	ment [Line Items]	[Line Items]			us-gaap:StatementLineItems		
6 ASSE	FTS	[Abstract]			us-gaap:AssetsAbstract		
7 Cui	rrent assets:	[Abstract]			us-gaap:AssetsCurrentAbstract		
8 C	Cash and cash equivalents	[Concept] Monetary	As Of	Debit	us-gaap:CashAndCashEquivalentsAtCarryingValue		
9 R	eceivables	[Concept]	As Of	Debit	us-gaap:ReceivablesNetCurrent		

Rendering							
Component	: (Network and Table)						
Network	twork 1001000 - Statement - Consolidated Balance Sheets (http://www.logansroadhouse.com/role/ConsolidatedBalanceSheets)						
Table	Statement [Table]	Statement [Table]					
Slicers (appli	es to each fact value in each table cell)						
Reporting Er	•	0001383875 (http	o://www.sec.gov				
Scenario [A:	xis]	Successor [Memb	per]				
			Peri				
	Statement [Line Items]	2013-07-28	2012-07-29				
ASSETS							
Current as	sets:						
Cash and ca	ash equivalents	23,708,000	21,732,00				
Receivables		9,583,000	8,288,00				
Inventories	₽.	12,887,000	12,349,00				
Prepaid exp	enses and other current assets	4,337,000	4,294,00				
	es receivable	432,000	3,911,00				
Deferred inc	come taxes	0	2,046,00				
	Total current assets	50,947,000	52,620,000				
Property and	d equipment, net	223,724,000	239,553,00				
Other assets	s	16,085,000	18,527,00				
Goodwill		192,590,000	284,078,00				
Tradename		71,694,000	71,694,00				
Other intang	pible assets, net	19,272,000	21,354,00				
	Total assets	574,312,000	687,826,00				

#21: Malaysia Pro-Guardians Security Management Corp

http://www.sec.gov/Archives/edgar/data/1510949/000154972713000079/mpgs-20121231.xml

Component: (N	Component: (Network and Table)		
	000020 - Statement - Balance Sheets (http://None/20121231/role/idr_BalanceSheets)		
Table	(Implied)		

Slicers (applies to each fact value in each table cell)

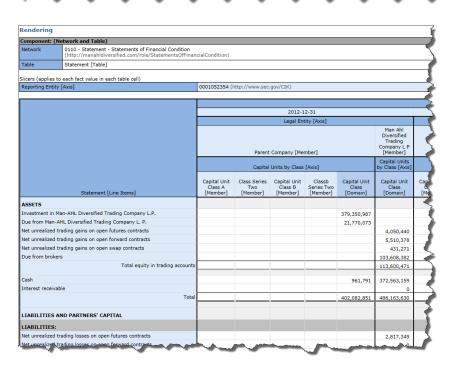
	Period	[Axis]
Current Assets	2012-12-31	2011-12-31
Current Assets		
Cash		7
Total current assets		7
Total Assets		7
Current Liabilities		
Due to Related Parties		10,070
Total Current Liabilities		(10,070)
STOCKHOLDERS' EQUITY (DEFICIT)		
Common stock Authorized: 75,000,000 shares of common stock, par value \$0.001 per share Issued and outstanding: Common Shares: 14,550,000 as of December 31, 2012 and 14,050,000 as of December 31, 2011	14,550	14,050
Additional paid in capital	135,833	3,557
Deficit accumulated during exploration stage	(150,383)	(27,670)
Total Stockholders' equity (deficit)		(10,063)
Total liabilities and stockholders' equity (deficit)		7

Values were not reported. Likely should have reported zeros as that is what the balance of each of these facts is.

#22: MAN AHL DIVERSIFIED I LP

http://www.sec.gov/Archives/edgar/data/1052354/000119312513136605/madl-20121231.xml

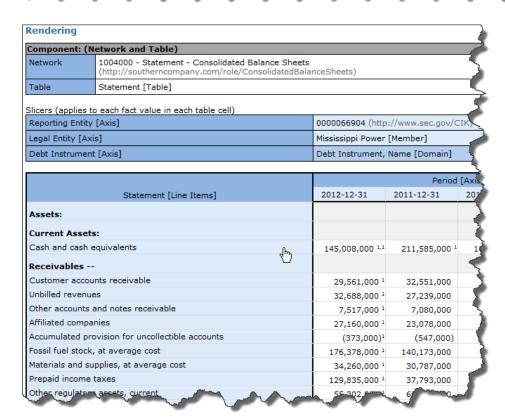
Net	work 0110 - Statement - Stateme (http://manahldiversified.co		cialConditio	on)	
ГаЬ	ole Statement [Table]				
#	Label	Report Element Class	Period Type	Balance	Name
1 5	Statement [Table]	[Table]			us-gaap:StatementTable
7	Legal Entity [Axis]	[Axis]			dei:LegalEntityAxis
3	Entity [Domain]	[Member]			dei:EntityDomain
4	Parent Company [Member]	[Member]			us-gaap:ParentCompanyMember
5	Man Ahl Diversified Trading Compan [Member]	y L P [Member]			madl:ManAhlDiversifiedTradingCompanyLPMember
6	Capital Units by Class [Axis]	[Axis]			us-gaap:CapitalUnitsByClassAxis
7	Capital Unit Class [Domain]	[Member]			us-gaap:CapitalUnitClassDomain
8	Capital Unit Class A [Member]	[Member]			us-gaap:CapitalUnitClassAMember
9	Class Series Two [Member]	[Member]			madl:ClassSeriesTwoMember
10	Capital Unit Class B [Member]	[Member]			us-gaap:CapitalUnitClassBMember
11	Classb Series Two [Member]	[Member]			madl:ClassbSeriesTwoMember
12	Statement [Line Items]	[Line Items]			us-gaap:StatementLineItems
13	ASSETS	[Abstract]			us-gaap:AssetsAbstract
14	Investment in Man-AHL Diversified To Company L.P.	rading [Concept] Monetary	As Of	Debit	madl:InvestmentInMasterFund



#23: MISSISSIPPI POWER CO

http://www.sec.gov/Archives/edgar/data/66904/000006690413000007/so-20121231.xml

Component: (Network and Table)						
Network 1004000 - Statement (http://southerncomp					ceSheets)	
Tabl	e Statement [Table]					
#	Label	Report Element Class	Period Type	Balance	Name	
1 5	tatement [Table]	[Table]			us-gaap:StatementTable	
2/	Legal Entity [Axis]	[Axis]			dei:LegalEntityAxis	
3	Entity [Domain]	[Member]			dei:EntityDomain	
4	Mississippi Power [Member]	[Member]			so:MississippiPowerMember	
5/	Debt Instrument [Axis]	[Axis]			us-gaap:DebtInstrumentAxis	
6	Debt Instrument, Name [Domain]	[Member]			us-gaap: DebtInstrumentNameDomain	
7	Statement [Line Items]	[Line Items]			us-gaap:StatementLineItems	
8	Assets:	[Abstract]			us-gaap:AssetsAbstract	
9	Current Assets:	[Abstract]			us-gaap:AssetsCurrentAbstract	
10	Cash and cash equivalents	[Concept] Monetary	As Of	Debit	us-gaap:CashAndCashEquivalentsAtCarryingValue	
17	reivabl	Abstra			raap: P eivabl NetCurn rtAbst +	



Parent holding company.

The Debt Instruments [Axis] does not really hurt anything really, but it likewise helps nothing and does not belong on the balance sheet. Only filer I have ever seen who puts this Axis on the balance sheet.

#24: Nevada Health Scan, Inc.

http://www.sec.gov/Archives/edgar/data/1508348/000150441213000487/nhsi-20130930.xml

	(Network and Table)			
Network	000020 - Statement - Statement of Financial Position (http://www.nevadahealthscan.com/20130930/role/idr_StatementOfFinancialPosition)			
Table	(Implied)			
DE / E				
Reporting En	es to each fact value in each table cell)		0001508348 (hi	th://www.sec.
Reporting En	ary [Axio]		0001300340 (11	ccp.// www.scc.i
	Balance Sheets		2013-09-30	2012-09-30
Balance She	eets			
Assets				
Assets, Cur	rent			4
Cash and Cash Equivalents, at Carrying Value			2,500	
Accounts Red	ceivable, Net, Current			
Agricultural F	Related Inventory Growing Crops			
Notes, Loans	and Financing Receivable, Net, Current			
Due from Re	lated Parties, Current			
Inventory, N	et			
Prepaid Expe	nse, Current			
Other Assets	, Current			
	А	ssets, Current		
Assets, Non	current			1
Property, Pla	nt and Equipment, Gross			
Land				4
Notes, Loans	and Financing Receivable, Net, Noncurre	nt		
Property Plan	nt And Equipment Other			
Due from Re	lated Parties, Noncurrent			

NEVADA HEALTH SCAN, INC. (A Development Stage Company) BALANCE SHEET

ASSETS	September 30, 2013	Septe	ember 30, 2012
Current assets Cash Total Current Assets	\$ - \$ -	\$	-
LIABILITIES AND STOCKHOLDERS' DEFICIT			
Related party payables		\$	2,500
Total liabilities			2,500
Stockholders' deficit Preferred stock, \$0.0001 par value, 20,000,000 shares authorized; none issued and outstanding Common stock, \$0.0001 par value, 100,000,000 shares	-		
authorized; 16,100,000 shares issued and outstanding Additional paid-in capital Accumulated deficit	1,610 661,839 (663,449)		1,610 661,839 (665,949)
Total stockholders' deficit			(2,500)
TOTAL LIABILITIES AND STOCKHOLDERS' DEFICIT	\$ -	\$	-

Did not report fact values. Seems like ZEROS go wherever there is a "-", they don't seem to realize that the values are ZERO.

#25: NPC Restaurant Holdings, LLC#

http://www.sec.gov/Archives/edgar/data/1548621/000154862113000005/npci-20121225.xml

Com	iponent: (Ne	etwork and Table)				
Network 1001000 - Statement - Consolidated Balance Sheets (http://npcinternational.com/role/ConsolidatedBalance						
Table Statement [Table]						
			Report	Period		
#		Label	Element Class	Type	Balance	Name
1 5	Statement [Table]	[Table]			us-gaap:StatementTable
2/	Scenario [/	Axis]	[Axis]			us-gaap:StatementScenarioAxis
3	Scenario,	Unspecified [Domain]	[Member]			us-gaap:ScenarioUnspecifiedDomain
4	Successo	or [Member]	[Member]			us-gaap:SuccessorMember
5	Predeces	ssor [Member]	[Member]			us-gaap:PredecessorMember
6	Statement	[Line Items]	[Line Items]			us-gaap:StatementLineItems
7	Assets		[Abstract]			us-gaap:AssetsAbstract
8	Current a	assets:	[Abstract]			us-gaap:AssetsCurrentAbstract
9	Cash a	nd cash equivalents	[Concept] Monetary	As Of	Debit	us- gaap:CashAndCashEquivalentsAtCarryingValue
10	Accoun	its and other receivables	[Concept]	As Of	Debit	us-gaap:AccountsReceivableNetCurrent

C /1	Naturals and Table)				
Component: (1 Network	Network and Table) 1001000 - Statement - Cor	nsolidated Balanc	e Sheets		
	(http://npcinternational.com/role/ConsolidatedBalanceSheets)				
Table	Statement [Table]			1	
-		1 115		-	
Reporting Entity	to each fact value in each tab	ole cell)	00015	548621 (http://w	
Reporting Entity	/ [Axis]		00013	740021 (http://w	
				á	
		2012-1	2-25		
		Scenario [Axis]			
			Scenario,	4	
State	ment [Line Items]	Successor [Member]	Unspecified [Domain]	Successor [Member]	
Assets					
Current asset	s:				
Cash and cash	equivalents	25,493,000		78,394,000	
Accounts and o	ther receivables	11,631,000			
Inventories		7,321,000			
Prepaid expens	es and other current assets	4,481,000		1	
Deferred incom	e taxes	17,445,000			
Income taxes receivable		2,415,000			
	Total current assets	68,786,000			
Facilities and ed accumulated de \$143,793, resp	preciation of \$39,123 and	143,625,000	143,625,000		

http://www.sec.gov/Archives/edgar/data/1500861/000126246313000255/ozst-20131231.xml

Slicers (applies to each fact value in each table cell)

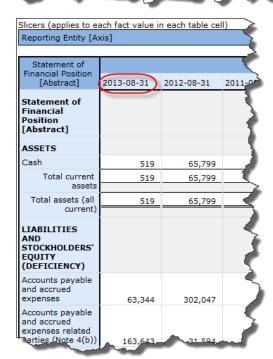
Reporting Entity [Axis]	0001500861 (http://www.sec.gov/CIK)
-------------------------	-------------------------------------

		Period [Axis]	
Statement of Financial Position [Abstract]	2012-12-31	2011-12-31	2010-12-31
Statement of Financial Position [Abstract]			
ASSETS			
Current Assets:			
Cash	xsi:nil	xsi:nil	
Total Current Assets	xsi:nil	xsi:nil	
Total Assets	0	0	
LIABILITIES AND STOCKHOLDERS' DEFICIT			
Current Liabilities:			
Accrued expenses	5,500	xsi:nil	
Due to related party	68,037	47,150	
Total Current Liabilities	73,537	47,150	
Total Liabilities	73,537	47,150	
Stockholders' Deficit			
Preferred stock	xsi:nil	xsi:nil	
Common stock	1,000	1,000	
Deficit accumulated during development stage	(74,537)	(48,150)	
Total Stockholders' Deficit	(73,537)	(47,150)	(4,457)
Total Liabilities and Stockholders' Deficit	0	0	

#27: Panex Resources Inc.

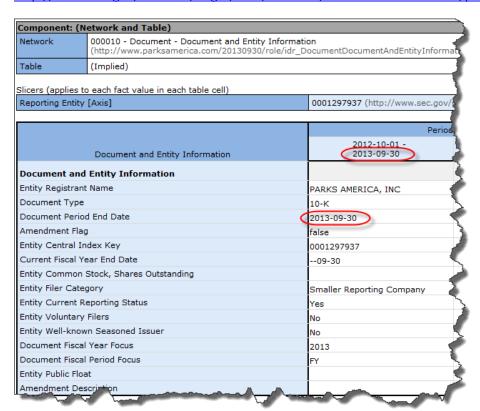
http://www.sec.gov/Archives/edgar/data/1345756/000135448813005958/dbgf-20130831.xml

Component	: (Network and Table)			
Network		0001 - Document - Document and Entity Information (http://panexresources.com/role/DocumentAndEntityInformation)		
Table	(Implied)			
Slicers (appli	ies to each fact value in each table cell)			
Reporting E	•	0001345756 (http://www.		
	Document And Entity Information	2012-09-01 - 2013-08-31		
	·	(202 00 01)		
	And Entity Information			
Entity Regist		Panex Resources Inc.		
	al Index Key	0001345756		
Document T	**	10-K		
Document P	eriod End Date	2013-08-30		
Amendment	: Flag	false		
Current Fisc	al Year End Date	08-31		
Is Entity a V	Vell-known Seasoned Issuer?	No a		
Is Entity a V	oluntary Filer?	No		
Is Entity's R	eporting Status Current?	Yes		
Entity Filer (Category	Smaller Reporting Company		
Entity Public	Float			
Entity Comn	non Stock, Shares Outstanding			
Document F	iscal Period Focus	FY		
Document E	iscal Year Focus	2013		



#28: PARKS AMERICA, INC

http://www.sec.gov/Archives/edgar/data/1297937/000107878213002474/prka-20130930.xml



Component:	(Network and Table)			
Network	000020 - Statement - CONSOLIDATED BALANCE SHE (http://www.parksamerica.com/20130930/role/idr_Co		ANCESHEETS)	
Table	(Implied)	(Implied)		
Slicers (applie	es to each fact value in each table cell)			
Reporting En	·	0001297937 (http	://www.sec.gov/	
			[Axis]	
	ASSETS	2013-09-29	2012-09-30	
ASSETS				
Cash - unres	stricted	313,529	147,962	
Accounts rec	eivable	10,875	0	
Inventory.		146,972	147,792	
Prepaid expe	enses	68,995	44,808	
	Total current assets	540,371	340,562	
Droporty and	equipment, net	5.045.570	5 405 045	
		6,246,672	6,196,845	
Intangible as		179,553	5,097	
Other assets		8,500	8,500	
Total assets		6,975,096	6,551,004	

Document period end date does not match balance sheet date.

#29: PEREGRINE INDUSTRIES INC

http://www.sec.gov/Archives/edgar/data/1061164/000129534513000175/pgid-20130630.xml

Component: (N	Component: (Network and Table)						
	000020 - Statement - PEREGRINE INDUSTRIES, INC BALANCE SHEETS (http://pgid.com/20130630/role/idr_PEREGRINEINDUSTRIESINCBALANCESHEETS)						
Table Statement [Table]							

Slicers (applies to each fact value in each table cell)

	Period	d [Axis]
Statement [Line Items]	2013-06-30	2012-06-30
Current assets:		
Cash	0	0
Total current assets	0	0
Total Assets	0	0
LIABILITIES AND STOCKHOLDERS' DEFICIT		
Current Liabilities:		
Accounts payable - trade	0	8,446
Accrued interest expenses	73,125	49,725
Advances due to related party	224,196	145,500
Convertible notes, shareholders	195,000	195,000
Total current liabilities	492,321	203,671
Total liabilities	492,321	398,671
Stockholders' deficiency:		
Preferred stock	xsi:nil²	xsi:nil²
Common stock	52	52
Additional paid in capital	157,832	157,832
Accumulated deficit	(650,205)	(556,555)
Total Stockholders' Deficiency	(492,321)	(398,671)
Total Liabilities and Stockholders' Deficiency	0	0

#30: PETROSONIC ENERGY, INC.

http://www.sec.gov/Archives/edgar/data/1451654/000114420413052758/pson-20121231.xml

Con	Component: (Network and Table)								
Network		102 - Statement - CONSOLIDATED BALANCE SHEETS (http://www.pson.co.in/role/ConsolidatedBalanceSheets)							
Table		Statement [Table]							
#		Report Element Class	Period Type	Balance	Name				
1 5	Statement [T	[Table]			us-gaap:StatementTable				
2	Class of Sto	ck [Axis]	[Axis]			us-gaap:StatementClassOfStockAxis			
3	Class of Sto	ock [Domain]	[Member]			us-gaap:ClassOfStockDomain			
K	Scenario [A	xis]	[Axis]			us-gaap:StatementScenarioAxis			
5	Scenario, U	nspecified [Domain]	[Member]			us-gaap:ScenarioUnspecifiedDomain			
6	Successor	[Member]	[Member]			us-gaap:SuccessorMember			
V	Predecess	or [Member]	[Member]			us-gaap:PredecessorMember			
8	Statement [Line Items]	[Line Items]			us-gaap:StatementLineItems			
9	ASSETS		[Abstract]			us-gaap:AssetsAbstract			
100	C₃ A		[Concot]	Ar ⊃f	Dr it	us raap:Crith			

Component: (Net	work and Table)						
	102 - Statement - CONSOLIDATED BALANCE SHEETS (http://www.pson.co.in/role/ConsolidatedBalanceSheets)						
Table St	Statement [Table]						
Slicers (applies to e	ach fact value in e	ach table cell)					
Reporting Entity [A:		acii table celi)	0001451654 (http://w				
Class of Stock [Axi	s]				Class of Stock [Doma		
						Р	
		2012-12-31			2012-07-31		
		Scenario [Axis]			Scenario [Axis]		
Statement [L	ine Items]	Successor [Member]	Scenario, Unspecified [Domain]	Successor F [Member]		Predecess [Member]	
ASSETS							
Cash		1,200,676			7,136	11,44	
Receivables		106,666					
Prepaid expenses		7,929				,	
То	tal current assets	1,315,271					
Property and equip accumulated depre \$12,194 and \$-0-, I	ciation of	735,220	735,220			4	
	TOTAL ASSETS	2,050,491					
LIABILITIES AND STOCKHOLDERS'							
Accounts payable		21,099					
Accounts payable t	o related parties	6,782	6,782				
Accrued lightlities	-	112					

#31: PRUCO LIFE OF NEW JERSEY VARIABLE CONTRACT REAL PROPERTY ACC

http://www.sec.gov/Archives/edgar/data/829114/000119312513115138/cik829114-20121231.xml

C	Component: (Network and Table)				
r		000100 - Statement - Statements Of Net Assets (http://www.pruconj.variablerpa.com/role/StatementStatementsOfNetAssets)			
Т	able	(Implied)			

Slicers (applies to each fact value in each table cell)

Reporting Entity [Axis] 0000829114 (http://www.sec.gov/CIK)

			Period [Axis]
Statements Of Net Assets [Abstract]	2012-12-31	2011-12-31	2010-12-31
Statements Of Net Assets [Abstract]			
ASSETS			
Investment in The Prudential Variable Contract Real Property Partnership	7,966,460	7,656,524	
Net Assets			7,285,446
NET ASSETS, representing:			
Equity of contract owners	6,201,403	5,994,171	
Equity of Pruco Life Insurance Company Of New Jersey	1,765,057	1,662,353	
Net Assets			7,285,446
Units outstanding	2,688,624	2,745,531	
Portfolio shares held	231,007	237,237	
Portfolio net asset value per share	34.49	32.27	

Did not report facts. Also, used "us-gaap:AssetsNet" to express both Assets and Net Assets.

#32: PRUCO LIFE VARIABLE CONTRACT REAL PROPERTY ACCOUNT

http://www.sec.gov/Archives/edgar/data/801348/000119312513115249/cik801348-20121231.xml

Component: (Network and Table)				
Network 000100 - Statement - Statements Of Net Assets (http://www.pruco.variablerpa.com/role/StatementsOfNetAssets)				
Table	(Implied)			

Slicers (applies to each fact value in each table cell)

Reporting Entity [Axis] 0000801348 (http://www.sec.gov/CIK)

	Period [Axis]			
Statements Of Net Assets [Abstract]	2012-12-31	2011-12-31	2010-12-31	2009-12-31
Statements Of Net Assets [Abstract]				
ASSETS				
Investment in The Prudential Variable Contract Real Property Partnership	96,815,891	93,491,282		
Net Assets			90,195,199	91,924,435
NET ASSETS, representing:				
Equity of contract owners	71,084,830	69,236,373		
Equity of The Pruco Life Insurance Company	25,731,061	24,254,909		
Net Assets			90,195,199	91,924,435
Units outstanding	33,007,302	33,860,393		
Portfolio shares held	2,807,408	2,896,826		
Portfolio net asset value per share	34.49	32.27		

#33: PRUDENTIAL VARIABLE CONTRACT REAL PROPERTY ACCOUNT

http://www.sec.gov/Archives/edgar/data/846581/000119312513114570/cik846581-20121231.xml

Component: (Network and Table)					
	000100 - Statement - Statements Of Net Assets (http://www.prudential.variablerpa.com/role/StatementStatementsOfNetAssets)				
Table	(Implied)				

Slicers (applies to each fact value in each table cell)

			Period (
Statements Of Net Assets [Abstract]		2012-12-31	2011-12-31
Statements Of Net Assets [Abstract]			
ASSETS			
Investment in The Prudential Variable Contract Real Proper	erty	73,974,319	71,040,873
	Net Assets	73,974,319	71,040,873
NET ASSETS, representing:			
Equity of contract owners		58,481,042	55,564,740
Equity of The Prudential Insurance Company of America		15,493,277	15,476,133
	Net Assets	73,974,319	71,040,873
Units outstanding		29,528,827	30,072,478
Portfolio shares held		2,145,062	2,201,200
Portfolio net asset value per share		34.49	32.27

#34: REALMARK PROPERTY INVESTORS LTD PARTNERSHIP V

http://www.sec.gov/Archives/edgar/data/790067/000109991013000075/rmpv-20121231.xml

Component	: (Network and Table)	
Network	0001 - Document - Document and Entity Inf (http://realmarkproperty.com/role/Docume	
Table	(Implied)	
Slicers (applie	es to each fact value in each table cell)	,
Reporting En	ntity [Axis]	0000790067 (http://www.sec.gd
		Period [Axis]
	Document And Entity Information	2012-01-01 - 2012-12-31
Document A	And Entity Information	
Entity Regist	rant Name	REALMARK PROPERTY INVESTOR LTD PARTNERSHIP V
Entity Centra	al Index Key	0000790067
Document Ty	уре	10-K
Document Pe	eriod End Date	2013-12-31
Amendment	Flag	false
Current Fisca	al Year End Date	12-31
Is Entity a W	/ell-known Seasoned Issuer?	No
Is Entity a V	oluntary Filer?	No
Is Entity's Re	eporting Status Current?	Yes
Entity Filer C	Category	Smaller Reporting Company
Entity Public	Float	
Entity Comm	non Stock, Shares Outstanding	
Document Fi	scal Period Focus	FY
- Commence	Facus	The second second
Component:	(Network and Table)	
Network	0002 - Statement - Consolidated Balance She (http://realmarkproperty.com/role/BalanceSh	
Table	(Implied)	

Network	0002 - Statement - Consolidated Balance Sheets (http://realmarkproperty.com/role/BalanceSheets)		
Table	(Implied)		
	(
	es to each fact value in each table cell)		
Reporting En	tity [Axis]	0000790067 (http	://www.sec.gov/
		Period	[Axis]
	Statement of Financial Position [Abstract]	2012-12-31	2011-12-31
Statement (of Financial Position [Abstract]		
Assets			
Property ar	nd equipment, at cost:		
Land and imp		299,744	299,744
Buildings and	d improvements	2,016,446	1,970,122
	Gross Property and equipment	2,316,190	2,269,866
Less accumu	lated depreciation	(1,678,620)	(1,595,874)
	Net property and equipment	637,570	673,992
Cash		236	810
Accounts rec	eivable, net	1,927	2,173
Other assets		6,549	3,512
	Total assets	646,282	680,487

#35: Resolute Forest Products Inc.

http://www.sec.gov/Archives/edgar/data/1393066/000119312513087936/rfp-20121231.xml

Con	imponent: (Network and Table)							
Net	work 1007 - Statement - CONSOLIDATED BALANCE SHEETS (http://www.resolutefp.com/taxonomy/role/StatementOfFinancialPositionClassified)							
Table Statement [Table]								
		Report						
#	Label	Element Class	Period Type	Balance	Name			
1	Statement [Table]	[Table]			us-gaap:StatementTable			
2	Legal Entity [Axis]	[Axis]			dei:LegalEntityAxis			
3	Entity [Domain]	[Member]			dei:EntityDomain			
4	Statement Scenario [Axis]	[Axis]			us-gaap:StatementScenarioAxis			
6	Scenario Unspecified [Domain]	[Member]			us-gaap:ScenarioUnspecifiedDomain			
6	Successor [Member]	[Member]			us-gaap:SuccessorMember			
7	Statement [Line Items]	[Line Items]			us-gaap:StatementLineItems			
d	Ass	「Abstr 1			us rap:As rsAbst +			

Network	(Network and Table) 1007 - Statement - CONSOLIDATED BALANCE SHEE	TC:					
NECWORK	(http://www.resolutefp.com/taxonomy/role/StatementOfFinancialPositionClassified)						
Table	Statement [Table]						
Slicers (applie	es to each fact value in each table cell)						
Reporting En	tity [Axis]	0001393066 (h	ttp://www.sec.				
Legal Entity [Axis]	Entity [Domain]]				
		•					
		2012-1	2-31				
		Statement So	cenario [Axis]				
		Successor [Member]	Scenario Unspecified [Domain]				
	Statement [Line Items]	[Member]	[Domain]				
Assets							
Current ass	ets:						
Cash and cas	sh equivalents	263,000,000					
Accounts re	eceivable, net:						
Trade		576,000,000					
Other		121,000,000					
Inventories,	net	545,000,000					
Assets held f							
Deferred inco	ome tax assets	56,000,000					
Other curren		58,000,000					
	Total current assets	1,619,000,000					
Fixed assets,	net	2,440,000,000					
Amortizable i	intangible assets, net	69,000,000					

#36: RJS Development, Inc.

http://www.sec.gov/Archives/edgar/data/1373149/000119380513000977/fil-20121231.xml

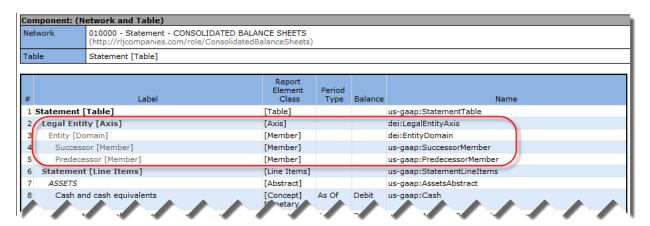
Network	: (Network and Table) 0001 - Document - Document and Entity Info					
Network	(http://rjsdevelopmentinc.com/role/DocumentAndEntityInformation)					
Table	(Implied)					
Slicers (appli	es to each fact value in each table cell)	•				
Reporting Entity [Axis]		0001373149 (http://www.sec.gov/C				
		Period [
	Document And Entity Information	2012-01-01 - 2012-12-31				
	·	2012 12 31				
Document	And Entity Information					
Entity Regist	rant Name	RJS Development, Inc.				
Entity Centra	al Index Key	0001373149				
Document T	уре	10-K				
Document Pe	eriod End Date	2013-12-31				
Amendment	Flag	false				
Current Fisca	al Year End Date	12-31				
Is Entity a W	/ell-known Seasoned Issuer?	No				
Is Entity a V	oluntary Filer?	No				
Is Entity's Re	eporting Status Current?	Yes				
Entity Filer C	Category	Smaller Reporting Company				
Entity Public	Float					
Entity Comm	non Stock, Shares Outstanding					
Document Fi	scal Period Focus	FY				
Document Fi	scal Year Focus	2012				

	Period [Axis]			
Statement of Financial Position [Abstract]	2012-12-31	2011-12-31	2010-12-31	
Statement of Financial Position [Abstract]				
Assets				
Current assets				
Cash	xsi:nil	xsi:nil		
Assets of discontinued operations	xsi:nil	26,416		
Total current assets	xsi:nil	26,416		
Property & equipment of discontinued operations, net of accumulated depreciation of \$8,474 and \$8,290, respectively	xsi:nil	184		
Total Assets	0	26,600		
Liabilities and Stockholders' Equity (Deficit)				
Current liabilities				
Due to Shareholders	31,042	xsi:nil		
Liabilities of discontinued operations	xsi:nil	13,817		
Total current liabilities	31,042	13,817		
Total liabilities	31,042	13,817		
Stockholders' Equity				
Common Stock, \$.01 par value, 75,000,000 shares authorized; 6,000,000 and 1,400,000 shares issued and outstanding, respectively	60,000	14,000		
Additional paid-in capital	(39,650)	(13,650)		
Accumulated Deficit	(51,392)	12,433		
Total stockholders' equity (deficit)	(31,042)	12,783	(18,903	
Total Liabilities and Stockholders' Equity (deficit)	0	26,600		

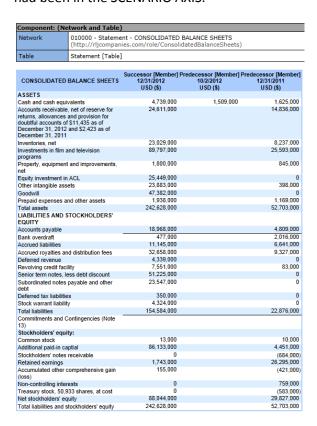
Interestingly, all these facts WOULD have been discovered had the proper date been used in the dei:DocumentPeriodEndDate.

#37: RLJ ENTERTAINMENT, INC.

http://www.sec.gov/Archives/edgar/data/1546381/000114036113016835/rlje-20121231.xml



Note that the successor and predecessor members are on the LEGAL ENTITY AXIS, in all prior filings they had been in the SCENARIO AXIS.

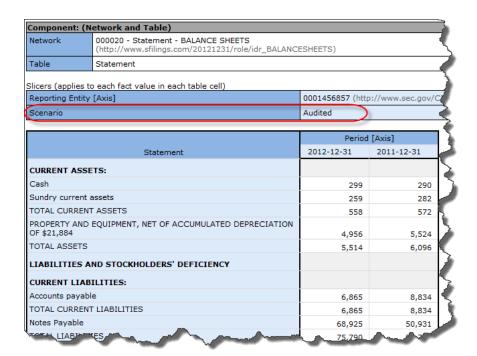


Note that this filing has an OPEN hypercube which causes rendering issues in some rendering engines.

#38: Securitas EDGAR Filings, Inc.

http://www.sec.gov/Archives/edgar/data/1456857/000135028413000004/srfc-20121231.xml

Netw		000020 - Statement - BALANCE SHEETS (http://www.sfilings.com/20121231/role/idr_BALANCESHEETS)						
Table	e Statement							
#	Label	Report Element Class	Period Type	Balance	Name			
1 5	tatement	[Table]			us-gaap:StatementTable			
7	Scenario	[Axis]			us-gaap:StatementScenarioAxis			
3	Scenario, Unspecified	[Member]			us-gaap:ScenarioUnspecifiedDomain			
t	Audited	[Member]			fil:AuditedMember			
5	Statement	[Line Items]			us-gaap:StatementLineItems			
6	CURRENT ASSETS:	[Abstract]			us-gaap:AssetsCurrentAbstract			
7	Cash	[Concept] Monetary	As Of	Debit	us-gaap:Cash			
8	Sundry current assets	[Concept] Monetary	As Of	Debit	us-gaap:OtherAssetsCurrent			
9	TOTAL CURRENT ASSETS	[Concept] Monetary	As Of	Debit	us-gaap:AssetsCurrent			
0	PROMERTY AND EQUIPMENT, NOT OF CITY	[Concept]	As Of	Debit	us-gain: Property Plant and Equipment Net			



Filer added the Axis "Scenario [Axis]" to the balance sheet and the extension concept "fil:AuditedMember". If the filer had added this extension concept as the FIRST (root) member, the ONLY member (note that the current root "us-gaap:ScenarioUnspecifiedDomain" is not used at all in this representation of the balance sheet); then the root entity would have been successfully discovered. But because it is a child of the dimension-default it made this information harder to read and interpret. This is a very good example of why useless root elements should not be provide.

#39: SOLARFLEX CORP

http://www.sec.gov/Archives/edgar/data/1494162/000129534513000024/sfex-20121231.xml

Component: (Network and Table)					
Network	000020 - Statement - Solaflex Corp Balance Sheets (http://www.sfex.com/20121231/role/idr_SolaflexCorpBalanceSheets)				
Table	Statement [Table]				

Slicers (applies to each fact value in each table cell)

Reporting Entity [Axis] 0001494162 (http://www.sec.gov/C

	Period	[Axis]
Statement [Line Items]	2012-12-31	2011-12-31
ASSETS		
Current assets:		
Cash and cash equivalents	0	562
Deferred offering costs	0	25,000
Total current assets	0	25,562
Total Assets	0	25,562
LIABILITIES AND STOCKHOLDERS' DEFICIENCY		
Current Liabilities:		
Accounts payable and accrued liabilities	19,476	25,091
Loans from related parties - directors and stockholders	67,431	54,977
Total current liabilities	86,907	80,068
Total liabilities	86,907	80,068
Stockholders' deficiency:		
Common stock	550 ¹	300 1
Additional paid in capital	49,750	0
(Deficit) accumulated during the development stage	(137,207)	(54,806)
Total stockholders' (deficit)	(86,907)	(54,506)
Total Liabilities and Stockholders' (Deficit)	0	25,562

#40: SOUTHERN STAR CENTRAL CORP

http://www.sec.gov/Archives/edgar/data/1260349/000126034913000008/ssc-20121231.xml

Model Structure

Component: (Network and Table)					
Network	1001000 - Statement - Southern Star Central Corp. and Subsidiaries - Consolidated Balance Sheets (http://www.southernstarcentralcorp.com/role/SouthernStarCentralCorpAndSubsidiariesConsolidatedBalanceSheets)				
Table	Statement				

#	Label	Report Element Class	Period Type	Balance	Name
1	Statement	[Table]			us-gaap:StatementTable
2	Regulatory Liability [Axis]	[Axis]			us-gaap:RegulatoryLiabilityAxis
3	Regulatory Liability [Domain]	[Member]			us-gaap:RegulatoryLiabilityDomain
4	Revenue Subject to Refund [Member]	[Member]			us-gaap:RevenueSubjectToRefundMember
5	Customer Receipts [Member]	[Member]			us-gaap:CustomerReceiptsMember
6	Major Customers [Axis]	[Axis]			us-gaap:MajorCustomersAxis
7	Name of Major Customer [Domain]	[Member]			us-gaap:NameOfMajorCustomerDomain
8	MGE [Domain] [Domain]	[Member]			ssc:MgeDomainDomain
9	KGS [Domain] [Domain]	[Member]			ssc:KgsDomainDomain
10	Scenario [Axis]	[Axis]			us-gaap:StatementScenarioAxis
11	Scenario, Unspecified [Domain]	[Member]			us-gaap:ScenarioUnspecifiedDomain
12	Successor [Member]	[Member]			us-gaap:SuccessorMember
13	Predecessor [Member]	[Member]			us-gaap:PredecessorMember
14	Statement	[Line Items]			us-gaap:StatementLineItems

Rendering										
Component: (N	etwork and	Table)								-
Network			uthern Star Cent entralcorp.com/						eets)	
Table	Statement									1
Slicers (applies to	each fact va	lue in each tal	ble cell)							
Reporting Entity			- 1	00	001260349 (ht	tp://www.sec.	gov/CIK)			
Regulatory Liabil	lity [Axis]			R	egulatory Liab	ility [Domain]				
							- 1 150 1			
		2012-12-31				2012-09-23	Period [Axis	2011-12-31		
		2012	-12-31			2012-09-23		2011-12-31		
	Major Customers [Axis]				Major Customers [Axis]			Major Customers [Ax		
	MGE KGS [Domain] [Domain] Name of Major Customer [Domain] [Domain]			Name of	Major Custome	er [Domain]	MGE [Domain] [Domain]	KGS [Domain] [Domain]	Name of	
	Scenario [Axis]	Scenario [Axis]	Scenario	[Axis]	Scenario [Axis]			Scenario [Axis]	Scenario [Axis]	Sce
Statement	Scenario, Unspecified [Domain]	Scenario, Unspecified [Domain]	Successor [Member]	Scenario, Unspecified [Domain]	Successor [Member]	Predecessor [Member]	Scenario, Unspecified [Domain]	Scenario, Unspecified [Domain]	Scenario, Unspecified [Domain]	Predecess [Membe
Current Assets:										•
Cash and cash equivalents			37,467,000		31,251,000	31,251,000				23,501,6
Receivables:										
Accounts Receivable, Net, Current	5,400,000	5,100,000	19,651,000					5,400,000	5,000,000	19,136,0
Income taxes	27.507000	2,223,000	1,068,000					5,.50,000	5,555,000	1,379,
Gas Balancing Asset (Liability)			8,075,098					L		0.844

Has a number of incorrect Axis, but the reason root entity was not discovered is the successor member.

#41: SOUTHERN UNION CO

http://www.sec.gov/Archives/edgar/data/203248/000020324813000014/sug-20121231.xml

Model Structure

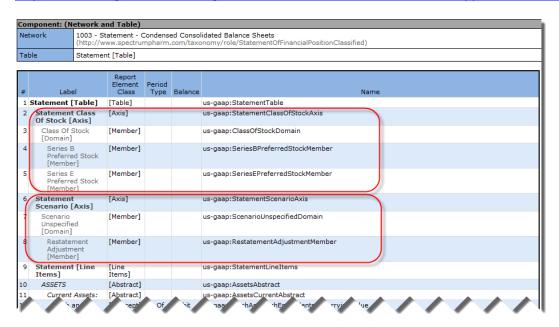
Component: (Network and Table)				
	1001000 - Statement - CONSOLIDATED BALANCE SHEETS (http://www.southernunionco.com/role/ConsolidatedBalanceSheets)			
Table	Statement [Table]			

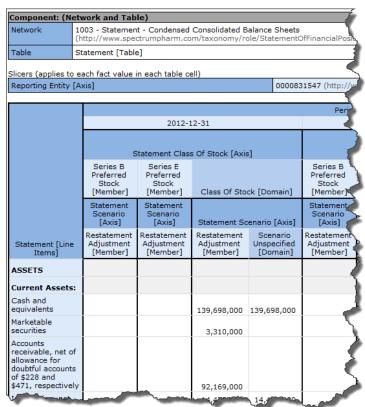
#	Label	Report Element Class	Period Type	Balance	Name
1 St	atement [Table]	[Table]			us-gaap:StatementTable
2 5	Scenario [Axis]	[Axis]			us-gaap:StatementScenarioAxis
3	Scenario, Unspecified [Domain]	[Member]			us-gaap:ScenarioUnspecifiedDomain
4	Successor [Member]	[Member]			us-gaap:SuccessorMember
5	Predecessor [Member]	[Member]			us-gaap:PredecessorMember
6 5	Statement [Line Items]	[Line Items]			us-gaap:StatementLineItems
7	ASSETS	[Abstract]			us-gaap:AssetsAbstract

Component	(Network and Table)							
Network		1001000 - Statement - CONSOLIDATED BALANCE SHEETS						
		(http://www.southernunionco.com/role/ConsolidatedBalanceSheets)						
Table	Statement [Table]	•						
	es to each fact value in each	ch table cell)		000000000000000000000000000000000000000	//	(12)		
Reporting En	tity [AXIS]		Į u	000203248 (nttp:	//www.sec.gov/CI	(K)		
					Period [Axis]			
		2012-12-31	2012-0	3-25	2011-12	2-31		
		Scenario [Axis]	Scenari	io [Axis]	Scenario [Axis]			
						Scenario,		
State	ment [Line Items]	Successor [Member]	Successor [Member]	Predecessor [Member]	Predecessor [Member]	Unspecified [Domain]		
ASSETS						4		
ASSETS								
Current ass						'		
Cash and cas	sh equivalents	49,000,000			24,000,000			
Accounts rec	·	155,000,000			271,000,000			
Accounts rec	eivable - affiliates	72,000,000			10,000,000			
Inventories		163,000,000			204,000,000	204,000,00		
Deferred nat	ural gas purchases	0			51,000,000			
Natural gas i	mbalances - receivable	11,000,000			55,000,000	*		
Assets Held-f	for-sale, Current	184,000,000			0			
Prepayments	and other assets	120,000,000			43,000,000	1		
	Total current assets	754,000,000			658,000,000			
Property, p	lant and equipment:							
Plant in servi		5,491,000,000			7,196,000,000	•		
Construction	work in progress	272,000,000			.104,000,000	4		

#42: SPECTRUM PHARMACEUTICALS INC

http://www.sec.gov/Archives/edgar/data/831547/000119312513464136/sppi-20121231.xml





Use of the "Restatement Adjustment [Member]" on the balance sheet causes the root entity information to not be decipherable.

#43: SRA INTERNATIONAL, INC.

http://www.sec.gov/Archives/edgar/data/906192/000114420413044181/srx-20130630.xml

Network	102 - Statement - CONSOLIDA (http://www.sra.com/role/Cons				
Table Statement [Table]					
#	Label	Report Element Class	Period Type	Balance	Name
1 Statemen	t [Table]	[Table]			us-gaap:StatementTable
2 Scenario	o [Axis]	[Axis]			us-gaap:StatementScenarioAxis
3 Scenari	io, Unspecified [Domain]	[Member]			us-gaap:ScenarioUnspecifiedDomain
4 Succe	essor [Member]	[Member]			us-gaap:SuccessorMember
5 Stateme	ent [Line Items]	[Line Items]			us-gaap:StatementLineItems
6 ASSETS	;	[Abstract]			us-gaap:AssetsAbstract
7 Cash	and cash equivalents	[Concept] Monetary	As Of	Debit	us-gaap:CashAndCashEquivalentsAtCarryingValue
8 Restri	icted cash	[Concept] Monetary	As Of	Debit	us-gaap:RestrictedCashAndCashEquivalentsAtCarryingValue
9 April	unts remivable met	Concept	As 🐣	De ^{l/*t}	us haap:AcchuntsRed ivable MtCurren

Component:	(Network and Table)			
Network	102 - Statement - CONSOLIDATED E (http://www.sra.com/role/Consolidat			3
Table	Statement [Table]			4
Slicers (annlie	s to each fact value in each table cell)			1
Reporting Ent	•	C	0000906192 (http	://
				7
				-
		2013-0	6-30	
		Scenari	o [Axis]	Γ
	Statement [Line Items]	Successor [Member]	Scenario, Unspecified [Domain]	
ASSETS				Ī
Cash and cas	sh equivalents	5,050,000		Ē
Restricted cas	sh	1,389,000		Ĺ
Accounts rece	eivable, net	267,476,000	267,476,000	
Prepaid expe	nses and other	15,422,000		ļ
Deferred inco	ome taxes	4,371,000		Ļ
Current asset	ts of discontinued operations	0		L
	Total current assets	293,708,000		Ļ
Property and	equipment, net	24,811,000		İ
Goodwill		787,760,000	787,760,000	Ĺ
Trade names		150,200,000		Ĺ
Identified inta	angibles, net	327,922,000	327,922,000	Г
Other long-te	rm assets	42,552,000		L
	Total assets	1,626,953,000		
	- A			1

#44: SYCAMORE NETWORKS INC

http://www.sec.gov/Archives/edgar/data/1092367/000119312513403928/scmr-20130731.xml

Network	101 - Document - Document and Entit (http://www.sycamorenet.com/taxono			1)	
Table	Entities [Table]				
Slicere (applie	es to each fact value in each table cell)				
Reporting En	es to each fact value in each table cell)		0001092367 (http://www	w.sec.aov/C	
Legal Entity [Entity [Domain]		
				Pe	
	Document Information [Line Items]		2012-08-01 - 2013-07-31	201	
Document Ty	уре	10-K		4	
Amendment	Flag	false			
Document Pe	eriod End Date	2013-0	07-31	ì	
Document Fis	scal Year Focus	2013			
Document Fis	scal Period Focus	FY			
Trading Sym	bol	SCMR		4	
Entity Regist	rant Name	SYCAM	MORE NETWORKS INC		
Entity Centra	l Index Key	0001092367			
Current Fisca	al Year End Date	07-3	1		
Entity Well-known Seasoned Issuer		No			
Entity Current Reporting Status		Yes			
Entity Volunt	ary Filers	No			
Entity Filer C	ategory	Smalle	er Reporting Company	1	
California Carran	on Stock, Shares Outstanding				

Slicers (applies to each fact value in each table cell)	0001000307 (. / /
Reporting Entity [Axis]	0001092367 (http	://www.sec.go
Legal Entity [Axis]	Entity [Domain]	
		Period [Axis]
Statement [Line Items]	2013-03-23	2012-07-31
ASSETS		•
Current assets:		
Cash and cash equivalents	19,824,000	136,654,00
Short-term investments		234,965,00
Accounts receivable, net of allowance for doubtful accounts of \$42 at July 31, 2012		7,785,00
Inventories, net		8,469,00
Prepaid expenses and other current assets		1,589,0
Total current assets		389,462,00
Property and equipment, net		4,276,00
Long-term investments		67,774,00
Other assets		422,00
Total assets		461,934,0
LIABILITIES AND STOCKHOLDERS' EQUITY		4
Current liabilities:		•
Accounts payable		1,432,0
Accrued compensation		2,836,0
Accrued		100

Balance sheet dates don't match.

#45: Teleconnect Inc.

http://www.sec.gov/Archives/edgar/data/1101688/000072174813000966/tlco-20130930.xml

Network 00000002 - Statement - Balance Sheets (http://TLCO/role/BalanceSheets)					
Гable	Statement [Table]				
#	Label	Report Element Class	Period Type	Balance	Name
1 Statemen	t [Table]	[Table]			us-gaap:StatementTable
2 Legal Er	itity [Axis]	[Axis]			dei:LegalEntityAxis
3 Entity [Domain]	[Member]			dei:EntityDomain
4 Teleco	onnect	[Member]			TLCO:TeleconnectMember
5 Stateme	nt [Line Items]	[Line Items]			us-gaap:StatementLineItems
6 ASSETS		[Abstract]			us-gaap:AssetsAbstract
7 CURR	ENT ASSETS:	[Abstract]			us-gaap:AssetsCurrentAbstract
8 Cash	and cash equivalents	[Concept] Monetary	As Of	Debit	us-gaap:CashAndCashEquivalentsAtCarryingValue

Component	: (Network and Table)		١
Network	00000002 - Statement - Balance Sheets (http://TLCO/role/BalanceSheets)		
Table	Statement [Table]		:
Slicers (applie	es to each fact value in each table cell)		
Reporting En		0001101688 (http	p://www.sec.gov/C
Legal Entity	[Axis]	Teleconnect	
			Period
	Statement [Line Items]	2013-09-30	2012-09-30
ASSETS			
CURRENT A	SSETS:		
Cash and ca	sh equivalents	83,886	38,067
Accounts red	ceivable - trade	36,373	29,187
Other receiv	ables - related party	155,929	xsi:nil
	rork in process (net of reserve for slow moving \$186,851 and \$132,258 at September 30, 2013 and tively)	65,460	212,281
Prepaid taxe	s	25,528	28,931
Prepaid expe	enses	33,249	50,363
	Total current assets	400,425	358,829
PROPERTY A	ND EQUIPMENT, NET	1,587,033	2,419,386
OTHER ASS	ETS:		3
Due fi Gi	A visit in a second warmen and	Land Control	The state of the s

For some reason the filer created a Member of the Legal Entity [Axis] "Teleconnect". If they would have used this as the root element (dimension-default), root entity would have been discovered. It seems incorrect to create this member.

#46: THUNDER MOUNTAIN GOLD INC

http://www.sec.gov/Archives/edgar/data/711034/000105291813000107/thmg-20131231.xml

Network	000010 - Document - Document and Entity Information (http://www.thundermountaingold.com/20131231/role/idr_DocumentDocumentAndEntityInf								
Table	(Implied)								
Clicara (applia	s to each fact value in each table cell)								
Reporting Ent	•	0000711034 (http://w	ww.sec.gov/C						
,									
			Peri						
	Document and Entity Information	2013-01-01 - 2013-12-31	201						
Document a	nd Entity Information								
Entity Registr	ant Name	Thunder Mountain Gold Inc							
Document Ty	ре	10-K							
Document Pe	riod End Date	2013-12-31							
Amendment F	Flag	false							
Entity Central	Index Key	0000711034							
Current Fisca	l Year End Date	12-31							
Entity Filer Ca	ategory	Smaller Reporting Company							
Entity Curren	t Reporting Status	Yes	*						
Entity Volunta	ary Filers	No							
Entity Well-kr	nown Seasoned Issuer	No							
Document Fis	cal Year Focus	2013							
Document Fis	cal Period Focus	FY							
Entity Commo	on Stock, Shares Outstanding		1						

Compone	ent: (Network and Table)
Network	000020 - Statement - Thunder Mountain Gold, Inc. (An Exploration Stage Company) Consolidated { (http://www.thundermountaingold.com/20131231/role/idr_ThunderMountainGoldIncAnExplorationS
Table	Statement

Slicers (applies to each fact value in each table cell)	
Reporting Entity [Axis]	0000711034 (http://www.sec.gov/CI

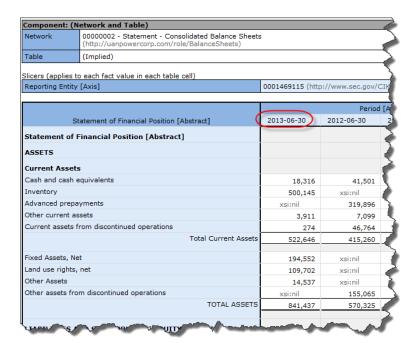
	Period	[Axis]
Statement	2012-12-31	2011-12-31
ASSETS		
Current assets:		
Cash and cash equivalents	166,505	83
Prepaid expenses and other assets	53,320	20,389
Deferred financing costs		91,283
Total current assets	219,825	111,755
Property, equipment and mining claims:		
South Mountain Mines property		357,497
Equipment, net of accumulated depreciation	109	10,851
Mining leaseholds		86,080
Total property, equipment and mining claims	109	454,428
Other assets:		
Investment in Owyhee Gold Trust LLC joint venture	479,477	
Deferred financing costs, net of accumulated amortization		47,087
Total other assets		47,087
Total assets	699,411	613,270

Balance sheet dates inconsistent.

#47: UAN Power Corp

http://www.sec.gov/Archives/edgar/data/1469115/000117152013000639/upow-20130630.xml

Component	: (Network and Table)								
Network		00000001 - Document - Document and Entity Information (http://uanpowercorp.com/role/DocumentAndEntityInformation)							
Table	(Implied)								
Slicers (appli	es to each fact value in each table cell)								
Reporting En	·	0001469115 (http://www.sec.gov/CIK)							
		Period [Axis							
	Document And Entity Information	2012 07 01 2013-06-30							
Document A	And Entity Information								
Entity Regist	rant Name	UAN Power Corp.							
Entity Centra	al Index Key	0001469115							
Document T	уре	10-K							
Document Pe	eriod End Date	2013-03-31							
Amendment	Flag	false							
Amendment	Description								
Current Fisca	al Year End Date	06-30							
Is Entity a W	/ell-known Seasoned Issuer?	No							
Is Entity a V	oluntary Filer?	No							
Is Entity's Re	eporting Status Current?	No							
Entity Filer C	Category	Smaller Reporting Company							
Entity Public	Float	0							
Entity Comm	non Stock, Shares Outstanding								
Document Fi	scal Period Focus	FY							
Document Fi	scal Year Focus	2013							



Current balance sheet date inconsistent with dei:DocumentPeriodEndDate

#48: Universal Business Payment Solutions Acquisition Corp

http://www.sec.gov/Archives/edgar/data/1507986/000114420413034771/ubps-20121231.xml

COII	nponent: (Network and	•					
Network 002 - Statement - CONSOLIDATED BALANCE SHEETS (http://www.ubpsac.com/role/ConsolidatedBalanceSheet)							
Tab	le Statement [1	Table]					
#	Label	Report Element Class	Period Type	Balance	Name		
1	Statement [Table]	[Table]			us-gaap:StatementTable		
2/	Scenario [Axis]	[Axis]			us-gaap:StatementScenarioAxis		
\$	Scenario, Unspecified [Domain]	[Member]			us-gaap:ScenarioUnspecifiedDomain		
4	Successor [Member]	[Member]			us-gaap:SuccessorMember		
4	Predecessor [Member]	[Member]			us-gaap:PredecessorMember		
6	Statement [Line Items]	[Line Items]			us-gaap:StatementLineItems		
7	ASSETS	[Abstract]			us-gaap:AssetsAbstract		
8	Cash and cash equivalents	[Concept] Monetary	As Of	Debit	us-gaap:CashAndCashEquivalentsAtCarryingValue		
9	Remicted and	Conce 1	As C	Debi	us-on:Rest +edCar ndCar quival +sAtCar ringVal		

Component: (N	etwork and 1	Table)					5				
Network	002 - Statement - CONSOLIDATED BALANCE SHEETS (http://www.ubpsac.com/role/ConsolidatedBalanceSheet)										
Table	Statement [Table]										
Slicers (applies to	each fact val	ue in each tab	le cell)				:				
Reporting Entity			,	0	001507986 (h	ttp://www.sec.g	gov/CIK)				
						Period [- 4				
	2012-1	.2-31	2012-12-28	2012-0	09-30	2011-12-31	201				
	Scenari	o [Axis]	Scenario [Axis]	Scenar	io [Axis]	Scenario [Axis]	Sce				
Statement [Line Items]	Successor [Member]	Scenario, Unspecified [Domain]	Predecessor [Member]	Successor [Member]	Scenario, Unspecified [Domain]	Predecessor [Member]	Success [Membe				
ASSETS											
Cash and cash equivalents	1,391,000		975,000	24,000		2,217,000	69,0				
Restricted cash	125,000			0		1,138,000					
Accounts receivable, less allowance for doubtful accounts	3,069,000			0		2,091,000					
Prepaid expenses and other current assets	747,000			0		207,000	1				
Current assets before funds held for client	5,332,000			24,000		5,653,000	69,00				
Funds held for clients	44,213,000			0		0					
current	~00,54E~~~			M.000.	-	5,653 000	100				

#49: VERSATECH USA

http://www.sec.gov/Archives/edgar/data/933954/000101905613000662/vrst-20121231.xml

Component: (N	Component: (Network and Table)							
Network 002 - Statement - Balance Sheets (http://www.e-versatech.com/role/BalanceSheets)								
Table	(Implied)							

Slicers (applies to each fact value in each table cell)	
Reporting Entity [Axis]	0000933954 (http://www.sec.gov/CIK)

		Period [Axis]	
Statement Of Financial Position [Abstract]	2012-12-31	2011-12-31	2010-12-31
Statement Of Financial Position [Abstract]			
ASSETS			
CURRENT ASSETS			
TOTAL ASSETS	xsi:nil	xsi:nil	
LIABILITITES AND SHAREHOLDERS' EQUITY			
CURRENT LIABILITIES			
Accrued expenses		30,000	
TOTAL CURRENT LIABILITIES		30,000	
STOCKHOLDERS' EQUITY			
Common stock, \$0.001 par value, authorized 75,000,000 shares; issued and outstanding 51,536,974 as at December 31, 2012 and 21,536,974 as at December 31, 2011	51,537	21,537	
Additional paid-in capital	11,152,411	11,152,411	
Treasury stock	(36,016)	(36,016)	
Retained Earnings	(11,187,932)	(11,167,932)	
TOTAL STOCKHOLDERS' EQUITY		(30,000)	xsi:nil
TOTAL LIABILITIES AND STOCKHOLDERS' EQUITY	xsi:nil	xsi:nil	

#50: WGL HOLDINGS INC

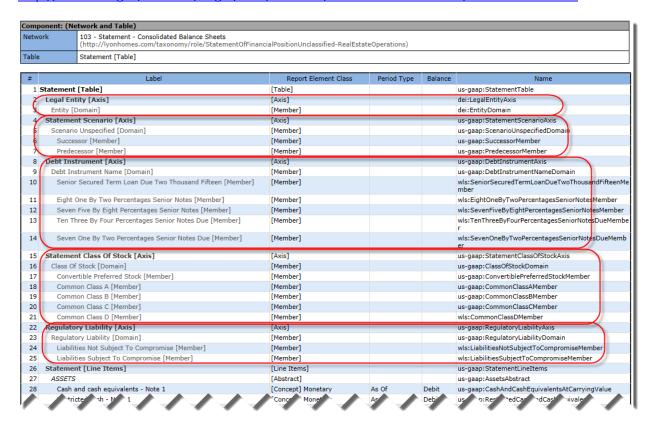
http://www.sec.gov/Archives/edgar/data/1103601/000119312513447277/wgl-20130930.xml

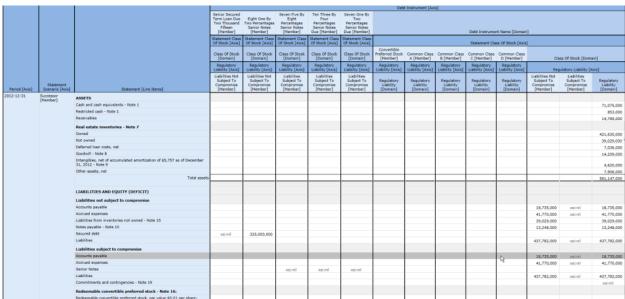
Con	nponent: (Network and Table)				
Net	work 010100 - Statement (http://wglholdings.d				alanceSheets)
Tab	le Statement [Table]				
#	Label	Report Element Class	Period Type	Balance	Name
1 5	Statement [Table]	[Table]			us-gaap:StatementTable
2	Legal Entity [Axis]	[Axis]			dei:LegalEntityAxis
3	Entity [Domain]	[Member]			dei:EntityDomain
4	WGL Holdings, Inc.	[Member]			us-gaap:ParentCompanyMember
5	Washington Gas Light Company	[Member]			us-gaap:SubsidiariesMember
6	Statement [Line Items]	[Line Items]			us-gaap:StatementLineItems
7	ASSETS	[Abstract]			us-gaap:AssetsAbstract
8	Property, Plant and Equipment	[Abstract]			us-gaap:PropertyPlantAndEquipmentNetAbstract
9	At original cost	[Concept] Monetary	As Of	Debit	us-gaap:PropertyPlantAndEquipmentGross
10	Accumulated depreciation 'amo 'tion	[Concept] netar	As Of	Credit	us- - ::Acc:

Component: (Ne	twork and Table)										
		100 - Statement - Consolidated Balance Sheets p://wglholdings.com/role/StatementConsolidatedBalanceSheets)									
Table	Statement [Table]	ement [Table]									
Slicers (applies to	each fact value in e	ach table cell)									
Reporting Entity [der table delly		0001103601 (htt	tp://www.sec.gov/	CIK)					
				'							
					Period [Axi	s]					
		2013-09-30			2012-09-30						
	l	Legal Entity [Axis]		L	egal Entity [Axis]						
Statement [Line Items]	WGL Holdings, Inc.	Washington Gas Light Company	Entity [Domain]	WGL Holdings, Inc.	Washington Gas Light Company	Entity [Domain					
ASSETS											
Property, Plant and Equipment											
At original cost	4,118,149,000	3,903,482,000		3,807,036,000	3,686,192,000						
Accumulated depreciation and amortization	(1,210,686,000)	(1,178,600,000)		(1,139,623,000)	(1,111,796,000)						
Net property, pla and equipme		2,724,882,000		2,667,413,000	2,574,396,000						
Current Assets											
Cash and cash equivalents	3,478,000	0		10,263,000	1,000						
Receivables											
Accounts receival	le 229,544,000	91,405,000		238,945,000	99,514,000						
Gas costs and other regulatory assets	10,825,000	10 25,000		40,835,000	40.835-000	-					

#51: WILLIAM LYON HOMES

http://www.sec.gov/Archives/edgar/data/1095996/000119312513110473/wls-20121231.xml





This is a very poor representation. But the reason the root entity is not discoverable is because of the successor member.

#52: WMI HOLDINGS CORP.

http://www.sec.gov/Archives/edgar/data/933136/000119312513110149/wmih-20121231.xml

Net		103 - Statement - CONSOLIDATED BALANCE SHEETS (http://www.wamu.com/taxonomy/role/StatementOfFinancialPositionUnclassified-DepositBasedOperations)						
Tab	le Statement [Table]							
#	Label	Report Element Class	Period Type	Balance	Name			
1 :	Statement [Table]	[Table]			us-gaap:StatementTable			
2	Legal Entity [Axis]	[Axis]			dei:LegalEntityAxis			
3	Entity [Domain]	[Member]			dei:EntityDomain			
4/	Statement Scenario [Axis]	[Axis]			us-gaap:StatementScenarioAxis			
5	Scenario Unspecified [Domain]	[Member]			us-gaap:ScenarioUnspecifiedDomain			
€	Successor [Member]	[Member]			us-gaap:SuccessorMember			
7	Predecessor [Member]	[Member]			us-gaap:PredecessorMember			
8	Statement [Line Items]	[Line Items]			us-gaap:StatementLineItems			
9	ASSETS	[Abstract]			us-gaap:AssetsAbstract			
10	Investments held in trust, at fair value:	[Abstract]			us-gaap:RestrictedCashAndInvestmentsCurrentAbstract			
11	Fixed-maturity securities	[Concept] Monetary	As Of	Debit	wmih:FixedMaturitySecuritiesHeldInTrustEstimatedFairValue			
12	Cash equivalents held in trust	[Concept] Monetary	As Of	Debit	wmih:CashEquivalentsHeldInTrust			

	Period [Axis]								
	2012-12	2-31		2012-03-19		2011-12-31		2010-12-31	2009-12-31
	Statement Scenario [Axis]		Stat	ement Scenario (A)	kis]	Statement Scenario [Axis]		Statement Scenario [Axis]	Statement Scenario [Axis]
Statement [Line Items]	Successor [Member]	Scenario Unspecified [Domain]	Successor [Member]	Predecessor [Member]	Scenario Unspecified [Domain]	Successor [Member]	Predecessor [Member]	Predecessor [Member]	Predecessor [Member]
ASSETS									
Investments held in trust, at fair value:									
Fixed-maturity securities	201,660,000	201,660,000					298,555,000		
Cash equivalents held in trust	17,019,000						33,458,000		
Total investments held in trust	218,679,000						332,013,000		
Cash and cash equivalents	16,761,000		82,014,000	82,014,000			7,642,000	1,938,000	1,302,000
Fixed-maturity securities, at fair value	75,809,000						5,490,000		
Restricted cash	25,169,000								
Accrued investment income	1,698,000						2,622,000		
Other assets	1,800,000						2,792,000		
Total assets	339,916,000						350,559,000		
LIABILITIES ANDSHAREHOLDERS' EQUITY									
Liabilities:									
Notes payable-principal	136,272,000								
Notes payable-interest	1,476,000								
Losses and loss adjustment reserves	82,524,000					142,119,000	142,119,000	190,036,000	256,426,000
Losses payable	2,140,000						5,923,000		
Unearned premiums	225,000						456,000		
Accrued ceding commissions	136,000						329,000		
Loss contract fair market value reserve	52,217,000	63,100,000	63,100,000		63,100,000				
Other liabilities	536,000						26,742,000		
Total liabilities	275,526,000						175,569,000		
Commitments and contingencies	xsi:nil						xsi:nil		

Appendix:

CIK	EntityRegistrantName	LinkToXBRLInstance
INC.		http://www.sec.gov/Archives/edgar/data/1444144/000107997413000184/accel- 20121231.xml
0001534629	Accelerated Acquisition XVII, Inc.	http://www.sec.gov/Archives/edgar/data/1534629/000107997413000817/aaxvii- 20130930.xml
0001542625	AERVISION HOLDINGS, INC.	http://www.sec.gov/Archives/edgar/data/1542625/000107997413000361/aaxxii- 20130331.xml
0000003952	ALLIED DEFENSE GROUP	http://www.sec.gov/Archives/edgar/data/3952/000119312513133946/adgi- 20121231.xml
0001566039	APEX 7, Inc.	http://www.sec.gov/Archives/edgar/data/1566039/000126246313000118/apex- 20121231.xml
0000935493	AZZURRA HOLDING CORP	http://www.sec.gov/Archives/edgar/data/935493/000141588913000512/azzurra- 20121231.xml
0000015511	BNSF RAILWAY CO	http://www.sec.gov/Archives/edgar/data/15511/000001551113000005/bni- 20121231.xml
	BURLINGTON NORTHERN SANTA FE, LLC	http://www.sec.gov/Archives/edgar/data/934612/000093461213000003/bni- 20121231.xml
0001557939	Centaur Guernsey L.P. Inc.	http://www.sec.gov/Archives/edgar/data/1557939/000155793913000004/kci- 20121231.xml
	China Herb Group Holdings Corp	http://www.sec.gov/Archives/edgar/data/1499785/000154972713000073/chgh- 20121231.xml
	Crescent Financial Bancshares, Inc.	http://www.sec.gov/Archives/edgar/data/1143921/000114392113000013/crfn- 20121231.xml
0000884363	Fona, Inc.	http://www.sec.gov/Archives/edgar/data/884363/000155335013000061/fnam- 20121231.xml
0001508363	Health in Harmony, Inc.	http://www.sec.gov/Archives/edgar/data/1508363/000114420413015010/hthh- 20121031.xml
0001527102	Home Treasure Finders, Inc.	http://www.sec.gov/Archives/edgar/data/1527102/000107997413000157/hmtf- 20121231.xml
	INFINITY REAL ESTATE HOLDINGS Corp	http://www.sec.gov/Archives/edgar/data/1534628/000107997413000816/aaxvi- 20130930.xml
0000353944	INTERNATIONAL GAME TECHNOLOGY	http://www.sec.gov/Archives/edgar/data/353944/000114036113044231/igt- 20130928.xml
0001140184	iPayment, Inc.	http://www.sec.gov/Archives/edgar/data/1140184/000136465213000008/ipmt- 20121231.xml
0000704051	LEGG MASON, INC.	http://www.sec.gov/Archives/edgar/data/704051/000070405113000094/lm- 20130331.xml
0001372336	LIBERTY ENERGY CORP.	http://www.sec.gov/Archives/edgar/data/1372336/000146970913000674/lbye- 20130731.xml
0001383875	LRI HOLDINGS, INC.	http://www.sec.gov/Archives/edgar/data/1383875/000138387513000023/lgns- 20130728.xml
0001510949	Malaysia Pro-Guardians Security Management Corp	http://www.sec.gov/Archives/edgar/data/1510949/000154972713000079/mpgs- 20121231.xml
0001052354	MAN AHL DIVERSIFIED I LP	http://www.sec.gov/Archives/edgar/data/1052354/000119312513136605/madl- 20121231.xml
0000066904	MISSISSIPPI POWER CO	http://www.sec.gov/Archives/edgar/data/66904/000006690413000007/so- 20121231.xml
0001508348	Nevada Health Scan, Inc.	http://www.sec.gov/Archives/edgar/data/1508348/000150441213000487/nhsi-

CIK	EntityRegistrantName	LinkToXBRLInstance				
		20130930.xml				
0001548621	NPC Restaurant Holdings, LLC	http://www.sec.gov/Archives/edgar/data/1548621/000154862113000005/npci- 20121225.xml				
0001500861	Oz Saferooms Technologies, Inc.	http://www.sec.gov/Archives/edgar/data/1500861/000126246313000255/ozst-20131231.xml				
0001345756	Panex Resources Inc.	http://www.sec.gov/Archives/edgar/data/1345756/000135448813005958/dbgf- 20130831.xml				
0001297937	PARKS AMERICA, INC	http://www.sec.gov/Archives/edgar/data/1297937/000107878213002474/prka- 20130930.xml				
0001061164	PEREGRINE INDUSTRIES INC	http://www.sec.gov/Archives/edgar/data/1061164/000129534513000175/pgid-20130630.xml				
0001451654	PETROSONIC ENERGY, INC.	http://www.sec.gov/Archives/edgar/data/1451654/000114420413052758/pson- 20121231.xml				
0000829114	PRUCO LIFE OF NEW JERSEY VARIABLE CONTRACT REAL PROPERTY ACC	http://www.sec.gov/Archives/edgar/data/829114/000119312513115138/cik829114- 20121231.xml				
0000801348	PRUCO LIFE VARIABLE CONTRACT REAL PROPERTY ACCOUNT	http://www.sec.gov/Archives/edgar/data/801348/000119312513115249/cik801348- 20121231.xml				
0000846581	PRUDENTIAL VARIABLE CONTRACT REAL PROPERTY ACCOUNT	http://www.sec.gov/Archives/edgar/data/846581/000119312513114570/cik846581- 20121231.xml				
0000790067	REALMARK PROPERTY INVESTORS LTD PARTNERSHIP V	http://www.sec.gov/Archives/edgar/data/790067/000109991013000075/rmpv- 20121231.xml				
0001393066	Resolute Forest Products Inc.	http://www.sec.gov/Archives/edgar/data/1393066/000119312513087936/rfp- 20121231.xml				
0001373149	RJS Development, Inc.	http://www.sec.gov/Archives/edgar/data/1373149/000119380513000977/fil- 20121231.xml				
0001546381	RLJ ENTERTAINMENT, INC.	http://www.sec.gov/Archives/edgar/data/1546381/000114036113016835/rlje- 20121231.xml				
0001456857	Securitas EDGAR Filings, Inc.	http://www.sec.gov/Archives/edgar/data/1456857/000135028413000004/srfc- 20121231.xml				
0001494162	SOLARFLEX CORP	http://www.sec.gov/Archives/edgar/data/1494162/000129534513000024/sfex- 20121231.xml				
0001260349	SOUTHERN STAR CENTRAL CORP	http://www.sec.gov/Archives/edgar/data/1260349/000126034913000008/ssc- 20121231.xml				
0000203248	SOUTHERN UNION CO	http://www.sec.gov/Archives/edgar/data/203248/000020324813000014/sug- 20121231.xml				
0000831547	SPECTRUM PHARMACEUTICALS INC	http://www.sec.gov/Archives/edgar/data/831547/000119312513464136/sppi- 20121231.xml				
0000906192	SRA INTERNATIONAL, INC.	http://www.sec.gov/Archives/edgar/data/906192/000114420413044181/srx- 20130630.xml				
0001092367	SYCAMORE NETWORKS	http://www.sec.gov/Archives/edgar/data/1092367/000119312513403928/scmr- 20130731.xml				
0001101688	Teleconnect Inc.	http://www.sec.gov/Archives/edgar/data/1101688/000072174813000966/tlco- 20130930.xml				
0000711034	THUNDER MOUNTAIN GOLD INC	http://www.sec.gov/Archives/edgar/data/711034/000105291813000107/thmg- 20131231.xml				
0001469115	UAN Power Corp	http://www.sec.gov/Archives/edgar/data/1469115/000117152013000639/upow-				

CIK	EntityRegistrantName	LinkToXBRLInstance
		20130630.xml
	Universal Business Payment Solutions Acquisition Corp	http://www.sec.gov/Archives/edgar/data/1507986/000114420413034771/ubps- 20121231.xml
0000933954	VERSATECH USA	http://www.sec.gov/Archives/edgar/data/933954/000101905613000662/vrst- 20121231.xml
0001103601	WGL HOLDINGS INC	http://www.sec.gov/Archives/edgar/data/1103601/000119312513447277/wgl- 20130930.xml
0001095996	WILLIAM LYON HOMES	http://www.sec.gov/Archives/edgar/data/1095996/000119312513110473/wls- 20121231.xml
0000933136	WMI HOLDINGS CORP.	http://www.sec.gov/Archives/edgar/data/933136/000119312513110149/wmih- 20121231.xml