Reference Implementation (Ideal) Financial Integrity

http://www.xbrlsite.com/US-GAAP-2011/ReferenceImplementation/2011-02-01/abc-20101231.xml

(http://www.xbrlsite.com/US-GAAP-2011/ReferenceImplementation/2011-02-01/Landing.html)

XBRL US Consistency Checks:

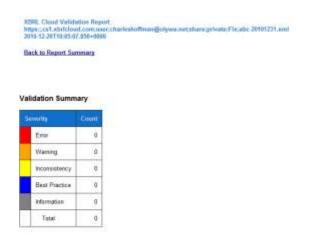
Passes all the XBRL US Consistency Suite tests, per Campbell Pryde (he ran this through the consistency suite for me)

As a demonstration, I created an XBRL Formula which checks to be sure that the authorized shares of common stock is greater than the issued and outstanding shares. See the validation results below.

| ID | Explaination |
|--|--|
| tock) | |
| ASSERTION_AuthorizedGreaterThanIssued_Consist ency | s \$v:VARIABLE_CommonStockSharesIssued < \$v:VARIABLE_CommonStockSharesAuthorized |
| Validation results: | |
| ASSERTION_AuthorizedGreaterThan(ssued_Consistency (evaluation 1) | satisfied The value of the element in your XBRL submission matches the expected result of the formula. |
| ASSERTION_AuthorizedGreaterThantsqued_Consistency (evaluation 2) | satisfied The value of the element in your XBRL submission matches the expected result of the formula. |

XBRL Cloud Validation:

This passes XBRL Cloud validation, 0 errors, warnings, inconsistencies, best practice, or information validation items.



No Validation Errors!

| General: |
|----------|
|----------|

Negated Labels question:

Uses the 2008 version of the negated labels.

http://www.xbrl.org/lrr/role/negated-2008-03-31.xsd

There is a newer version.

http://www.xbrl.org/lrr/role/negated-2009-12-16.xsd

Need to update to the new version.

Statement [Table]:

In this reference implementation, every [Table] is unique.

Extension concepts:

Not analyzed.

Expected concepts:

| Concept Name | Description | Count |
|--|--|-------|
| us-gaap:Assets | Expect on all balance sheets, should have a tree of roll ups | 2 |
| us-gaap:AssetsCurrent | Expect on all classified balance sheets | 2 |
| us-gaap:CashAndCashEquivalentsPeriodIncreaseDecrease | Expect on all cash flow statements | 2 |
| us- gaap:IncomeLossFromContinuingOperationsIncludingPortionAttributa bleToNoncontrollingInterest | Highly probable on income statement | 2 |
| us-gaap:LiabilitiesAndStockholdersEquity | Expect on all balance sheets, should have a tree of roll ups | 2 |
| us-gaap:LiabilitiesCurrent | Expect on all classified balance sheets | 2 |
| us-gaap:NetCashProvidedByUsedInFinancingActivities | Expect on all cash flow statements, should have tree of roll ups | 2 |
| us-gaap:NetCashProvidedByUsedInInvestingActivities | Expect on all cash flow statements, should have tree of roll ups | 2 |
| us-gaap:NetCashProvidedByUsedInOperatingActivities | Expect on all cash flow statements, should have tree of roll ups | 2 |
| us-gaap:NetIncomeLoss | Highly probable on income statement | 2 |
| us-gaap:OperatingExpenses | Highly probable on income statement | 2 |
| us-gaap:OperatingIncomeLoss | Highly probable on income statement | 2 |

| Concept Name | Description | Count |
|--|--|-------|
| | Highly probable on balance sheet, ties to statement of changes in equity | 3 |
| | Highly probable on income statement | 2 |
| gaap: Stockholders Equity Including Portion Attributable To Noncontrolling Including Including Portion Attributable To Noncontrolling Including In | Highly probable on balance sheet, ties to statement of changes in equity | 3 |

XBRL Formulas Added:

Added 25 XBRL Formulas to prove that computations which XBRL calculations cannot check are proven to be correct. Most of these are [Roll Forward]s or cross dimensional aggregations.

| ID | Explaination |
|---|--|
| on) | Explaination |
| ASSERTION_Concepts_Exist | {Put list of required concepts here} |
| ementOfFinancialPositionClassified) | (|
| | \$v:VARIABLE_Assets = \$v:VARIABLE_LiabilitiesAndStockholdersEquity |
| tock) | |
| ASSERTION_ClassesOf_CommonStock_Foots | \$v:VARIABLE_Total = sum(\$v:VARIABLE_Each) |
| tock) ASSERTION_ClassesOf_CommonStockSharesOutst anding_Foots | \$v:VARIABLE_Total = sum(\$v:VARIABLE_Each) |
| tock) ASSERTION_CommonStockSharesOutstanding_Reconciles | \$v:VARIABLE_BalanceStart + \$v:VARIABLE_Change = \$v:VARIABLE_BalanceEnd |
| Stock) | |
| ASSERTION_ClassesOf_PreferredStock_Foots | \$v:VARIABLE_Total = sum(\$v:VARIABLE_Each) |
| Stock) | |
| ${\tt ASSERTION_ClassesOf_PreferredStockSharesOutst} \\ {\tt anding_Foots} \\$ | \$v:VARIABLE_Total = sum(\$v:VARIABLE_Each) |
| Stock) ASSERTION_PreferredStockSharesOutstanding_Reconciles | \$v:VARIABLE_BalanceStart + \$v:VARIABLE_Change = \$v:VARIABLE_BalanceEnd |
| itock) | |
| ASSERTION_ClassesOf_TreasuryStock_Foots | \$v:VARIABLE_Total = sum(\$v:VARIABLE_Each) |
| ementOfCashFlowsIndirect) | |
| | \$v:VARIABLE_BalanceStart + \$v:VARIABLE_Change = \$v:VARIABLE_BalanceEnd |
| ssinEquity) ASSERTION_StockholdersEquityAttibutableToParent _Reconciles | \$v:VARIABLE_BalanceStart + \$v:VARIABLE_Change = \$v:VARIABLE_BalanceEnd |
| sInEquity) | |
| ASSERTION_PreferredStockValue_Reconciles | \$v:VARIABLE BalanceStart + \$v:VARIABLE Change = \$v:VARIABLE BalanceEnd |
| sInEquity) | |
| ASSERTION_CommonStockValue_Reconciles sInEquity) | \$v:VARIABLE_BalanceStart + \$v:VARIABLE_Change = \$v:VARIABLE_BalanceEnd |
| ASSERTION_AdditionalPaidInCapital_Reconciles | \$v:VARIABLE_BalanceStart + \$v:VARIABLE_Change = \$v:VARIABLE_BalanceEnd |
| sInEquity) | |
| ASSERTION_TreasuryStockValue_Reconciles | <pre>\$v:VARIABLE_BalanceStart + \$v:VARIABLE_Change = \$v:VARIABLE_BalanceEnd</pre> |
| :sInEquity) ASSERTION_RetainedEarningsAccumulatedDeficit_R econciles | \$v:VARIABLE_BalanceStart + \$v:VARIABLE_Change = \$v:VARIABLE_BalanceEnd |
| sInEquity) | |
| | \$v:VARIABLE_BalanceStart + \$v:VARIABLE_Change = \$v:VARIABLE_BalanceEnd |
| sInEquity) ASSERTION_TotalEquity_ParentPlusMinorityInterest | \$v:VARIABLE_BalanceStart + \$v:VARIABLE_Change = \$v:VARIABLE_BalanceEnd |
| _Reconciles | |
| quipmentDetail) ASSERTION_PropertyPlantAndEquipmentByType_Foots | \$v:VARIABLE_Total = sum(\$v:VARIABLE_Each) |
| crual) | |
| ASSERTION_LossContingencyAccrual_Reconciles | \$v:VARIABLE_BalanceStart + \$v:VARIABLE_Change = \$v:VARIABLE_BalanceEnd |
| ruments) | , |
| ASSERTION_LongTermDebtInstruments_Foots | \$v:VARIABLE_Total = sum(\$v:VARIABLE_Each) |
| actions) | |
| ASSERTION_NonmonetaryTransactionGainLossReco gnizedOnTransfer_Foots | \$v:VARIABLE_Total = sum(\$v:VARIABLE_Each) |
| actions) ASSERTION_NonmonetaryTransactionAmountOfBar terTransaction_Foots | \$v:VARIABLE_Total = sum(\$v:VARIABLE_Each) |
| ASSERTION_PriorPeriodAdjustments_Reconciles | \$v:VARIABLE_Restated = (\$v:VARIABLE_Origional + \$v:VARIABLE_Adjustment) |

Balance sheet:

CONSOLIDATED BALANCE SHEETS

- (1) All the computations add up (i.e. no calculation inconsistencies).
- (2) The balance sheet balances (i.e. us-gaap:Assets = us-gaap:LiabilitiesAndStockholdersEquity)
- (3) Equity accounts ties to statement of changes in equity without duplicating facts.
- (4) Line items tie to detailed disclosures (i.e. Inventories, PPE, etc)

ABC Company, Inc. December 31, ASSETS CURRENT ASSETS Cash and cash equivalents 11,000 10.000 Restricted cash 1,000 1.000 Short tem investments 1.000 1.000 Accounts receivable, not of allowance for doubtful accounts of \$1,000 and \$1,000 29,000 29 000 Inventories 4,000 4,000 Prepaid expenses 8.000 8.000 2,000 Other 2,000 Total current assets 16,000 16,000 NONCURRENT ASSETS Property, plant and equipment, net 9.006 9.000 Other noncurrent assets 82,000 82,000 91,000 91,000 Total noncurrent assets 147,000 147,000 Total assets LIABILITIES AND EQUITY 2010 2009 CURRENT LIABILITIES 7,000 7,000 Accounts payable and accrued expenses Current portion of long-term debt 22,000 22,000 26,000 26,000 Other Total current habilities 55,000 55,000 NONCURRENT LIABILITIES 1,000 1,000 Accounts payable and accrued expenses, noncurrent Long-term debt 19,000 19.000 Other noncurrent liabilities (1) 32,000 33,000 52,000 53,000 Total liabilities 107,000 108,000 Commitments and contingencies (Note G) STOCKHOLDERS EQUITY Preferred stock, Class A, \$1 per, 10,000 shares authorized, issued and outstanding, redemption abount \$5,000, liquidation preference \$10,000, conversion basis Tincidant cursus 5.000 57000 Preferred stock, Class B, \$1 par, 10,000 shares authorized, issued and outstanding, redesiption abount \$5,000, Equidation preference \$10,000, conversion basis Sollicitudin lacus. 5,500 Common stock, Class A, \$1 par, 60,000 shares authorized, 50,000 issued and outstanding; 10,000 10,000 conversion basis in Ullamoa er vel setticitatin lacus Common stock, Class B, \$1 par, 50,000 shares authorized, 40,000 issued and outstanding; conversion basis is Mauris tincidum cursus est 10.000 10.000 Additional paid in capital 1,000 1,000 Treasury stock, share value \$1, 10,000 shares, restrictions are Curaus est ullancorper vel solicitudin lacus (2,000)(2,000)Retained earnings 7,000 1,000 36,000 Stockholders' equity attributable to parent 36,000 Stockholders' equity attributable to noncontrolling interest 3,000 4,000 Stockholders' equity including portion attributable to noncontrolling interest 40,000 39,000 Total liabilities and stockholders' equity

Proves balance sheet balances:

| ASSERTION_AssetsEqualsLiabilitiesPlusEquity_Computes (evaluation 1) | satisfied | \$v/VARIABLE_Assets=147000 = \$v/VARIABLE_LiabilitiesAndStackholdersEquity=147000 |
|---|-----------|---|
| ASSERTION_AssetsEqualsLiabilitiesPlusEquity_Computes (evaluation 2) | satisfied | \$v:VARIABLE_Assets=147000 = \$v:VARIABLE_LiabilitiesAndStockholdersEquity=147000 |

Proves balance sheet foots:

| | Context <u>F-2010</u> (at 2010-12-31 for 0000000001) U-Monetary | (222 | |
|-------|---|-----------------------|-------|
| 11164 | us-gaap-Assets | D D -3 147,000 bot | h lok |
| | us-gaap:Assets us-gaap:AssetsCurrent | 1 D D -3 55,000 bot | |
| 87 | | 1 D D -3 11.000 inst | UK. |
| | us-gaap:CashAndCashEquivalentsAtCarryingValue | | - |
| 89 | us-gaap:RestrictedCashAndInvestmentsCurrent | 1 D D -3 1,000 inst | |
| 90 | us-geap:ShortTermInvestments | 1 D D -3 1,000 inst | |
| 91 | us-gaap:AccountsReceivableNetCurrent | 1 D D 3 29,000 inst | |
| 92 | us-gaap:InvertoryNet | 1 D D -3 4,000 inst | |
| 93 | us-geep:PrepaidExpenseCurrent | 1 D D -3 8,000 inst | |
| 94 | us-gaap:OtherAssetsCurrent | 1 D D 3 2,000 inst | |
| 95 | us-gasp:AssetsNoncurrent | 1 D D -3 91,000 bott | OK |
| 96 | us-geap:PropertyPlantAndEquipmentNet | 1 D D -3 9,000 inst | |
| 97 | us-gaap:OtherAssetsNonourrent | 1 D D -3 82,000 inst | - |
| 98 | us-gaap:LiabilitiesAndStockholdersEquity | C D -3 147,000 bot | - |
| 99 | us-gaap;Liabilities | 1 C D -3 107,000 bett | |
| 100 | us-gaap:LiabilitiesCurrent | 1 C D -3 55,000 bott | OK |
| 101 | us-gaap:AccountsPayableAndAccruedLisbilitiesCurrent | 1 C D -3 7,000 inst | |
| 102 | us-gaap;DebtCurrent | 1 C D -3 22,000 inst | |
| 103 | us-geap:OtherLiabilitiesCurrent | 1 C D -3 26,000 inst | |
| 104 | us-geap:DabiblesNoncurrent | 1 C D -3 S2,000 bet | OK |
| 105 | us-gaap:AccountsPayableAndAccruedLiabilitiesNoncurrent | 1 C D -3 1,000 inst | |
| 106 | us-geap:LongTermDebtAndCapitalLeaseObligations | 1 C D -3 19,000 inst | |
| 107 | us-gaap:OtherLiabilitiesNoncurrent | 1 C D -3 32,000 inst | |
| 108 | us-gaap:StockholdersEquityIndudingPortionAttributableToNoncontrollingInterest | 1 C D -3 40,000 bott | OK. |
| 109 | us-geap:StockholdersEquity | 1 C D -3 36,000 bott | CK |
| 110 | us-gaap;PreferredStockValue | 1 C O 3 10,000 inst | |
| 111 | us-gaap:CommonStockValue | 1 C D -3 20,000 inst | |
| 112 | us-gasp:AdditionalPaidInCapital | 1 C D -3 1,000 inst | 5 |
| 113 | us-gaap:TreasuryStockValue | +1 D D -3 2,000 inst | |
| 114 | us-gaap:RetainedEarningsAccumulatedDeficit | 1 C D -3 7,000 inst | |
| 115 | us-gase:NinontyInterest | 1 C D -3 4,000 inst | |

| 26 | U-Honelacy | | | |
|----|---|-----------------|--------|----|
| 27 | us-gaapiAssets | D D -3 147,00 | 0 both | OK |
| 28 | us-gaap:AssetsCurrent | 1 0 0 -3 56,00 | 0 both | CK |
| 29 | us-gaap: CashAndCashEquivalentsAtCarryingValue | 1 D D -3 10,00 | 0 inst | |
| 30 | us-gaap:RestrictedCashAndInvestmentsCurrent | 1 0 0 -3 1,00 | 0 inst | |
| 31 | us-geep:ShortTermInvestments | 1 D D -3 2,00 | 0 inst | |
| 32 | us-gaap) AccountsReceivableNetCurrent | 1 D D -3 29,00 | 0 inst | |
| 33 | us-gaap: Inventory Net | 1 0 0 -3 4,00 | 0 inst | |
| 34 | us-geap:PrepaidExpenseCurrent | 1 D D -3 8,00 | O inst | |
| 35 | us-gaapi OtherAssetsCurrent | 1 D D -3 2,00 | 0 inst | |
| 36 | us-geap:AssetsNoncurrect | 1 D D -3 95,00 | 0 both | OK |
| 37 | us-gaap: Property Plant And Equipment Net | 1 D D -3 9,00 | 0 Inst | |
| 30 | us-gaap: Other Assets Noncurrent | 1 D D -3 82,00 | 0 inst | |
| 39 | us-gaap:LiabilitiesAndStockholdersEquity | C D-3 147,00 | 0 both | ОК |
| 40 | us-gaapi Liabilities | 1 C D -3 108,00 | 0 both | OK |
| 41 | us-gaap:LiabilitiesCurrent | 1 C D -3 \$5,00 | 0 both | OK |
| 42 | us-gaap: Accounts Payable And Accrued Liabilities Current | 1 C D -3 7,00 | C Hist | 1 |
| 43 | us-gaapi DebtCurrent | 1 C D -3 22,00 | 0 inst | |
| 44 | us-gaap:OtherLiabilitiesCurrent | 1 C D -3 26,00 | 0 imst | |
| 45 | us-gaap LiabilitiesNoncurrent | 1 C D -3 53,00 | 0 both | OK |
| 46 | us-gaap: Accounts Payable And Accrued Liabilities Noncurrent | 1 0 0 -3 1,00 | 0 inst | |
| 47 | us-gaap:LongTermDebtAndCapitalLeaseObligations | 1 C D -3 19,00 | 6 inst | |
| 48 | us-gaeprOtherLiabilitiesNoncurrent | 1 C D -3 33,00 | 0 inst | |
| 49 | us-geap: StockholdersEquityIncludingPortionAttributableToNoncontrollingInterest | 1 C D -3 39,00 | 0 both | OK |
| 50 | us-gaap:StockholdersEquity | 1 C D -3 36,00 | 0 both | OK |
| 51 | us-gaap:PreferredStockValue | 1 C D -3 10,00 | 0 inst | |
| 52 | us-gasp: CommonStock/value | 1 C D -3 20,00 | 0 inst | |
| 53 | us-gaapi Additional Pakd In Capital | 1 C D -3 1,00 | 0 inst | |
| 14 | us-geep:TreasuryStockValue | -1 0 D-3 2,00 | 0 inst | |
| 55 | us-gaap:RetainedEarningsAccumulatedDeficit | 1 C D -3 7,00 | 0 inst | |
| 56 | us-gaep:MinorityInterest | 1 C D -3 3,00 | 0 inst | |

Firefox rendering:

104000 - Statement - Statement of Financial Position, Classified

IDENTIFIER:

0000000001 - HTTP://WWW.SEC.GOV/C ©

LEGAL ENTITY [AXIS]:

PARENT COMPANY [MEMBER] ©

REPORT DATE [AXIS]:

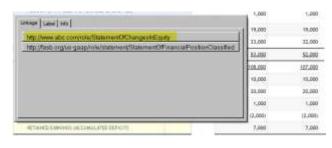
AS REPORTED FEBRUARY 12, 2011 [MEN ©

UNIT:

| NIT: USD | | | | • 0 |
|--|-------|------|---------------|-------------|
| | | DATE | 2009-12-31 | 2010-12-31 |
| ITEM | NOTES | | | |
| CASH AND CASH EQUIVALENTS, AT CARRYING VALUE | | | 10,000 | 11,0 |
| RESTRICTED CASH AND INVESTMENTS, CURRENT | | | 1,000 | 1,0 |
| SHORT-TERM INVESTMENTS | | | 2,000 | 1,0 |
| ACCOUNTS RECEIVABLE, NET, CURRENT | | | 29,000 | 29,0 |
| INVENTORY, NET | | | 4,000 | 4,0 |
| PREPAID EXPENSE, CURRENT | | | 8,000 | 8,0 |
| OTHER ASSETS, CURRENT | | | 2,000 | 2,0 |
| ASSETS, CURRENT, TOTAL | | | <u>56,000</u> | <u>56,0</u> |
| PROPERTY, PLANT AND EQUIPMENT, NET | | | 9,000 | 9,0 |
| OTHER ASSETS, NONCURRENT | | | 82,000 | 82,0 |
| ASSETS, NONCURRENT, TOTAL | | | 91,000 | 91,0 |
| ASSETS, TOTAL | | | 147,000 | 147,0 |
| ACCOUNTS PAYABLE AND ACCRUED LIABILITIES, CURRENT | | | 7,000 | 7,0 |
| DEBT, CURRENT | | | 22,000 | 22,0 |
| OTHER LIABILITIES, CURRENT | | | 26,000 | 26,0 |
| LIABILITIES, CURRENT, TOTAL | | | <u>55,000</u> | 55,0 |
| ACCOUNTS PAYABLE AND ACCRUED LIABILITIES, NONCURRENT | | | 1,000 | 1,0 |
| LONG-TERM DEBT AND CAPITAL LEASE OBLIGATIONS | | | 19,000 | 19,0 |
| OTHER LIABILITIES, NONCURRENT | | | 33,000 | 32,0 |
| LIABILITIES, NONCURRENT, TOTAL | | | <u>53,000</u> | 52,0 |
| LIABILITIES, TOTAL | | | 108,000 | 107,0 |
| PREFERRED STOCK, VALUE, ISSUED | | | 10,000 | 10,0 |
| COMMON STOCK, VALUE, ISSUED | | | 20,000 | 20,0 |
| ADDITIONAL PAID IN CAPITAL | | | 1,000 | 1,0 |
| TREASURY STOCK, VALUE | | | (2,000) | (2,00 |
| RETAINED EARNINGS (ACCUMULATED DEFICIT) | | | 7,000 | 7,0 |
| STOCKHOLDERS' EQUITY ATTRIBUTABLE TO PARENT, TOTAL | | | 36,000 | 36,0 |
| STOCKHOLDERS' EQUITY ATTRIBUTABLE TO NONCONTROLLING INTEREST | | | 3,000 | 4,0 |
| STOCKHOLDERS' EQUITY, INCLUDING PORTION ATTRIBUTABLE TO NONCONTROLLING INTEREST, TOTAL | | | 39,000 | 40,0 |
| IABILITIES AND STOCKHOLDERS' EQUITY, TOTAL | | | 147,000 | 147,0 |

Connections:





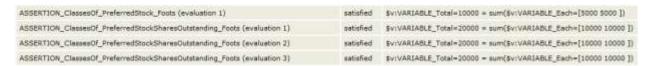


Balance sheet parenthetical:

Classes of preferred stock:



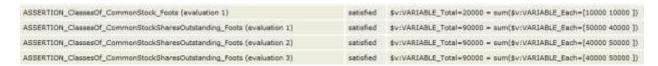
Proves classes of preferred stock foot (issued and outstanding shares):



Classes of common stock:



Proves classes of common stock foots (issued and outstanding shares):



Classes of treasury stock:



Proves classes of treasury stock foot:



Other balance sheet parenthetical:



Income Statement:

- (1) Computations foot correctly.
- (2) Ties to statement of changes in stockholders' equity.

CONSOLIDATED STATEMENT OF OPERATIONS ABC Company, Inc.
Year ended December 31, (dollars)

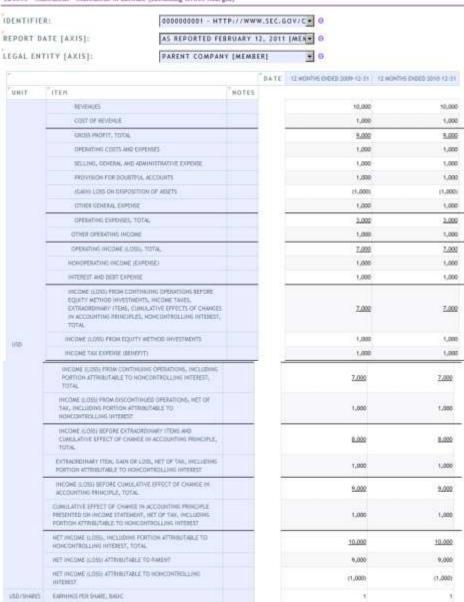
| | 2010 | 2009 |
|---|---------|---------|
| GROSS PROFIT | | |
| Revenues | 10,000 | 10,000 |
| Cost of revenues | 1,000 | 1,000 |
| Gross profit | 9,000 | 9,000 |
| OPERATING EXPENSES | | |
| | 1.000 | 1.000 |
| Operating costs and expenses | 1,000 | 1,000 |
| Selling, general and administrative expense Provision for doubtful accounts | 1,000 | 1,000 |
| Gain (loss) on disposal of assets | (1,000) | (1,000) |
| | 1,000 | 1,000 |
| Other general expenses Total operating expenses | 3,000 | 3,000 |
| | | |
| Other operating income | 1,000 | 1,000 |
| Operating income | 7,000 | 7,000 |
| Nonoperating income | 1.000 | 1.000 |
| Interest and debt expense | (1,000) | (1,000) |
| Income from continuing operations before equity method investments, income taxes, | (1,000) | (1,000) |
| extraordinary items, effects of accounting changes, and noncontrolling interests | 7,000 | 7,000 |
| Income from equity method investments | 1,000 | 1,000 |
| Income tax expense | (1,000) | (1,000) |
| Income from continuing operations including portion attributable to noncontrolling interests | 7,000 | 7,000 |
| | 7,000 | 7,000 |
| Income from discontinued operations, net of tax, including portion attributable to noncontrolling interests | 1,000 | 1,000 |
| Income before extraordinary items and cumulative effect of accounting changes | 8,000 | 8,000 |
| Extraordinary gain, net of tax, including portion attributable to noncontrolling interests | 1,000 | 1,000 |
| Income before cumulative effect of change in accounting principle | 9,000 | 9,000 |
| Cumulative effect of change in accounting principle, net of tax, including portion | 1,000 | 1,000 |
| attributable to noncontrolling interests | | |
| Net income including portion attributable to noncontrolling interest | 10,000 | 10,000 |
| | | |
| BREAKDOWN OF NET INCOME | | |
| Net income attributable to parent | 9,000 | 9,000 |
| Net income attributable to noncontrolling interest | 1,000 | 1,000 |
| Net income including portion attributable to noncontrolling interest | 10,000 | 10,000 |
| EARNINGS PER SHARE | | |
| Basic earnings per common share | 1.00 | 1.00 |
| | | |

Proves income statement foots:

| 143 | U-Monetary | | | | | | |
|-----|---|----|---|------|--------|------|-----|
| 144 | es-geap:ProfitLoss | | c | D -3 | 10,000 | both | ОК |
| 145 | us-gaap:CumulativeEffectOfChangeInAccountingPrinciplePresentedOnIncomeStatementNetOfTax | 1 | Ċ | D -3 | 1,000 | inst | 100 |
| 145 | us-gaap:IncomeLossBeforeCumulativeEffectOfChangeInAccountingPrinciple | 1 | C | 0 -3 | 9,000 | both | OK |
| 147 | us-gaap:ExtraordnaryDamNetOffax | 1 | C | 03 | 1,000 | inst | |
| 148 | us-gaap:IncomeLossBeforeExtraordinaryItemsAndCumulativeEffectOfChangeInAccountingPrinciple | İ | c | D -3 | 8,000 | both | OK |
| 149 | us-geep:IncomeLossFromContinuingOperationsIncludingPortionAttributableToNoncontrollingInterest | 1 | C | D-3 | 7,000 | both | OK |
| 190 | us-gaap:IncomeLossFromContinuingOperationsBeforeIncomeTaxesMinorityInterestAndIncomeLossFromEquityMethodInvestments | 1 | C | 0 -3 | 7,000 | bath | OK |
| 151 | us-gsapi@peratingIncomeLoss | 1 | C | D-3 | 7,000 | both | OK |
| 152 | us-gaap:GrossProfit | 1 | C | D-3 | 9,000 | both | CX |
| 153 | us-gaap:Revenues | 1 | C | 0.3 | 10,000 | inst | |
| 154 | us-gasp: CostOfRevenue | -1 | D | 0 -3 | 1,000 | inst | J |
| 155 | us-gaap:OperatingExpenses | -1 | D | 0.3 | 3,000 | bath | OK |
| 156 | us-gaap:OperatingCostsAndExpenses | 1 | 0 | D -3 | 1,000 | inst | |
| 157 | us-gaap:SellingGeneralAndAdministrativeExpense | 1 | D | 0 -3 | 1,000 | inst | |
| 158 | us-gaap:ProvisionForDoubtfulAccounts | 1 | D | D -3 | 1,000 | inst | |
| 159 | us-gaapi GainLossOnDispositionOfAssets | -1 | C | D -3 | 1,000 | inst | |
| 160 | us-gasp:OtherGeneralExpense | 1 | D | 0-3 | 1,000 | inst | |
| 161 | us-gaap:OtherOperatingIncome | 1 | C | D -3 | 1,000 | inst | |
| 162 | us-gasp:NonoperatingIncomeExpense | 1 | С | D -3 | 1,000 | inst | |
| 153 | us-geep:InterestAndDebtExpense | -1 | D | 0-3 | 1,000 | inst | |
| 164 | us-gaap:IncomeLossFromEquityNethodInvestments | 1 | C | D -3 | 1,000 | inst | |
| 165 | us-gaap:IncomeTaxExpenseBenefit | -1 | D | 0.3 | 1,000 | inst | |
| 156 | us-gaap:IncomeLossFromDiscontinuedOperationsNetOffax | 1 | C | 0.3 | 1,000 | inst | |

| IIV | Context <u>D-2009</u> [from 2009-01-01 to 2009-12-31 for 0000000001] | | | | | | |
|-----|---|----|----|------|--------|-------|----|
| 118 | U-Honelary | | | | | | |
| 119 | us-gaap:ProfitLoss | | C | D -3 | 10,000 | both | OK |
| 120 | us-gaap: CumulativeEffectOfChangeInAccountingPrinciplePresentedOnIncomeStatementNetOfTax | 1 | C | D-3 | 1,000 | inst. | |
| 121 | us-gaap: IncomeLessBeforeCumulativeEffectOfChangeInAccountingPrinciple | 1 | c | D -3 | 9,000 | bath | OK |
| 122 | us-gaapi Extraordinary Item Net Of Tax | 1 | C | D -3 | 1,000 | inst | |
| 123 | us-gasp:IncomeLossBeforeExtraordinaryItemsAndCumulativeEffectOfChangeInAccountingPrinciple | 1 | C | D-3 | 8,000 | both | OK |
| 124 | us-gaap:IncomeLossFromContinuingOperationsIncludingPortionAttributableToNoncontrollingInterest | 1 | C | D -3 | 7,000 | both | OK |
| 125 | us-gaapi IncomeLossFromContinuingOperationsBeforeEncomeTaxiesMinorityInterestAndIncomeLossFromEquityMethodInvestments | 1 | C | 0 -3 | 7,000 | both | OK |
| 126 | us-gaap:OperatingIncomeLoss | 1 | Ç | D-3 | 7,000 | bath | OK |
| 127 | us-gaap:GrossProfit | 1 | С | D -3 | 9,000 | bath | OK |
| 128 | us-geap:Revenues | 1 | C | 0-3 | 10,000 | inst | |
| 129 | us-gaap:CostOfRevenue | -1 | D. | 0.3 | 1,000 | inst | |
| 130 | us-gaapi Operating Expenses | -1 | D | D -3 | 3,000 | bath | OK |
| 131 | us-geap:OperatingCostsAndExpenses | 1 | D | 0-3 | 1,000 | inst | |
| 132 | us-gaap:SellingGeneralAndAdministrativeExpense | 1 | D | 0.3 | 1,000 | inst | |
| 133 | us-geap:ProvisionForDoubtfulAccounts | 1 | D | D -3 | 1,000 | inst | |
| 134 | us-geap: GainLossOnDispositionOfAssets | -1 | C | 0.3 | 1,000 | inst | |
| 135 | us-gaap:OtherGeneralExpense | 1 | D | D -3 | 1,000 | inst | |
| 136 | us-geap:OtherOperatingIncome | 1 | C | 0-3 | 1,000 | inst | |
| 137 | us-gasp:NonoperatingIncomeExpense | 1 | c | 0.3 | 1,000 | inst | |
| 138 | us-gaapt InterestAnd DebtExpense | -1 | Q | D -3 | 1,000 | inst. | |
| 139 | us-gasp: Incomel.pssfromEquityNethodInvestments | 1 | Ċ | D -3 | 1,000 | inst | |
| 140 | us-gaap:IncomeTaxExpenseBenefit | -1 | D | D -3 | 1,000 | inst | |
| 141 | us-gaap:IncomeLossFromDiscontinuedOperationsNetOfFax | 1 | C | D-3 | 1,000 | inst | |

Firefox rendering:



Cash flow statement:

- (1) This concept correctly exists as it should: usgaap:CashAndCashEquivalentsPeriodIncreaseDecrease
- (2) None of these concepts were extended, which is correct: usgaap:NetCashProvidedByUsedInOperatingActivities, usgaap:NetCashProvidedByUsedInFinancingActivities, usgaap:NetCashProvidedByUsedInInvestingActivities;
- (3) This XBRL Formula passes validation of [Roll Forward]: usgaap:CashAndCashEquivalentsAtCarryingValue [Beginning of period] + usgaap:CashAndCashEquivalentsPeriodIncreaseDecrease = usgaap:CashAndCashEquivalentsAtCarryingValue [End of period]
- (4) The cash concept used exists on the balance sheet: usgaap:CashAndCashEquivalentsAtCarryingValue
- (5) All of the calculations for all of the two periods shown compute correctly

CONSOLIDATED STATEMENT OF CASH FLOWS ABC Company, Inc. Year ended December 31, (dollars)

| | 2010 | 2009 |
|---|----------|----------|
| CASH FLOWS FROM OPERATING ACTIVITIES FROM CONTINUING OPERATIONS | | |
| Proceeds from customers | 20,000 | 22,000 |
| Payments to suppliers and employees | (10,000) | (11,000) |
| Net cash flow provided by operating activities | 10,000 | 11,000 |
| | | |
| CASH FLOWS FROM FINANCING ACTIVITIES FROM CONTINUING OPERATIONS | | |
| Proceeds from sale of property, plant and equipment | 20,000 | 20,000 |
| Payments to aquire property, plant and equipment | (10,000) | (10,000) |
| Net cash flow provided by investing activities | 10,000 | 10,000 |
| | | |
| CASH FLOWS FROM INVESTING ACTIVITIES FROM CONTINUING OPERATIONS | | |
| Proceeds from issuance of long-term debt | 20,000 | 20,000 |
| Repayment of long-term debt | (32,000) | (32,000) |
| Payment of dividends | (8,000) | (8,000) |
| Net cash flow provided by financing activities | (20,000) | (20,000) |
| | | |
| Net cash flow provided by discontinued operations | 10,000 | 10,000 |
| Effect of exchange rate on cash | (9,000) | (10,000) |
| | | |
| Net change in cash and cash equivalents | 1,000 | 1,000 |
| Cash and cash equivalents, beginning balance | 10,000 | 9,000 |
| Cash and cash equivalents, ending balance | 11,000 | 10,000 |
| | | |

Proves cash flow net change roll forward reconciles:

Proves cash flow statement foots:






Firefox rendering:

(NOTE: the funky placement of the balances of cash are a Firefox rendering issue for all roll forwards)

152200 - Statement - Statement of Cash Flows



| | | DATE | 12 MONTHS ENDED 2009-12-31 | 13 MOWTHS EMERO 3010-13-31 | 2008-12-31 | 3009-12-31 | 2010-12-21 |
|--|-------|------|----------------------------|----------------------------|------------|------------|------------|
| ITEM | HOTES | | | | | | |
| PROCEEDS FROM CUSTOMERS | | | 22,000 | 20,000 | | | |
| RAYMENTS TO SUPPLIERS AND EMPLOYEES | | | (11,000) | (10,000) | | | |
| HET CASH PROVIDED BY (LINED IN) DESIATING ACTIVITIES, TOTAL | | | 11,000 | 10,000 | | | |
| PROCEEDS FROM SALE OF PROPERTY, PLANT, AND EQUIPMENT | | | 29,000 | 20,000 | | | |
| PAYMENTS TO ACQUIRE PROPERTY, PLANT, AND EQUIPMENT | | | (10,000) | (10,000) | | | |
| NET CASH PROVIDED BY ILISED IN INVESTING ACTIVITIES, TOTAL | | | 10,000 | 10,000 | | | |
| PROCEEDS FROM ISSUANCE OF LONG-TERM DEBT | | | 20,000 | 20,000 | | | |
| REPAYMENTS OF LONG-TERM DERT | | | (32,000) | (32,000) | | | |
| PAYMENTS OF DIVIDENDS. | | | (8,000) | (8,000) | | | |
| HET CASH PROVIDED BY JURED THE PERANCHIC ACTIVITIES, TOTAL | | | (20,000) | (20,009) | | | |
| HET CASH PROVIDED BY (LIED IN) DISCONTINUED OPERATIONS. | | | 10,000 | 10,000 | | | |
| EFFECT OF EXCHANGE NATE ON CASH AND CASH EQUIVALENTS | | | (10,000) | (9,000) | | | |
| CASH AND CASH EQUIVALENTS, PERIOD INCREME (DECREME), TOTAL | | | 1,000 | 1,000 | | | |
| CASH AND CASH EQUIVALENTS, AT CARETING VALUE, BEGINNING BALANCE | | | | | 9,000 | 10,000 | 11,0 |

Statement of Changes in Equity:

- (1) Ties to balance sheet equity accounts.
- (2) Ties to income statement (net income).
- (3) No concepts are duplicated

CONSOLIDATED STATEMENT OF CHANGES IN EQUITY ABC Company, Inc.
Year ended December 31, (dollars)

| (Reconcilation of amount) | Preferred stock, Class A | Preferred stock, Class B | Common stock, Class A | Common stock, Class B | Additional paid in capital | Treasury stock | Retained earnings | Stockholders' equity attributable to parent | Stockholders' equity attributable to noncontrolling interest | equity including portion attributable to noncontrolling interest |
|--|-----------------------------|-----------------------------|--------------------------|--------------------------|----------------------------------|-------------------|----------------------|--|--|---|
| Balance, December 31, 2008 | 5,000 | 5,000 | 10,000 | 10,000 | 1,000 | (2,000) | 7,000 | 36,000 | 2,000 | 38,000 |
| Net income (loss) | - | - | - | - | - | - | 9,000 | 9,000 | 1,000 | 10,000 |
| Dividends | - | - | - | - | - | - | (9,000) | (9,000) | - | (9,000) |
| Balance, December 31, 2009, as previously reported | 5,000 | 5,000 | 10,000 | 10,000 | 1,000 | (2,000) | 7,000 | 36,000 | 3,000 | 39,000 |
| Correction of prior period error | - | - | - | - | - | - | 1,000 | 1,000 | - | 1,000 |
| Change in accounting policy | | - | - | - | - | _ | (1,000) | (1,000) | - | (1,000) |
| Balance, December 31, 2009, restated | 5,000 | 5,000 | 10,000 | 10,000 | 1,000 | (2,000) | 7,000 | 36,000 | 3,000 | 39,000 |
| Net income (loss) | - | - | - | - | - | - | 9,000 | 9,000 | 1,000 | 10,000 |
| Dividends | - | - | - | - | - | - | (9,000) | (9,000) | - | (9,000) |
| Balance, December 31, 2010 | 5,000 | 5,000 | 10,000 | 10,000 | 1,000 | (2,000) | 7,000 | 36,000 | 4,000 | 40,000 |
| | | | | | | | | | | |

Stockholders'

NOTE: See that this statement of changes in equity has a prior period adjustment for the correction of an error and a change in accounting policy.

| (Reconcilation of shares outstanding) | Preferred stock, Class A | Preferred stock, Class B | Common stock, Class A | Common stock, Class B |
|---------------------------------------|-----------------------------|-----------------------------|--------------------------|--------------------------|
| Balance, December 31, 2008 | 10,000 | 10,000 | 50,000 | 40,000 |
| Sollicitudin lactus | | | | |
| Balance, December 31, 2009 | 10,000 | 10,000 | 50,000 | 40,000 |
| Sollicitudin lactus | | | | |
| Balance, December 31, 2010 | 10,000 | 10,000 | 50,000 | 40,000 |

Proves the prior period adjustment reconciles:

ASSERTION_PriorPeriodAdjustments_Reconciles (evaluation 1) satisfied &vivARIABLE_Restated=36000 = (&vivARIABLE_Original=36000 + &vivARIABLE_Original=36000 + &viv

Proves roll forwards reconcile for each account:

| ASSERTION_StockholdersEquityAttributableToParent_Reconciles (evaluation 1) | satisfied | \$v:VARIABUE_BalanceStart=36000 + \$v:VARIABUE_Change=0 = \$v:VARIABUE_BalanceEnd=36000 |
|--|-----------|--|
| ASSERTION_StockholdersEquityAttibutableToPerent_Reconciles (evaluation 2) | satisfied | \$v:VARIABLE_BalanceStart=36000 + \$v:VARIABLE_Change=0 = \$v:VARIABLE_BalanceEnd=36000 |
| ASSERTION_PreferredStockValue_Reconciles (evaluation 1) | satisfied | \$v:VARIABLE_BelanceStart=10000 + \$v:VARIABLE_Change=0 = \$v:VARIABLE_BelanceEnd=10000 |
| ASSERTION_PreferredStockVelue_Reconciles (evaluation 2) | satisfied | \$v:VARIABLE_BalanceStart=10000 + \$v:VARIABLE_Change=0 = \$v:VARIABLE_BalanceEnd=10000 |
| ASSERTION_CommonStockValue_Reconciles (evaluation 1) | satisfied | \$v:VARIABLE_BalanceRent=20000 + \$v:VARIABLE_Change=0 = \$v:VARIABLE_BalanceEnd=20000 |
| ASSERTION_CommonStockValue_Reconciles (evaluation 2) | swisted | \$v:VARIABLE_BalanceStart=20000 + \$v:VARIABLE_Change=0 = \$v:VARIABLE_BalanceEnd=20000 |
| ASSERTION_AdditionalPaidInCapital_Reconciles (evaluation 1) | satisfied | \$v:VARIABLE_BalanceStart=1000 + \$v:VARIABLE_Change=0 = \$v:VARIABLE_BalanceEnd=1000 |
| ASSERTION_AdditionalPaidInCapital_Reconciles (evaluation 2) | estimat | \$v:VARIABLE_BalanceStart=1000 + \$v:VARIABLE_Change=0 + \$v:VARIABLE_BalanceEnd=1000 |
| ASSERTION_TreasuryStockValue_Reconciles (evaluation 1) | astisfied | \$v:VARIABLE_BalanceStart=2000 + \$v:VARIABLE_Change=0 = \$v:VARIABLE_BalanceEnd=2000 |
| ASSERT(ON_TressuryStockValue_Reconciles (evaluation 2) | satisfied | \$v:VARIABLE_BalanceStart=2000 + \$v:VARIABLE_Change=0 = \$v:VARIABLE_BalanceEnd=2000 |
| ASSERTION_RetainedEarningsAccumulatedDeficit_Reconciles (evaluation 1) | satisfied | \$v:VARIABLE_BalanceStart=7000 + \$v:VARIABLE_Change=0 = \$v:VARIABLE_BalanceEnd=7000 |
| ASSERTION_RetainedEarningsAccumulatedDeficit_Reconciles (evaluation 2) | satisfied | \$v:VARIABLE_BalanceStart=7000 + \$v:VARIABLE_Change=0 + \$v:VARIABLE_BalanceEnd=7000 |
| ASSERTION_NoncontrollingInterest_Reconciles (evaluation 1) | estated | \$v:VARIABLE_BelenceShart=2000 + \$v:VARIABLE_Change=1000 = \$v:VARIABLE_BelenceEnd=3000 |
| ASSERT(ON_NoncontrollingInterest_Reconciles (evaluation 2) | satisfied | \$v:VARIABLE_BalanceStart=3000 + \$v:VARIABLE_Change=1000 = \$v:VARIABLE_BalanceEnd=4000 |
| ASSERTION_TotalEquity_ParentPlusMinorityInterest_Reconciles (evaluation 1) | satisfied | \$v:VARIABLE_BalanceStart+38000 + \$v:VARIABLE_Change+1000 + \$v:VARIABLE_BalanceEnd+39000 |
| ASSERTION_TotalEquity_ParentPlusMinorityInterest_Reconciles (evaluation 1) | setisfied | \$v:VARIABLE_BelanceStart=19000 + \$v:VARIABLE_Change=1000 = \$v:VARIABLE_BelanceEnd=40000 |

Proves statement of changes in equity foots:

| 205 | Context <u>D-2009</u> [from 2009-01-01 to 2009-12-31 for 0000000001] | | | | | | | |
|-----|--|----|-----|------|---------|-------|------|--|
| 206 | 06 U Honstory | | | | | | | |
| 207 | sbc:RetainedEarningsAccumulatedDeficitPeriodIncreasePeriodIncreaseDecrease | | (| D -3 | 0 | both | CK | |
| 208 | us-gaap:NetIncomeLoss | | 1 0 | D -3 | 9,000 | inst | 1 22 | |
| 209 | us-geap:Dividends | - | 1 [| 0-3 | 9,000 | inst. | | |
| 210 | abc:StockholdersEquityAttributableToNoncontrollingInterestPeriodIncreaseDecrease | | 10 | D-3 | 1,000 | both | OK | |
| 211 | us-gaap:NetIncomeLossAttributableToNoncontrollingInterest | - | 1 0 | D-1 | (1,000) | inst. | | |
| 212 | abc:StockholdersEquityAttributableToParentPeriodIncreaseDecrease | | | D -3 | 0 | both | ОК | |
| 213 | us-gaap:NetIncomeLoss | | 1 0 | D +3 | 9,000 | inst | | |
| 214 | us-geap:Dividends | - | 1 0 | D-3 | 9,000 | inst | | |
| 215 | abc:StockholdersEquityIncludingPortionAttributableToNoncontrollingInterestPeriodIncreaseDecrease | | (| D -3 | 1,000 | both | OK | |
| 216 | us-gaap: Profit.oss | | 10 | D-3 | 10,000 | inst | | |
| 217 | us-gasp: Dividends | 1- | 1 0 | D -3 | 9,000 | irst | | |

Proves statement of changes in equity cross casts:

| 219 | U-Monetary | | | | | | |
|-------|--|----|-----|------|---------|-------|-----|
| 220 a | abc:RetainedEarningsAccumulatedDeficitPeriodIncreasePeriodIncreaseDecrease | | C | 0 -3 | 0 | both | OK |
| 221 | us-geap:NetIncomeLoss | | 1 0 | 0-3 | 9,000 | inst | |
| 222 | us-gaap:Dividends | | 10 | D -3 | 9,000 | inst. | |
| 223 e | sbc:StockholdersEquityAttributableToNoncontrollingInterestPeriodIncreaseDecrease | | C | 0 -3 | 1,000 | both | OK |
| 224 | us-geap:NetIncomeLossAttributableToNoncontrollingInterest | | 10 | D-3 | (1,000) | inst | |
| 225 a | abc:StockholdersEquityAttributableToParentPeriodIncreaseDecrease | | C | 0 -3 | 0 | both | OK |
| 225 | us-geep:NetIncomeLoss | | I C | D -3 | 9,000 | inst | |
| 227 | us-gaap:Dividends | - | 10 | 0.3 | 9,000 | inst | |
| 228 | abc:StockholdersEquityIncludingPortionAttributableToNoncontrollingInterestPeriodIncreaseDecrease | | C | D -3 | 1,000 | both | CIK |
| 229 | us-gaap:Profitioss | | 1 0 | D -3 | 10,000 | rist | |
| 230 | us-pago Dividends | 1. | 10 | D-3 | 9,000 | inst | |

| 198 <u>154004 - Statement - Prior Period Error</u> [http://www.abc.com/role/PriorPeriodError] 199 Context <u>1-2009</u> [at 2009-12-31 for 0000000001] | | | | | | | |
|---|----------|--------|---------|--|--|--|--|
| 00 U-Monetary | | | | | | | |
| 201 abc:StockholdersEquityAttributableToParentAdjustments | C D -3 | 0 both | OK | | | | |
| 202 abt: CorrectionOfPriorPeriodError | 1 C D -3 | 0 inst | III MAN | | | | |
| | | | | | | | |

| 267 | 2cfault Link [http://www.xbrl.org/2003/role/link] | | | | | |
|------------------------|---|------|------|---------|------------|-----|
| 268 | Context <u>D-2009</u> [from 2009-01-01 to 2009-12-31 for 0000000001] | | | | | |
| 269 | J-Monetary | | | | | |
| 270 | bc:StockholdersEquityIncludingPortionAttributableToNoncontrollingInterestPeriodIncreaseDecrease | | D-3 | 1,000 | both | OK |
| 271 | abc: StockholdersEquityAttributableToNoncontrollingInterestPeriodIncreaseDecrease | 110 | D -3 | 1,000 | inst | 700 |
| 272 | abc: StockholdersEquityAttributableToParentPeriodIncreaseDecrease | 1 1 | D -3 | 0 | bath | QK; |
| 273 | abc:PreferredStock/ValueOutstandingPeriodIncreaseDecrease | 1 1 | D-3 | | inst | |
| 274 | abc:CommonStockVelueOutstandingPsriodIncreaseDecrease | 1 0 | D -3 | 0 | inst. | |
| 275 | abc: Additional Paid In Capital Period Increase Decrease | 1 1 | D -3 | 0 | inst | |
| 276 | abc:TreasuryStockPenodIncreaseDecrease | -1 1 | 0 -3 | 0 | inst | |
| 277 | abc:RetainedEarningsAccumulatedDeficitPeriodIncreasePeriodIncreaseDecrease | 1 (| D -3 | 0 | inst. | |
| 278 | ıs-gaap:ProfitLoss | | D -3 | 10,000 | both | OK |
| 279 | us-gasp:NetIncomeLoss | 1 1 | D -3 | 9,000 | inst | |
| 280 | us-gaapiNetIncomeLossAttributableToNoncontrollingInterest | -1 1 | D -3 | (1,000) | inst | |
| Delication of the last | Context <u>0-2010[</u> from 2010-01-01 to 2010-12-31 for 0000000001] | | | | | |
| | J-Monetary | | | | | - |
| meteologi | bc:StockholdersEquityIncludingPortionAttributableToNoncontrollingInterestPeriodIncreaseDecrease | | D-3 | 1,000 | rie Faller | OK |
| 284 | abc:StockholdersEquityAttributableTqNoncontrollingInterestPeriodIncreaseDecrease | | D-3 | 1,000 | | _ |
| 285 | abc:StockholdersEquityAttributableToParentPeriodIncreaseDecrease | | D-3 | | bath | CHC |
| 286 | abc::PreferredStock/valueOutstandingPeriodIncreaseDecrease | | D-3 | 0 | inst | - |
| 287 | abc; CommonStockValueOutstandingPeriodIncreaseDecrease | 1 1 | D -3 | 0 | inst | |
| 288 | abc: Additional Paid In Capital Period Increase Decrease | 11 | D -3 | 0 | inst | |
| 289 | abc:TreasuryStockPeriodIncreaseDecrease | | D -3 | | inst | |
| 290 | abc:RetainedCarningsAccumulatedDeficitPeriodIncreasePeriodIncreaseDecrease | 1 1 | D -3 | 0 | inst | |
| 291 | us-gaap:ProfitLoss | | 0 -3 | 10,000 | both | OK |
| 292 | us-geep:NetIncomeLoss | 1 (| D -3 | 9,000 | inst | |
| | us-gaap:NetIncomeLossAttributableYoRoncontrollingInterest | | D-3 | (1,000) | | |

NOTE: This appears to be missing an XBRL calculation which proves that the balances cross cast.

Proves classes of preferred stock roll forward reconciles:

| ASSERTION_PreferredStockSharesOutstanding_Reconciles (evaluation 1) | satisfied | \$v:VARIABLE_BalanceStart=10000 + \$v:VARIABLE_Change=0 = \$v:VARIABLE_SalanceEnd=10000 |
|---|-----------|--|
| ASSERTION_PreferredStockSharesOutstanding_Reconciles (evaluation 2) | satisfied | \$v:VARIABLE_BalanceStart=10000 + \$v:VARIABLE_Change=0 = \$v:VARIABLE_BalanceEnd=10000 |
| ASSERTION_PreferredStockSharesOutstanding_Reconciles (evaluation 3) | satisfied | \$viVARIABLE_BalanceStart=20000 + \$viVARIABLE_Change=0 = \$viVARIABLE_BalanceEnd=20000 |
| ASSERTION_PreferredStockSharesOutstanding_Reconciles (evaluation 4) | satisfied | #v/VARIABLE_BalanceStart = 10000 + #v/VARIABLE_Change = 0 = #v/VARIABLE_BalanceEnd = 10000 |
| ASSERTION_PreferredStockSheresOutstanding_Reconciles (evaluation 5) | satisfied | \$v:VARIABLE_BalanceStart=10000 + \$v:VARIABLE_Change=0 = \$v:VARIABLE_BalanceEnd=10000 |
| ASSERTION_PreferredStockSharesOutstanding_Reconciles (evaluation 6) | satisfied | \$v:VARIABLE_BalanceStart=20000 + \$v:VARIABLE_Change=0 = \$v:VARIABLE_BalanceEnd=20000 |

Proves classes of common stock roll forward reconciles:

| ASSERTION_CommonStockSharesOutstanding_Reconciles (evaluation 1) | astisfied | Sv:VARIABLE_BalanceStart+S0000 + \$v:VARIABLE_Change=0 = \$v:VARIABLE_BalanceEnd+S0000 |
|---|-----------|---|
| ASSERTION_CommonStockSharesOutstanding_Reconciles (evaluation 3) | entisfied | \$v:VARIABLE_BelanceStart=40000 + \$v:VARIABLE_Change=0 = \$v:VARIABLE_BelanceEnd=40000 |
| ASSERTION_CommonStockSharesOutstanding_Reconciles (evaluation 3) | eatisfied | \$v:VARIABLE_BalanceStart=90000 + \$v:VARIABLE_Change=0 = \$v:VARIABLE_BalanceEnd=90000 |
| ASSERTION_CommonStockSharesOutstanding_Reconciles (evaluation 4) | satisfied | \$v:VARIABLE_BalanceStart=50000 + \$v:VARIABLE_Change=0 = \$v:VARIABLE_BalanceEnd=50000 |
| ASSERTION_CommonStockSharesOutstanding_Reconciles (evaluation 5) | satisfied | \$v:VARIABLE_BalanceStart=40000 + \$v:VARIABLE_Change=0 = \$v:VARIABLE_BalanceEnd=40000 |
| ASSERTION_CommonStock:SharesOutstanding_Reconciles (evaluation 6) | satisfied | \$v:VARIABLE_BalanceStart=90000 + \$v:VARIABLE_Change=0 = \$v:VARIABLE_BalanceEnd=90000 |

Accounting Policies:

NOTE A. SUMMARY OF SIGNIFICANT ACCOUNTING POLICIES

Cash and cash equivalents policy

Proin elit sem, ornare non, ullamcorper vel, sollicitudin a, lacus. Mauris tincidunt cursus est. Nulla sit amet nibh. Sed elementum feugiat augue. Nam non tortor non leo porta bibendum. Morbi eu pede.

Receivables policy

Proin elit sem, omare non, ullamcorper vel, sollicitudin a, lacus. Mauris tincidunt cursus est. Nulla sit amet nibh. Sed elementum feugiat augue. Nam non tortor non leo porta bibendum. Morbi eu pede. Proin elit sem, omare non, ullamcorper vel, sollicitudin a, lacus. Mauris tincidunt cursus est. Nulla sit amet nibh. Sed elementum feugiat augue. Nam non tortor non leo porta bibendum. Morbi eu pede.

Inventories policy

Mauris tincidunt cursus est. Nulla sit amet nibh. Sed elementum feugiat augue. Nam non tortor non leo porta bibendum. Morbi eu pede. Proin elit sem, omare non, ullamcorper vel, sollicitudin a, lacus.

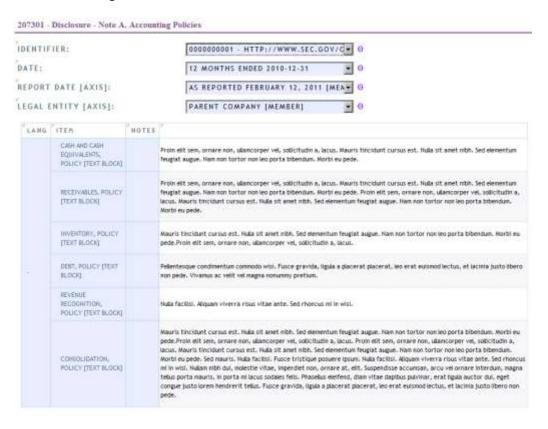
Debt policy

Pellentesque condimentum commodo wisi. Fusce gravida, ligula a placerat placerat, leo erat euismod lectus, et lacinia justo libero non pede. Vivamus ac velit vel magna nonummy pretium.

Revenue recognition policy

Nulla facilisi. Aliquam viverra risus vitae ante. Sed rhoncus mi in wisi.

Firefox rendering:



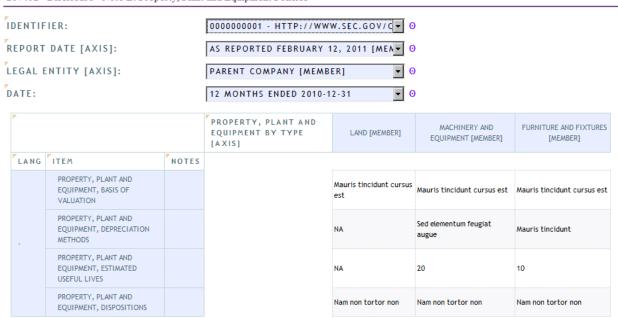
Property, Plant and Equipment Policies:

NOTE B. PROPERTY, PLANT AND EQUIPMENT POLICIES

| | Valuation basis | Depreciation method | Estimated life | Dispositions |
|-------------------------|-----------------------------|-----------------------------|----------------|--------------------|
| Land | Mauris tincidunt cursus est | NA | NA | Nam non tortor non |
| Machinery and equipment | Mauris tincidunt cursus est | Sed elementum feugiat augue | 20 | Nam non tortor non |
| Furniture and fixtures | Mauris tincidunt cursus est | Mauris tincidunt | 10 | Nam non tortor non |

Firefox rendering:

207401 - Disclosure - Note B. Property, Plant and Equipment Policies



Connections:

Connects to the PPE disclosures via the Property, Plant and Equipment by Type [Axis] and the members.




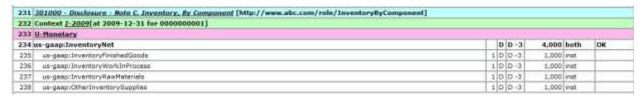
Inventories disclosure:

NOTE C. INVENTORIES

| | 2010 | 2009 |
|----------------------|-------|-------|
| Finished goods | 1,000 | 1,000 |
| Work in progress | 1,000 | 1,000 |
| Raw materials | 1,000 | 1,000 |
| Other | 1,000 | 1,000 |
| Total inventory, net | 4,000 | 4,000 |

Proves inventories foot (this is an XBRL calculation, not a cross axis aggregation):





Firefox rendering:






Property, plant and equipment disclosures:

NOTE: Property plant and equipment components are modeled as members of an axis, as compared to inventory which the components are modeled as individual concepts.

NOTE D. PROPERTY, PLANT, AND EQUIPMENT DISCLOSURES

| | 2010 | 2009 |
|--|-------|-------|
| Land | 1,000 | 1,000 |
| Machinery and equipment, net | 2,000 | 2,000 |
| Furniture and fixtures, net | 6,000 | 6,000 |
| Total property, plant and equipment, net | 9,000 | 9,000 |

Proves components of property, plant and equipment foot (this is a cross axis aggregation):



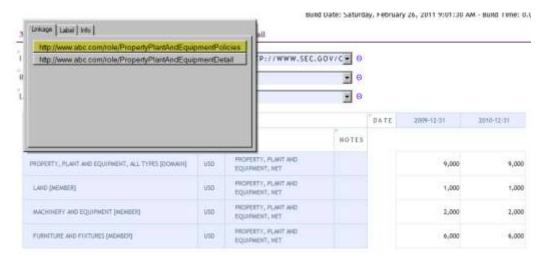
Firefox rendering:

NOTE: The rendering engine decided to put the DOMAIN at the top, rather than at the bottom. A rendering engine can likewise choose to put the domain at the bottom so this renders more how concepts are rendered.



Connections:

Connects to the policies via the Property, Plant and Equipment by Type [Axis]



Connects to the balance sheet via the Property, Plant and Equipment [Domain] and Property, Plant and Equipment concept (used both on the balance sheet and in this disclosure)



Maturities of Long term debt:

NOTE E. MATURITIES OF LONG-TERM DEBT

| | 2010 |
|----------------------|--------|
| Current | 22,000 |
| 2012 | 1,000 |
| 2013 | 1,000 |
| 2014 | 1,000 |
| 2015 | 1,000 |
| Thereafter | 15,000 |
| Total long-term debt | 41,000 |

Proves maturities of long term debt foots:



Firefox rendering:

306000 - Disclosure - Note E. Maturities of Long-term Debt



| ITEM | NOTES | F |
|---|-------|--------|
| LONG-TERM DEBT, MATURITIES, REPAYMENTS OF PRINCIPAL IN NEXT TWELVE MONTHS | | 22,000 |
| LONG-TERM DEBT, MATURITIES, REPAYMENTS OF PRINCIPAL IN YEAR TWO | | 1,000 |
| LONG-TERM DEBT, MATURITIES, REPAYMENTS OF PRINCIPAL IN YEAR THREE | | 1,000 |
| LONG-TERM DEBT, MATURITIES, REPAYMENTS OF PRINCIPAL IN YEAR FOUR | | 1,000 |
| LONG-TERM DEBT, MATURITIES, REPAYMENTS OF PRINCIPAL IN YEAR FIVE | | 1,000 |
| LONG-TERM DEBT, MATURITIES, REPAYMENTS OF PRINCIPAL AFTER YEAR FIVE | | 15,000 |
| LONG-TERM DEBT, TOTAL | | 41,000 |

NOTE: Long term debt is NOT connected to the balance sheet as on the balance sheet long term debt is broken out by current and noncurrent portions. A connection can be created by breaking out long term debt into current and noncurrent components within the disclosure.

Connections:





Long term debt instruments:

NOTE F. LONG-TERM DEBT INSTRUMENTS

| | 2010 | 2009 |
|--|--------|--------|
| Mauris tincidunt cursus est, 10% cursus elit sem, April elit tincidunt tincidunt, collateral | | |
| mincidunt | 30,000 | 30,000 |
| Mincidunt est, 12.5% cursus elit sem, October elit tincidunt tincidunt, collateral mincidunt | 11,000 | 11,000 |
| Total long-term debt | 41,000 | 41,000 |

Firefox rendering:

NOTE: The Firefox viewer breaks the disclosure into two pieces because they are different types of dates for some reason. This is a choice a rendering engine makes, not caused by XBRL.



Commitments and contingencies:

NOTE G. COMMITMENTS AND CONTINGENCIES

Commitments

Sed elementum feugiat augue. Nam non tortor non leo porta bibendum. Morbi eu pede. Nulla sit amet nibh. Proin elit sem, omare non, ullamcorper vel, sollicitudin a, lacus. Mauris tincidunt cursus est.

Contingencies

Proin elit sem, omare non, ullamcorper vel, sollicitudin a, lacus. Mauris tincidunt cursus est. Nam non tortor non leo porta bibendum. Morbi eu pede. Nulla sit amet nibh. Sed elementum feugiat augue. Proin elit sem, omare non, ullamcorper vel, sollicitudin a, lacus. Mauris tincidunt cursus est. Nulla sit amet nibh. Sed elementum feugiat augue. Nam non tortor non leo porta bibendum. Morbi eu pede.

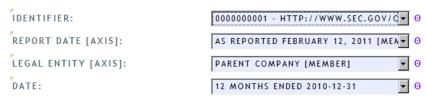
Nulla sit amet nibh. Sed elementum feugiat augue. Nam non tortor non leo porta bibendum. Morbi eu pede. Proin elit sem, ornare non, ullamcorper vel, sollicitudin a, lacus. Mauris tincidunt cursus est. Nulla sit amet nibh. Sed elementum feugiat augue. Nam non tortor non leo porta bibendum. Morbi eu pede. Mauris tincidunt cursus est. Proin elit sem, ornare non, ullamcorper vel, sollicitudin a, lacus.

Firefox rendering:

306020 - Disclosure - Note G. Part 1. Commitments

| IDENTIF | FIER: | | 0000000001 - HTTP://WWW.SEC.GOV/C • 0 |
|---------|-------------------------------------|-------|--|
| REPORT | DATE [AXIS]: | | AS REPORTED FEBRUARY 12, 2011 [MEA • 0 |
| LEGAL | ENTITY [AXIS]: | | PARENT COMPANY [MEMBER] |
| DATE: | | | 12 MONTHS ENDED 2010-12-31 © |
| LANG | ITEM | NOTES | Y |
| - | COMMITMENTS DISCLOSURE [TEXT BLOCK] | | Sed elementum feugiat augue. Nam non tortor non leo porta bibendum. Morbi eu pede. Nulla sit amet nibh. Proin elit sem, ornare non, ullamcorper vel, sollicitudin a, lacus. Mauris tincidunt cursus est. |

306030 - Disclosure - Note G. Part 2. Contingencies



| , | LANG | ITEM | NOTES | LOSS CONTINGENCIES BY NATURE OF CONTINGENCY [AXIS] | |
|---|------|----------------------------|-------|---|---|
| | | LOSS | | PENDING OR THREATENED LITIGATION [MEMBER] | Proin elit sem, ornare non, ullamcorper vel, sollicitudin a, lacus. Mauris tincidunt cursus est. Nam non tortor non leo porta bibendum. Morbi eu pede. Nulla sit amet nibh. Sed elementum feugiat augue. Proin elit sem, ornare non, ullamcorper vel, sollicitudin a, lacus. Mauris tincidunt cursus est. Nulla sit amet nibh. Sed elementum feugiat augue. Nam non tortor non leo porta bibendum. Morbi eu pede. |
| | - | CONTINGENCY DISCLOSURES | | DAMAGE FROM FIRE, EXPLOSION OR OTHER HAZARD [MEMBER] | Nulla sit amet nibh. Sed elementum feugiat augue. Nam non tortor non leo porta bibendum. Morbi eu pede. Proin elit sem, ornare non, ullamcorper vel, sollicitudin a, lacus. Mauris tincidunt cursus est. Nulla sit amet nibh. Sed elementum feugiat augue. Nam non tortor non leo porta bibendum. Morbi eu pede. Mauris tincidunt cursus est. Proin elit sem, ornare non, ullamcorper vel, sollicitudin a, lacus. |

Loss contingency accrual for litigation:

Loss Contingency Accrual for Litigation

| | 2010 | 2009 |
|--|-------------|-----------|
| Loss contingency accrual, at carrying value, beginning balance | 1,147,000 | 1,148,000 |
| Provision | 6,408,000 | 400,000 |
| Payments | (2,208,000) | (401,000) |
| Loss contingency accrual, at carrying value, ending balance | 5,347,000 | 1,147,000 |

Proves roll forward of loss contingency accrual for litigation properly reconciles:

| ASSERTION_LossContingencyAccruel_Reconcles (evaluation 1) | asturied | \$v:VARIABLE_BelanceStart=1148000 + \$v:VARIABLE_Change=-1000 = \$v:VARIABLE_BelanceEnd=1147000 |
|--|----------|---|
| ASSERTION_LossContingencyAccrusi_Reconciles (evaluation 2) | swinfied | \$v:VARIABLE_BelanceStert=1147000 + \$v:VARIABLE_Change=4200000 = \$v:VARIABLE_BelanceEnd=5347000 |

Proves roll up portion of loss contingency accrual foots:



| 256 30 | 22000 - Disclosure - Note G. Part 3. Loss Contingency Accrua/ [http://www.abc.com/role/LossCom | tingencyAccrual] | | | | | |
|--------|--|------------------|----|------|---------|------|----|
| 257 Co | ontext <u>D-2009-LC-1[from 2009-01-01</u> to 2009-12-31 for 0000000001] | | | | | | |
| 258 U- | Honetary | | | | | | |
| 259 us | -gaap:LossContingencyAccrualCarryingValuePeriodIncreaseDecrease | | T | 0 -3 | (1,000) | both | OK |
| | us-paap:LossContingencyAccrualCarryingValueProvision | | IC | 03 | 400,000 | rest | - |
| 260 | ns Apply possibility with partal Auditorial patient | | | | | | |

Firefox rendering:

NOTE: This is a roll forward, which Firefox does not render well.



Nonmonetary transactions:

NOTE H. NONMONETARY TRANSACTIONS

| | | 2010 | 2009 |
|-----------------------------|-------|---------|---------|
| Mauris tincidunt cursus est | | 100,000 | 200,000 |
| Nulla sit amet nibh | | 100,000 | 200,000 |
| Nam non tortor non leo | | 100,000 | 200,000 |
| | Total | 300,000 | 600,000 |

Proves nonmonetary transactions foot (cross axis aggregation):



Firefox rendering:

NOTE: Firefox broke this into two pieces, separating the instant (as of) and duration (for period) data types. This is NOT a preferable approach.

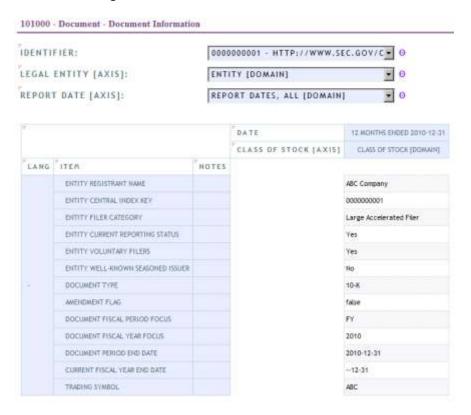




Document information:

| ei:Document Information [Table] | [Table] |
|---|---|
| abo:Report Date [Axis] | [Axis] |
| abc:Report Dates, All [Domain] | [Domain/Member] |
| abc:As Reported February 12, 2011 [Member] | [Domain/Member] |
| dei:Legal Entity [Axis] | [Axis] |
| dei:Entity [Domain] | [Domain/Member] |
| us-gaap:Parent Company [Member] | [Domain/Member] |
| us-gaap:Class of Stock [Axis] | [Axis] |
| us-gaap:Class of Stock [Domain] | [Domain/Member] |
| us-gaap:Common Class A [Member] | [Domain/Member] |
| us-gaap:Common Class B [Member] | [Domain/Member] |
| dei:Document Information [Line Items] | [Abstract] |
| abc:Document Information [Hierarchy] | [Abstract] |
| dei:Entity Registrant Name | [Concept] (xbrli:normalizedStringItemType |
| dei:Entity Central Index Key | [Concept] (dei:centralIndexKeyItemType) |
| dei:Entity Filer Category | [Concept] (dei:filerCategoryItemType) |
| dei:Entity Current Reporting Status | [Concept] (dei:yesNoItemType) |
| dei:Entity Voluntary Filers | [Concept] (dei:yesNoltemType) |
| dei:Entity Well-known Seasoned Issuer | [Concept] (dei:yesNoltemType) |
| dei:Entity Public Float | [Concept] (xbrli:monetaryItemType) |
| dei:Document Type | [Concept] (dei:submissionTypeItemType) |
| dei:Amendment Flag | [Concept] (xbrli:booleanItemType) |
| dei:Document Fiscal Period Focus | [Concept] (dei:fiscalPeriodItemType) |
| dei:Document Fiscal Year Focus | [Concept] (xbrli:gYearItemType) |
| dei:Document Period End Date | [Concept] (xbrli:dateItemType) |
| dei:Current Fiscal Year End Date | [Concept] (xbrli:gMonthDayItemType) |
| dei:Entity Common Stock, Shares Outstanding | [Concept] (xbrli:sharesItemType) |
| dei:Trading Symbol | [Concept] (xbrli:normalizedStringItemType |

Firefox rendering:





Appendices:

Networks:

| Network Label | Network Identifier |
|--|---|
| 101000 - Document - Document Information | http://www.abc.com/role/DocumentInformation |
| 104000 - Statement - Statement of Financial Position, Classified | http://fasb.org/us- gaap/role/statement/StatementOfFinancialPositionClassified |
| 104001 - Schedule - Classes of Preferred Stock | http://www.abc.com/role/ClassesOfPreferredStock |
| 104002 - Schedule - Classes of Common Stock | http://www.abc.com/role/ClassesOfCommonStock |
| 104003 - Schedule - Classes of Treasury Stock | http://www.abc.com/role/ClassesOfTreasuryStock |
| 104004 - Schedule - Other Parenthetical | http://www.abc.com/role/OtherParenthetical |
| 124000 - Statement - Statement of Income (Including Gross Margin) | http://fasb.org/us-gaap/role/statement/StatementOfIncome |
| 152200 - Statement - Statement of Cash Flows | http://fasb.org/us- gaap/role/statement/StatementOfCashFlowsIndirect |
| 154004 - Statement - Prior Period Error | http://www.abc.com/role/PriorPeriodError |
| 154004 - Statement - Statement of Changes in Equity | http://www.abc.com/role/StatementOfChangesInEquity |
| 207301 - Disclosure - Note A. Accounting Policies | http://www.abc.com/role/AccountingPolicies |
| 207401 - Disclosure - Note B. Property, Plant and Equipment Policies | http://www.abc.com/role/PropertyPlantAndEquipmentPolicies |
| 301000 - Disclosure - Note C. Inventory, By Component | http://www.abc.com/role/InventoryByComponent |
| 305000 - Disclosure - Note D. Property, Plant and Equipment Detail | http://www.abc.com/role/PropertyPlantAndEquipmentDetail |
| 306000 - Disclosure - Note E. Maturities of Long-term Debt | http://www.abc.com/role/MaturitiesOfLongTermDebt |
| 306010 - Disclosure - Note F. Long-term Debt Instruments | http://www.abc.com/role/LongTermDebtInstruments |
| 306020 - Disclosure - Note G. Part 1. Commitments | http://www.abc.com/role/Commitments |
| 306030 - Disclosure - Note G. Part 2. Contingencies | http://www.abc.com/role/Contingencies |
| 307000 - Disclosure - Note G. Part 3. Loss Contingency Accrual | http://www.abc.com/role/LossContingencyAccrual |
| 309000 - Disclosure - Note H. Nonmonetary Transactions | http://www.abc.com/role/NonmonetaryTransactions |

NOTE: Several US GAAP Taxonomy networks were used in order to show the difference between how where a network is defined impacts comparability.

Select Taxonomy Models:

Note that the Preferred Stock, by Class [Table] is not mixed together with the Common Stock, by Class [Table] as the [Axis] and the [Line Items] of the combined table (see the US GAAP Taxonomy Network 500000 Equity)

| c:Preferred Stock, by Class [Table] | [Table] |
|---|------------------------------------|
| c Report Date (Axis) | [Ank] |
| ato:Report Dates, All [Domain] | [Domain Member] |
| abc. As Reported February 12, 2011 [Member] | [Domain Member] |
| Legal Entity (Avia) | [Axis] |
| H: Entity Domain) | [Domam/Member] |
| us-gasp.Parent Company (Vember) | [Domain Mamber] |
| : Class of Preferred Stock (Avis) | [Axis] |
| dc Class of Preferred Stock, At Classes (Domain) | (Donam Wember) |
| us-gasp Preferred Class A [Member] | [Domain/Member] |
| us-gazp Preferred Class B (Member) | [Domain Wember] |
| Preferred Block, by Class (Line Items) | [Atansot] |
| do Prefered Stock, by Class [Hierarchy] | [Attempt] |
| us-geap Preferred Stock, Value, Issued | [Concept] (xbrli monetary/temType) |
| sa-gasp Preferred Stock, Par or Stated Value Per Share | [Canoapt] (num perSharetternType) |
| us-gasp Preferred Stock, Shares Authorized | [Concept] (xbrit shares/tem7ype) |
| us-gasp Freferred Stock, Shares Issued | [Concept] (xbrit shares/temType) |
| us-grap Preferred Stock, Shares Outstanding | [Concept] (xbrk shares/tem7ype) |
| us-gasp Preferred Stock, Value, Outstanding | [Concept] (xbrli monetary/temType) |
| us-gaza Preferred Stock, Redemption Amount | [Concept] (xbrl/ monetary/tamType) |
| ve-gasp Preferred Stock, Liquidation Preference Per Share | [Concept] (num perSharelternType) |
| us-gaap Preferred Stock, Conversion Basis | [Concept] (xbrk stringthem?ype) |
| to Preferred Stock, Value [Rolf Forward] | [Abstract] |
| ue-gasp Preferred Stock, Value, Outstanding, Beginning Selance | [Concept] (xbril monetary/temType) |
| ato Preferred Stock, Value. Outstanding, Period Increase (Decrease) | (Concept) (xbrli monetary/temType) |
| us-gasp Preffered Stock, Value, Durstanding, Ending Balance | [Concept] (xbrll monetary/temType) |
| oc Frefered Stock, Shares Cutstanding (Roll Forusrd) | [Abstract] |
| us-gasp Preferred Stock, Shares Outstanding, Seginning Balance | [Concept] (xbrli shares/temType) |
| abc:Preferred Stock, Shares Outstanding, Period Increase (Decrease) | (Concept) (xbrl: shares/tem?ype) |

| :Common Stock, by Class [Table] | [Table] |
|---|-------------------------------------|
| Report Date [Asse] | (Aris) |
| to Report Dates, All (Comain) | [Domain Namber] |
| abs: As Reported February 12, 2011 [Member] | [Domain Member] |
| agal Entry (Assa) | [Ania] |
| K Entity (Domain) | [Domain Member] |
| us-gaap Parent Company (Nember) | [Donain Member] |
| Class of Common Stock (Axis) | (Ania) |
| ic Class of Common Stock, All Classes [Domain] | [Domaic Member] |
| us-gaap Common Class A [Member] | [Domain/Member] |
| co-gasp Common Class B (Member) | [Domain Namber] |
| Common Stock, by Class [Line Items] | (Abstract) |
| oc Common Stock, by Class [Hierarchy] | (Abetract) |
| us-gasp Common Stock, Value, Issued | (Concept) (xixti:monetaryttemType) |
| us-gasp Common Book, Par or Stated Value Per Share | (Concept) (num perShare(tenType) |
| us-gasp: Common Stook, Shares Authoride) | [Concept] (vahilsharestenType) |
| us-gaap Common Stock, Shares, Isaved | (Concept) (xtml:anares/temType) |
| us-gasp Common Stock, Shares, Outstanding | (Concept) (stati shares/temType) |
| ue-gasp:Common Stook, Value, Outstanding | [Concept] (vibril monetary/temType) |
| us-gasp: Common Stock, Conversion Basis | (Concept) (xtml:string/temType) |
| sc Common Stock, Value [Roll Forward] | (Abstract) |
| ue-gasp: Common Stook, Value, Outstanding, Reginning Ralance | (Concept) (start:monetary/temType) |
| abo: Common Stock, Value, Outstanding, Period Increase (Decrease) | (Concept) (viorit-monetary/temType) |
| us-gasp Commun Stock, Value, Outstanding, Ending Balance | (Concept) (abril monetary/temType) |
| o Common Stock, Stares Outstanding (Roll Forusrd) | (Aberraci) |
| us-gasp Common Stock, Shares, Outstanding, Beginning Balance | (Concept) (xinfi shares/temType) |
| abo Common Stock: Shares Outstanding, Period Increase (Decrease) | (Concept) (xtml shares/temType) |

Note that this prior period adjustment is modeled as an [Adjustment] which has a Report Date [Axis] which changes. It first reports the "Originally Stated" balance and then the "Restated Balance", both of which have exactly the same period.

| Network: 154004 - Statement - Prior Period Error (http://www.abc.com/role/PriorPeriodError) | |
|---|------------------------------------|
| abc:Prior Period Error [Table] | [Table] |
| abo:Report Date [Axis] | [Axis] |
| abc:Report Dates, All [Domain] | [Domain/Member] |
| abc:As Reported February 12, 2011 [Member] | [Domain/Member] |
| abc:As Reported February 8, 2010 [Member] | [Domain/Member] |
| dei:Legal Entity [Axis] | [Axis] |
| dei:Entity [Domain] | [Domain/Member] |
| us-gaap:Parent Company [Member] | [Domain/Member] |
| abo:Prior Period Error [Line Items] | [Abstract] |
| abc:Stockholders' Equity Attributable to Parent [Adjustment] | [Abstract] |
| us-gaap:Stockholders' Equity Attributable to Parent, Origionally Stated | [Concept] (xbrli:monetaryItemType) |
| abc:Stockholders' Equity Attributable to Parent, Adjustments [Roll Up] | [Abstract] |
| abo:Correction of Prior Period Error | [Concept] (xbrli:monetaryItemType) |
| abc:Change in Accounting Policy | [Concept] (xbrli:monetaryItemType) |
| abc:Stockholders' Equity Attributable to Parent, Adjustments, Total | [Concept] (xbrli:monetaryItemType) |
| us-gaap:Stockholders' Equity Attributable to Parent, Restated | [Concept] (xbrli:monetaryItemType) |

Note that this is modeled as [Member]s of an [Axis] and therefore can be put together easily with the Property, Plant and Equipment, Detail by Class [Table] which uses the same [Axis]

| abc:Property, Plant and Equipment, Policies [Table] abc:Report Date [Axis] abc:Report Dates, All [Domain] abc:As Reported February 12, 2011 [Member] dei:Legal Entity [Axis] dei:Entity [Domain] us-gaap:Property, Plant and Equipment by Type [Axis] us-gaap:Property, Plant and Equipment, All Types [Domain] us-gaap:Property, Plant and Equipment [Member] us-gaap:Machinery and Equipment [Member] us-gaap:Froperty, Plant and Equipment, All Types [Domain] us-gaap:Froperty, Plant and Equipment, All Types [Domain] us-gaap:Machinery and Equipment [Member] us-gaap:Froperty, Plant and Equipment, Policies [Line Items] abc:Property, Plant and Equipment, Policies [Line Items] abc:Property, Plant and Equipment, Basis of Valuation us-gaap:Property, Plant and Equipment, Depreciation Methods us-gaap:Property, Plant and Equipment, Depreciation Methods [Concept] (xbritistringItemType) us-gaap:Property, Plant and Equipment, Depreciation Methods [Concept] (xbritistringItemType) us-gaap:Property, Plant and Equipment, Estimated Useful Lives [Concept] (xbritistringItemType) us-gaap:Property, Plant and Equipment, Dispositions | Network: 207401 - Disclosure - Note B. Property, Plant and Equipment Policies (http://www.abc.com/role/Property | |
|--|---|----------------------------------|
| abc:Report Dates, All [Domain] abc:As Reported February 12, 2011 [Member] dei:Legal Entity [Axis] dei:Entity [Domain] us-gaap:Parent Company [Member] us-gaap:Parent Company [Member] us-gaap:Property, Plant and Equipment by Type [Axis] us-gaap:Property, Plant and Equipment, All Types [Domain] us-gaap:Land [Member] us-gaap:Machinery and Equipment [Member] us-gaap:Furniture and Fixtures [Member] abc:Property, Plant and Equipment, Policies [Line Items] abc:Property, Plant and Equipment, Basis of Valuation us-gaap:Property, Plant and Equipment, Basis of Valuation us-gaap:Property, Plant and Equipment, Depreciation Methods us-gaap:Property, Plant and Equipment, Depreciation Methods us-gaap:Property, Plant and Equipment, Depreciation Methods [Concept] (xbrii:stringItemType) us-gaap:Property, Plant and Equipment, Estimated Useful Lives [Concept] (xbrii:stringItemType) | abc:Property, Plant and Equipment, Policies [Table] | [Table] |
| abc:As Reported February 12, 2011 [Member] dei:Legal Entity [Axis] dei:Entity [Domain] us-gaap:Parent Company [Member] us-gaap:Property, Plant and Equipment by Type [Axis] us-gaap:Property, Plant and Equipment, All Types [Domain] us-gaap:Property, Plant and Equipment [Member] us-gaap:Machinery and Equipment [Member] us-gaap:Furniture and Fixtures [Member] us-gaap:Furniture and Fixtures [Member] abc:Property, Plant and Equipment, Policies [Line Items] abc:Property, Plant and Equipment, Basis of Valuation us-gaap:Property, Plant and Equipment, Depreciation Methods us-gaap:Property, Plant and Equipment, Depreciation Methods [Concept] (xbril:stringItemType) us-gaap:Property, Plant and Equipment, Estimated Useful Lives [Concept] (xbril:stringItemType) | abc:Report Date [Axis] | [Axis] |
| dei:Legal Entity [Axis] dei:Entity [Domain] us-gaap:Parent Company [Member] us-gaap:Property, Plant and Equipment by Type [Axis] us-gaap:Property, Plant and Equipment by Type [Domain] us-gaap:Land [Member] us-gaap:Land [Member] us-gaap:Machinery and Equipment [Member] us-gaap:Furniture and Fixtures [Member] us-gaap:Furniture and Fixtures [Member] abo:Property, Plant and Equipment, Policies [Line Items] abo:Property, Plant and Equipment, Policies [Hierarchy] us-gaap:Property, Plant and Equipment, Basis of Valuation us-gaap:Property, Plant and Equipment, Depreciation Methods us-gaap:Property, Plant and Equipment, Depreciation Methods [Concept] (xbril:stringItemType) us-gaap:Property, Plant and Equipment, Estimated Useful Lives [Concept] (xbril:stringItemType) | abc:Report Dates, All [Domain] | [Domain/Member] |
| dei:Entity [Domain] [Domain/Member] us-gaap:Parent Company [Member] [Domain/Member] us-gaap:Property, Plant and Equipment by Type [Axis] [Axis] us-gaap:Property, Plant and Equipment, All Types [Domain] [Domain/Member] us-gaap:Land [Member] [Domain/Member] us-gaap:Machinery and Equipment [Member] [Domain/Member] us-gaap:Furniture and Fixtures [Member] [Domain/Member] abc:Property, Plant and Equipment, Policies [Line Items] [Abstract] abc:Property, Plant and Equipment, Policies [Hierarchy] [Abstract] us-gaap:Property, Plant and Equipment, Basis of Valuation [Concept] (xbrli:stringItemType) us-gaap:Property, Plant and Equipment, Depreciation Methods [Concept] (xbrli:stringItemType) us-gaap:Property, Plant and Equipment, Estimated Useful Lives [Concept] (xbrli:stringItemType) | abo:As Reported February 12, 2011 [Member] | [Domain/Member] |
| us-gaap:Parent Company [Member] [Domain/Member] us-gaap:Property, Plant and Equipment by Type [Axis] [Axis] us-gaap:Property, Plant and Equipment, All Types [Domain] [Domain/Member] us-gaap:Land [Member] [Domain/Member] us-gaap:Machinery and Equipment [Member] [Domain/Member] us-gaap:Furniture and Fixtures [Member] [Domain/Member] abc:Property, Plant and Equipment, Policies [Line Items] [Abstract] abc:Property, Plant and Equipment, Policies [Hierarchy] [Abstract] us-gaap:Property, Plant and Equipment, Basis of Valuation [Concept] (xbril:stringItemType) us-gaap:Property, Plant and Equipment, Depreciation Methods [Concept] (xbril:stringItemType) us-gaap:Property, Plant and Equipment, Estimated Useful Lives [Concept] (xbril:stringItemType) | dei:Legal Entity [Axis] | [Axis] |
| us-gaap:Property, Plant and Equipment by Type [Axis] [Axis] us-gaap:Property, Plant and Equipment, All Types [Domain] [Domain/Member] us-gaap:Land [Member] [Domain/Member] us-gaap:Machinery and Equipment [Member] [Domain/Member] us-gaap:Furniture and Fixtures [Member] [Domain/Member] abc:Property, Plant and Equipment, Policies [Line Items] [Abstract] abc:Property, Plant and Equipment, Policies [Hierarchy] [Abstract] us-gaap:Property, Plant and Equipment, Basis of Valuation [Concept] (xbril:stringItemType) us-gaap:Property, Plant and Equipment, Depreciation Methods [Concept] (xbril:stringItemType) us-gaap:Property, Plant and Equipment, Estimated Useful Lives [Concept] (xbril:stringItemType) | dei:Entity [Domain] | [Domain/Member] |
| us-gaap:Property, Plant and Equipment, All Types [Domain] [Domain/Member] us-gaap:Land [Member] [Domain/Member] us-gaap:Machinery and Equipment [Member] [Domain/Member] us-gaap:Furniture and Fixtures [Member] [Domain/Member] abc:Property, Plant and Equipment, Policies [Line Items] [Abstract] abc:Property, Plant and Equipment, Policies [Hierarchy] [Abstract] us-gaap:Property, Plant and Equipment, Basis of Valuation [Concept] (xbril:stringItemType) us-gaap:Property, Plant and Equipment, Depreciation Methods [Concept] (xbril:stringItemType) us-gaap:Property, Plant and Equipment, Estimated Useful Lives [Concept] (xbril:stringItemType) | us-gaap:Parent Company [Member] | [Domain/Member] |
| us-gaap: Land [Member] [Domain/Member] us-gaap: Machinery and Equipment [Member] [Domain/Member] us-gaap: Furniture and Fixtures [Member] [Domain/Member] abc: Property, Plant and Equipment, Policies [Line Items] [Abstract] abc: Property, Plant and Equipment, Policies [Hierarchy] [Abstract] us-gaap: Property, Plant and Equipment, Basis of Valuation [Concept] (xbril: stringItemType) us-gaap: Property, Plant and Equipment, Depreciation Methods [Concept] (xbril: stringItemType) us-gaap: Property, Plant and Equipment, Estimated Useful Lives [Concept] (xbril: stringItemType) | us-gaap:Property, Plant and Equipment by Type [Axis] | [Axis] |
| us-gaap:Machinery and Equipment [Member] [Domain/Member] us-gaap:Furniture and Fixtures [Member] [Domain/Member] abc:Property, Plant and Equipment, Policies [Line Items] [Abstract] abc:Property, Plant and Equipment, Policies [Hierarchy] [Abstract] us-gaap:Property, Plant and Equipment, Basis of Valuation [Concept] (xbrii:stringItemType) us-gaap:Property, Plant and Equipment, Depreciation Methods [Concept] (xbrii:stringItemType) us-gaap:Property, Plant and Equipment, Estimated Useful Lives [Concept] (xbrii:stringItemType) | us-gaap:Property, Plant and Equipment, All Types [Domain] | [Domain/Member] |
| us-gaap:Furniture and Fixtures [Member] [Domain/Member] abc:Property, Plant and Equipment, Policies [Line Items] [Abstract] abc:Property, Plant and Equipment, Policies [Hierarchy] [Abstract] us-gaap:Property, Plant and Equipment, Basis of Valuation [Concept] (xbrli:stringItemType) us-gaap:Property, Plant and Equipment, Depreciation Methods us-gaap:Property, Plant and Equipment, Estimated Useful Lives [Concept] (xbrli:stringItemType) | us-gaap:Land [Member] | [Domain/Member] |
| abc:Property, Plant and Equipment, Policies [Line Items] abc:Property, Plant and Equipment, Policies [Hierarchy] us-gaap:Property, Plant and Equipment, Basis of Valuation us-gaap:Property, Plant and Equipment, Depreciation Methods us-gaap:Property, Plant and Equipment, Depreciation Methods us-gaap:Property, Plant and Equipment, Estimated Useful Lives [Concept] (xbrii:stringItemType) | us-gaap:Machinery and Equipment [Member] | [Domain/Member] |
| abc:Property, Plant and Equipment, Policies [Hierarchy] us-gaap:Property, Plant and Equipment, Basis of Valuation us-gaap:Property, Plant and Equipment, Depreciation Methods us-gaap:Property, Plant and Equipment, Depreciation Methods [Concept] (xbrli:string temType) us-gaap:Property, Plant and Equipment, Estimated Useful Lives [Concept] (xbrli:string temType) | us-gaap:Furniture and Fixtures [Member] | [Domain/Member] |
| us-gaap:Property, Plant and Equipment, Basis of Valuation [Concept] (xbrli:stringItemType) us-gaap:Property, Plant and Equipment, Depreciation Methods [Concept] (xbrli:stringItemType) us-gaap:Property, Plant and Equipment, Estimated Useful Lives [Concept] (xbrli:stringItemType) | abc:Property, Plant and Equipment, Policies [Line Items] | [Abstract] |
| us-gaap:Property, Plant and Equipment, Depreciation Methods [Concept] (xbrli:stringItemType) us-gaap:Property, Plant and Equipment, Estimated Useful Lives [Concept] (xbrli:stringItemType) | abc:Property, Plant and Equipment, Policies [Hierarchy] | [Abstract] |
| us-gaap:Property, Plant and Equipment, Estimated Useful Lives [Concept] (xbrli:stringItemType) | us-gaap:Property, Plant and Equipment, Basis of Valuation | [Concept] (xbrli:stringItemType) |
| | us-gaap:Property, Plant and Equipment, Depreciation Methods | [Concept] (xbrli:stringItemType) |
| us-gaap:Property, Plant and Equipment, Dispositions [Concept] (xbrli:string temType) | us-gaap:Property, Plant and Equipment, Estimated Useful Lives | [Concept] (xbrli:stringItemType) |
| | us-gaap:Property, Plant and Equipment, Dispositions | [Concept] (xbrli:stringItemType) |

Modeled Property, Plant and Equipment components as [Member]s or an [Axis] (contrast to inventory components which are modeled as concepts). Note that the Property, Plant and Equipment Policies [Table] uses the same [Axis], so the pieces can be easily put together.

| Network: 305000 - Disclosure - Note D. Property, Plant and Equipment Detail (http://www.abc.com/role/Property | |
|---|------------------------------------|
| abc:Property, Plant and Equipment, Detail by Class [Table] | [Table] |
| abo:Report Date [Axis] | [Axis] |
| abo:Report Dates, All [Domain] | [Domain/Member] |
| abc:As Reported February 12, 2011 [Member] | [Domain/Member] |
| dei:Legal Entity [Axis] | [Axis] |
| dei:Entity [Domain] | [Domain/Member] |
| us-gaap:Parent Company [Member] | [Domain/Member] |
| us-gaap:Property, Plant and Equipment by Type [Axis] | [Axis] |
| us-gaap:Property, Plant and Equipment, All Types [Domain] | [Domain/Member] |
| us-gaap:Land [Member] | [Domain/Member] |
| us-gaap:Machinery and Equipment [Member] | [Domain/Member] |
| us-gaap:Furniture and Fixtures [Member] | [Domain/Member] |
| us-gaap:Property, Plant and Equipment [Line Items] | [Abstract] |
| abc:Property, Plant and Equipment [Hierarchy] | [Abstract] |
| us-gaap:Property, Plant and Equipment, Net | [Concept] (xbrli:monetaryItemType) |

Modeled inventory components as concepts. Note that it would be much more challenging to associate these concepts with other concepts related to inventory, as there is no [Axis] to do so.

| Network: 301000 - Disclosure - Note C. Inventory, By Compo | nent (http://www.abc.com/role/InventoryByComponen |
|--|---|
| abc:Inventory, by Component [Table] | [Table] |
| abc:Report Date [Axis] | [Axis] |
| abc:Report Dates, All [Domain] | [Domain/Member] |
| abc:As Reported February 12, 2011 [Member] | [Domain/Member] |
| dei:Legal Entity [Axis] | [Axis] |
| dei:Entity [Domain] | [Domain/Member] |
| us-gaap:Parent Company [Member] | [Domain/Member] |
| abc:Inventory, by Component [Line Items] | [Abstract] |
| abc:Inventory, by Component [Roll Up] | [Abstract] |
| us-gaap:Inventory, Finished Goods | [Concept] (xbrli:monetaryItemType) |
| us-gaap:Inventory, Work in Process | [Concept] (xbrli:monetaryItemType) |
| us-gaap:Inventory, Raw Materials | [Concept] (xbrli:monetaryItemType) |
| us-gaap:Other Inventory, Supplies | [Concept] (xbrli:monetaryItemType) |
| us-gaap:Inventory, Net, Total | [Concept] (xbrli:monetaryItemType) |